PROJECT STATUS REPORT FOR MARCH 2022

#	Area	Project	Status
1.	Infrastructure	Cloud Migration	In Progress and on schedule following contract execution for critical software and implementing a phased approach to migrating the System to the cloud. See Cloud Migration (C2C) Operational Work Plan.
2.		Cloud Application Performance Management	Not started and schedule is delayed due to project management staffing shortages. Originally forecasted to start in Jan. 2022; the updated start date is Jul. 2022.
3.	Software - Architecture Modernization	SDLC DevOps	In progress. Delays due to labor market staffing shortages for IT services continue to impact target completion date. Onboarded one technical writer; procurement of an additional technical writer as well as a DevOps Engineer ongoing to mitigate this risk. See SDLC DevOps Operational Work Plan.
4.		.NET & ORM Upgrade	In progress and on schedule. See .NET & ORM Upgrade Operational Work Plan.
5.		Rules Engine	In progress. Schedule revisions completed to align with System and Software Integration procurement.
6.		SOA and API Layer	In progress. Schedule revisions completed to align with System and Software Integration procurement.
7.		RA Help Center	Project has been closed out.
8.	Software -	Strategic Planning Office (SPO)	In progress and on schedule.
9.	Procurement	Oversight (IV&V)	In progress and on schedule.
10.		System and Software Integration (SSI)	In progress and schedule is delayed due to ongoing contract negotiations. Anticipate start date Apr. 2022.
11.	Software – Incremental CX/UX Mobile	BPO & Initial Claims	In progress and on schedule. Vendor selected and project kick-off conducted in Feb. 2022. See Business Process Optimization Operational Work Plan.
12.	Responsive Software Transformation,	BPO & Core Claims / Claim Status	In Progress and on schedule. Vendor selected and project kick-off conducted in Feb. 2022. See Business Process Optimization Operational Work Plan.
13.	including Business Process Optimization	BPO & Continued Claims	In Progress and on schedule. Vendor selected and project kick-off conducted in Feb. 2022. See Business Process Optimization Operational Work Plan.
14.		BPO & Employers and other TPAs	In Progress and on schedule. Vendor selected and project kick-off conducted in Feb. 2022. See Business Process Optimization Operational Work Plan.
15.	Data and	Data Warehouse	Project has been closed out.
16.	Analytics	Reporting	In Progress and on schedule. 20 federal reports generated and submitted to/accepted by USDOL since project launch. Eight (8) reports have been developed and are being tested/validated. See Reporting Operational Work Plan.
17.		Archival and Purge	Not started and on schedule. Forecasted start Jul. 2022
18.		Master Data Management and Interoperability	In Progress and on schedule. Schedule revisions completed to align with System and Software Integration procurement.

REEMPLOYMENT ASSISTANCE CLAIMS AND BENEFITS	PROJECT STATUS REPORT FOR	FISCAL YEAR 2021-22
INFORMATION SYSTEM MODERNIZATION	March 2022	DEPARTMENT OF ECONOMIC OPPORTUNITY

#	Area	Project	Status
19.	Security	Security Architecture Review	In Progress. Delayed due to labor market staffing
			shortages with slight impact to Systems and Software
			Integrator and overall roadmap schedule. Transitioned
			from staff augmentation to outsourced project and is
			delayed due to ongoing contract negotiation. See
			Security Architecture Review Operational Work Plan.
20.		Identity Management and User	In Progress and on schedule. Split into three phases:
		Authentication	1) Claimants – deployed 8/27/2021-9/2/2021
			2) Employers and TPAs
			3) Staff
			See Identity and Access Management Operational Work
			Plan.
21.		Security Architecture Audit	Not started and on schedule. Forecasted start Jan. 2023.

Are there any scope changes?

There are no scope changes this reporting period.

Is the project currently within budget?

The project is currently under budget.

Do you expect the project to remain within budget? Yes

If the project is not on schedule, briefly explain why and what the agency is doing to bring the project back on schedule.

 A national staffing challenge for specialized professionals has resulted in extended vacancies and high turnover in key positions, especially for the following positions: developer analyst, business analyst, quality assurance analyst, application architect, DevOps engineer, enterprise architect, database administrator, STRIIM developer – ADA, and project managers. This staffing challenge has delayed activities in the SDLC DevOps project, Security Architecture Review project, Reporting project, and Cloud Migration project.

The Department has taken the following actions to mitigate this issue.

- The Department continues to offer flexibilities for remote work and competitive pay, as needed. This reporting period, the Department began offering full-time remote work for critical IT positions to help promote hiring and retention.
- The Department continues to include required staffing in its procurements. The Strategic Planning Office has provided and continues to provide project management resources to address a critical need for program and project management services, which has alleviated some workload on specialized staff and provided for greater focus and project tracking for several key projects.
- The Department has transitioned its approach from procuring exclusively for staff augmentation resources to procuring for services and staffing. The Security Architecture Review project was initially forecast to be complete by December 2021; however, as a result of the current labor market, the Department was unable to staff and initiate the project. The Department issued a procurement for both services and staffing in December 2021 to help mitigate this issue. Contract negotiations are ongoing.

- 2. Procurement-related activities that were not accounted for in the initial forecasted timeline for the Reemployment Assistance Modernization Program are impacting project schedules for the Security Architecture Review project and the System and Software Integration project, which also includes the Rules Engine, SOA and API Layer, and Master Data Management and Interoperability projects. The timeline to develop detailed requirements for procurements that were either not originally accounted for in the ISF Roadmap or underwent a scope change was not accounted for when the ISF Report was developed. Additionally, lengthier than anticipated contract negotiation periods to incorporate provisions requested by contractors were not contemplated when the initial ISF Roadmap was developed.
- 3. Compliance with federal regulations, especially when there is little guidance for implementation, has impacted project progress in certain scenarios. Guidance regarding federal tax information and the types of employees that can access systems that store it, for example, has challenged the Department and further complicated its staffing constraints.

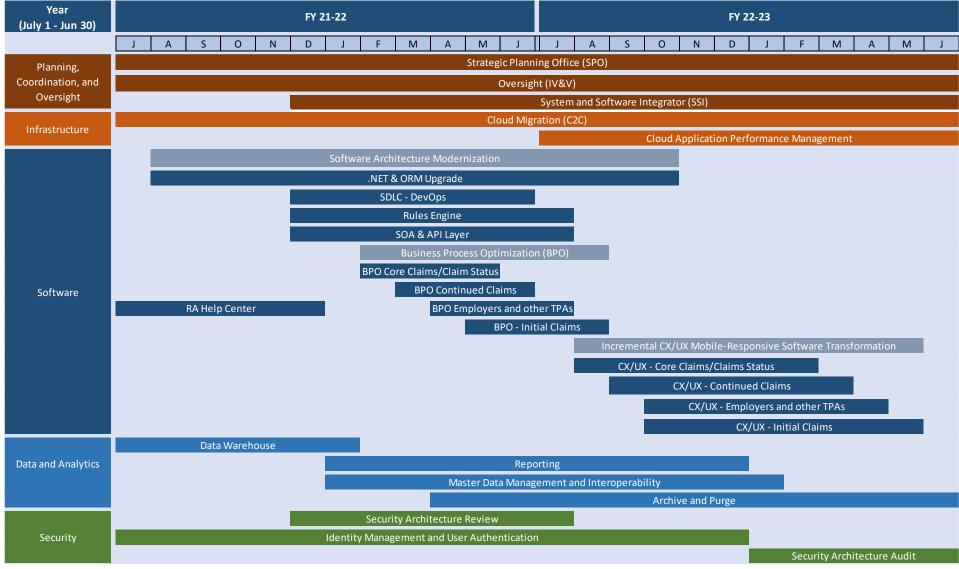
To help mitigate this issue, the Department continues to actively engage other states and participate in facilitated discussions with the National Association of State Workforce Agencies to share ideas, best practices, and suggestions for how the federal government can support states that are seeking additional clarity.

- 4. The dependency of the Cloud Application Performance Management project on the Cloud Migration project has resulted in a revised start date to July 2022 from January 2022. This ensures all System applications are migrated to the cloud before performance management activities commence. See re-baselined Program Roadmap below.
- 5. The .NET and ORM Upgrade project end date will be extended from May to October 2022 accommodate the volume of necessary code base changes that are required to complete the ORM portion of the project. A target schedule has been developed that allows the Department to balance both System and staffing capacity to execute the ORM upgrade. The .NET portion of the project is anticipated to be complete in May 2022, as scheduled. See re-baselined Program Roadmap below.
- 6. The Archive and Purge project will be moved up in schedule, from July to April 2022. The initial ISF Roadmap did not contemplate the amount of time this project's initiation and planning activities would require. To minimize Program impacts, the Department will leverage available staffing and begin project initiation, planning, and required research and analysis earlier than originally forecasted. See re-baselined Program Roadmap below.

While the overall roadmap schedule's forecasted end date has not yet been affected, the Department anticipates continued delays in these key areas will impact the target completion date for these projects and could impact the overall Program timeline.

REEMPLOYMENT ASSISTANCE CLAIMS AND BENEFITS	PROJECT STATUS REPORT FOR	FISCAL YEAR 2021-22
INFORMATION SYSTEM MODERNIZATION	March 2022	DEPARTMENT OF ECONOMIC OPPORTUNITY

PROGRAM ROADMAP



REEMPLOYMENT ASSISTANCE CLAIMS AND BENEFITS	PROJECT STATUS REPORT FOR	FISCAL YEAR 2021-22
INFORMATION SYSTEM MODERNIZATION	March 2022	DEPARTMENT OF ECONOMIC OPPORTUNITY

Project Milestones and Deliverables Accepted or In Progress this Reporting Period

- [Infrastructure] Cloud Migration: The Department accepted a diagram of the current database flow.
- [Software] Strategic Planning Office: The Department accepted the Center of Excellence.
- Procurement status shown on page 6

Major Project Tasks and Activities Accepted or In Progress this Reporting Period

- [Infrastructure] Cloud Migration: The Department reengaged its Digital Appeals Recording Solution (DARS) vendor to develop an approach and timeline to migrate this technology into a cloud-hosted environment.
- [Infrastructure] Cloud Migration: The Department accepted a deliverable from its database migration vendor, which provided a diagram of the current database flow. This diagram maps out the flow of information for the Reemployment Assistance Claims and Benefits Information System to show data inputs, outputs, storage points, and the routes between each destination. Additionally, this diagram is a key information source that supports the Department's analysis and design of the modernized System.
- [Infrastructure] Cloud Migration: Azure Government Cloud staff training was conducted this reporting period. This training helps prepare staff for systems, database, and Cloud administration and provides instruction regarding Microsoft fundamentals.
- [Software] Reporting: Four additional reports have been fully validated and are now being submitted to the U.S. Department of Labor directly from the Data Warehouse, including the Employment and Training Administration (ETA) 227 Pandemic Emergency Unemployment Compensation, ETA 9050 First Payment Time Lapse Regular, Partial, and Workshare. Eight (8) additional reports have been developed and are being tested and validated. The ETA 227 Regular Unemployment Compensation, ETA 227 Mixed Earners Unemployment Compensation, and ETA 227 Federal Pandemic Unemployment Compensation reports are still being validated to ensure compliance with the Unemployment Insurance Program Letter 20-21, Change 1, provided by the U.S. Department of Labor.
- [Software] .NET and ORM Upgrade: The Reemployment Claims and Benefits Information System application's .NET framework is being upgraded from version 4.0 to version 4.8. Local testing is complete; additional testing is ongoing and is forecasted to be complete in June 2022.
- [Software] .NET and ORM Upgrade: The Reemployment Claims and Benefits Information System's Fraud Initiative Rules and Rating Engine (FIRRE) application is being upgraded from version 4.5 to version 4.8. System testing was complete in March 2022. During this period, the Department implemented code changes as part of its regularly scheduled System enhancement schedule. To ensure the performance of the System is functioning as intended with the .NET upgrade, the Department is conducting additional testing.
- [Software] .NET and ORM Upgrade: The Reemployment Claims and Benefits Information System application's Object Relational Mapping (ORM) software is being updated from version 3.5 to version 5.8. In this reporting period, the LLBLGEN layer, which connects the database and the System, is currently being upgraded. Development of the LLBLGEN layer is ongoing and is forecast to be complete in October 2022. The Department anticipates having a more accurate forecast for completion next month, following the completion of development activities.
- [Software] Rules Engine: To support the procurement writing efforts that will be provided by the System and Software Integration vendor, the Department developed a project schedule for all Rules Engine project activities. The ISF Final Report published in Feb. 2020 recommends the Department perform an analysis of the existing business rules and identify which business rules will be decommissioned in the existing System and implemented in a rules engine during the two-year modernization effort. During this reporting period, the Department continued evaluating the existing business rules and analyzing which business rules will be considered in-scope for the two-year modernization effort that will provide direct support to the Incremental CX/UX Mobile

Responsive Software Transformation project. Remaining rules will be integrated into the Rules Engine as part of a continuous modernization effort.

- [Software] SDLC DevOps: The Department continued documenting procedures required to migrate existing technical processes documentation from the existing technical processes documentation tool to a new tool that will help streamline development operations processes. This reporting period, the Department also developed use cases and identified and documented technical requirements for integration with ServiceNow, a tool that will assist the Department with managing its digital workflow.
- [Software] Business Process Optimization: The Department began holding bi-weekly workshops on March 3 to support the development of business and technical requirements that will be used to procure for the Incremental CX/UX Mobile Responsive Software Transformation project.
- [Software] Identity and Access Management: In preparation for initiating the final two phases of the project, the Department began actively working toward defining user roles, permissions, and workflows, and aligning this effort with enterprise-wide identity and access management efforts.
- [Software] System and Software Integration: Contract execution is delayed due to ongoing contract negotiations.
- [Security] Security Architecture Review: Contract execution is delayed due to ongoing contract negotiations.

Procurement Status

COMPLETE

Independent Verification & Validation Request for Quote System and Software Integrator Request for Information Strategic Planning Office Request for Quote Business Process Optimization Request for Quote

IN PROGRESS

System and Software Integrator (SSI) Procurement Request for Quote	Anticipated Date
Post RFQ	December 2021
Vendor deadline to submit questions	January 2022
Department provides answers to vendor questions	January 2022
RFQ Responses due to DEO; Department evaluates responses	January 2022
Anticipated Award date	March 2022
Security Architecture Review Procurement Request for Quote	Anticipated Date
Post RFQ	December 2021
Vendor deadline to submit questions	December 2021
Department provides answers to vendor questions	December 2021
RFQ Responses due to DEO; Department evaluates responses	January 2022
Anticipated Award date	March 2022



OPERATIONAL WORK PLAN FOR CONNECT TO CLOUD (C2C)

FLORIDA DEPARTMENT OF ECONOMIC OPPORTUNITY DIVISION OF INFORMATION TECHNOLOGY AND DIVISION OF WORKFORCE SERVICES

FISCAL YEAR 2021-2022 QUARTER 3 PREPARED ON 3/25/2022

TABLE OF CONTENTS

SE(CTION 1 — OVERALL PROJECT PLAN	
I.	PROJECT CHARTER	
A.		
B.		
C.		
D.		
E.	MAJOR DELIVERABLES	
F.	MAJOR MILESTONES	
G.		
H.	SIGNIFICANT PROJECT ASSUMPTIONS AND CONSTRAINTS	6
II.	WORK BREAKDOWN STRUCTURE	7
III.	PROJECT ORGANIZATION AND METHODOLOGY	
A.	PROJECT ORGANIZATIONAL CHART	
B.	PROJECT ROLES AND RESPONSIBILITIES	
C.		
IV.	BUSINESS PROCESS ORGANIZATIONAL CHANGE MANAGEMENT PLAN	
V.	PROJECT RISK MANAGEMENT PLAN	
VI.	CAPACITY PLAN	

SECTION 1 — OVERALL PROJECT PLAN

I. Project Charter

The Reemployment Assistance Claims and Benefits Information System (System) and supporting middleware software is currently deployed on physical, on-premises servers managed exclusively in-house. Most of the physical infrastructure is from the original go-live in 2013, is at the end of its life cycle, and is due for replacement by 2020. As the Department of Economic Opportunity (DEO) continues to assess and develop an understanding for choosing, managing, governing, and securing cloud services and tools; the realization is that cloud computing is the foundation that enables Workforces Services to transform, differentiate, and continuously improve.

A cloud first strategy plays a central role in next-generation business initiatives. These initiatives include digital business transformation, automation, and Artificial Intelligence (AI). Cloud computing offers enhanced disaster recovery and high availability, optimized operations and maintenance costs, and built-in scalability.

As part of the modernization initiatives, DEO is undertaking a project to complete the planning for remaining migration, readiness activities, and migration of Reemployment Assistance infrastructure from the State Data Center and Winter Haven Disaster Recovery sites, as well as moving the System to a Cloud Service Provider using an IaaS hosting model. Included within the migration project is an improved document storage solution and the transition to a cloud-based IVR solution. Once the migration is completed, focus on assessment of additional, long term, cloud costs, performance, and maintainability considerations such as utilization of pay-as-you-go models, and potential utilization of Platform as a Service (PaaS) as the long-term development and delivery model.

A. Scope Statement

Complete planning for remaining migration, readiness activities, and migrate Reemployment Assistance infrastructure from the State Data Center and Winter Haven Disaster Recovery (DR) sites, as well as moving the System to a Cloud Service Provider using an IaaS hosting model; implement an improved document and generation management solution; transition to a cloud-based IVR solution.

B. Project Objectives and Business Benefits

Project Objective	Business Benefit
Complete migration plan and all application and database layer remediation and readiness modifications	• Mitigate technical risks and unknowns associated with migration
Migrate all System infrastructure to the Cloud using an IaaS hosting model	 Cloud deployment and delivery models offer on demand resource acquisition and auto-scaling. Cloud deployment and delivery models reduce or eliminate Cap-Ex and offer pay- as-you-go Op-Ex resource costs Cloud deployment and delivery models provide cost and operational efficiencies
Determine and implement improvements to document storage and workflow in IaaS (<i>FileNET</i> , <i>content management which</i> <i>includes in BRAVA functionality and</i> <i>document management system</i>)	• Cloud deployment and delivery models provide cost and operational efficiencies
Determine and implement improved document management solution and select and implement IVR solutions in IaaS	• Cloud deployment and delivery models provide cost and operational efficiencies

C. Critical Success Factors

- Migration of all System infrastructure to an IaaS hosting model
- Implementation of improved document storage and workflow solutions
- Implementation of improved document management solution
- Upgrade IVR solution in IaaS
- DR cloud migration solution and DR Plan
- Contingency Plan for non-cloud ready applications

D. Key Dates

Key Date	Importance and Relevance to the Project
November 10, 2021	Cloud Migration – Connect to Cloud Kick-Off
November 15, 2021	2021 Special Session begins – potential for legislative impacts
November 19, 2021	2021 Special Session ends – potential for legislative impacts
November 18, 2021	IVR – Kick-Off
November 30, 2021	ULA Vendor under contract / PO issued
December 2, 2021	FileNet RFQ submitted for Bid (package pulled)
December 17, 2021	FileNet Proposals Due (package pulled)
December 26, 2021	Data Intensity Contract Executed

DEPARTMENT OF ECONOMIC OPPORTUNITY

Key Date	Importance and Relevance to the Project	
December 27, 2021	Fairfax Proposal Received (package pulled)	
January 2, 2022	Oracle Upgrade from 12 to 19C Complete	
January 11, 2022	2022 Session begins – potential for legislative impacts	
January 27, 2022	FileNet Change in Approach	
February 1, 2022	Data Intensity / Database Migration Kick-Off	
March 11, 2022	2022 Session ends – potential for legislative impacts	
May 9, 2022	.NET Upgrade	
May 9, 2022	Database Migration	
October 1, 2022	Object Relational Model	
June 30, 2022	GTS / IVR Go Live	
June 30, 2022	Phase I - FileNet Lift and Shift	
September 30, 2022	Full System Testing	
October 28, 2022 Interfaces		
December 31, 2022	DARS	
December 31,2022	Phase II - FileNet	

E. Major Deliverables

Major Deliverable	Deliverable Description
Upgrade Network	Implement Palo Alto Firewalls
Oracle Upgrade	Oracle upgrade from 12 to 19C
IBM FileNET Upgrade	Upgrade to latest version 5.5.7
Remediate IBM FileNet	Move workflow and document management
Kennediate IDIVI FileNet	functionality to native cloud-based application
Object Relational Model	Upgrade to latest version and migrate to Azure
Object Relational Model	environment
Databasa Migration	Migrate Oracle and SQL Databases to Azure
Database Migration	environment
	Complete necessary refactoring and upgrade .NET
Application	framework from 4.0 to 4.6 and migrate to Azure
	environment
Active Directory	Complete deployment of AD in IaaS
Contact Center / IVR	Replace IVR system with cloud-based market leader
Defect Tracking and Load Runner	Upgrade/migrate HP ALM to Azure environment and
Delect Hacking and Load Runner	implement Load Runner Cloud SaaS solution
	Upgrade OpenText Blazon version and migrate to
Correspondence	Azure environment; explore native cloud-based
	solutions to integrate Brava Viewer
Interfaces	Migrate SFTP server to Azure environment
Batch Management	Complete upgrade and migration of the UC4 servers
	to Azure environment
Testing Data Management	Select and implement COTS product

DEPARTMENT OF ECONOMIC OPPORTUNITY

F. Major Milestones

	Major Milestone	Milestone Description
1	Execution of Vendor Contracts	Execution of multiple vendor contracts vital
1.	Execution of vendor Contracts	for the success of the project
2.	Network Upgrade	Implement Palo Alto Firewalls
3.	Oracle Upgrade	Upgrade to the latest version 19C
4.	IBM FileNET Upgrade	Upgrade to latest version 5.5.7
5.	Contact Center / IVR	Upgrade IVR to a cloud-based system
6.	Database Migration	Migrate 66 application servers VM's

G. Key Stakeholders

Key Stakeholder	Project Interest	
Dane Eagle	Secretary, Department of Economic Opportunity	
Adrienne Johnston	Deputy Secretary, Workforce Services, DEO	
Ed Wynn	Chief Information Officer, DEO	
Allyce Moriak	Chief Financial Officer, DEO	
Citizens of Florida	Potential System users	

H. Significant Project Assumptions and Constraints

Project Assumptions

- All identified funding is available.
- The identified system requirements are correct and complete.
- The assigned IT resources possess relevant knowledge and skills to complete the identified tasks.
- Members of the project team will have access to the necessary tools, hardware, and materials necessary to complete the identified tasks.
- All relevant stakeholders will attend required status meetings. However, there may be instances where some stakeholders are unavailable to attend.
- The project sponsor will be responsive and prepared to make decisions regarding the project cost, scope, and schedule.
- Key contracts are sequenced in relation to the project schedule.

Project Constraints

- SMEs are over allocated to this, other Reemployment Assistance projects, and regular business activities.
- DEO continues to be challenged with securing staff augmentation resources.

• Non-cloud ready applications support components of the System and must be migrated to the cloud as a complete unit.

II. Work Breakdown Structure

WBS	Task Name	Start	Finish	% Complete
1	Cloud Migration - CONNECT to Cloud	Thu 7/1/21	Tue 4/4/23	34%
1.1	Project Kick-Off	Wed 11/10/21	Wed 11/10/21	100%
1.2	Risk and Complexity Assessment	Mon 10/4/21	Mon 1/10/22	100%
1.3	Project Management Documentation	Mon 10/4/21	Mon 5/16/22	99%
1.4	Procurement	Mon 10/4/21	Thu 6/30/22	62%
1.5	Azure Training	Wed 9/29/21	Tue 2/22/22	86%
1.6	Oracle 19C Upgrade	Wed 12/1/21	Mon 1/24/22	100%
1.7	.Net Framework Upgrade to 4.8	Thu 10/28/21	Fri 3/18/22	25%
1.8	Team Meetings	Wed 11/10/21	Mon 8/29/22	24%
1.9	GOV Cloud Services	Mon 10/4/21	Thu 6/30/22	43%
1.9.1	Software Licenses	Mon 11/15/21	Fri 12/3/21	100%
1.9.2	Setup Network layout	Mon 11/15/21	Fri 12/3/21	100%
1.9.3	TOP Server Upgrade	Thu 10/7/21	Thu 3/31/22	15%
1.9.3.1	AD Server Production	Thu 10/7/21	Mon 10/18/21	83%
1.9.3.1.1	Setup new AD server 2019	Thu 10/7/21	Sat 10/9/21	83%
1.9.3.2	Crystal Report Server - DEV/TEST	Mon 1/10/22	Fri 3/11/22	50%
1.9.3.2.1	Upgrade OS 2019	Mon 1/10/22	Fri 3/4/22	50%
1.9.3.3	SQLSERVER - UATEST	Mon 2/14/22	Fri 3/4/22	10%
1.9.3.3.1	Setup new SQL server 2019	Mon 2/21/22	Fri 3/4/22	10%
1.9.3.4	SQL Server - Hotfix	Mon 2/28/22	Fri 3/11/22	0%
1.9.3.4.1	VISUAL STUDIO/SSIS PACKAGE	Mon 2/28/22	Mon 3/14/22	0%
1.9.3.4.2	SQL Server Production	Mon 3/7/22	Wed 3/23/22	0%
1.9.3.4.3	SAP Crystal Report Server - Production	Mon 2/28/22	Mon 2/28/22	0%
1.9.3.4.4	App Server Production	Mon 2/28/22	Mon 2/28/22	0%
1.9.3.4.5	SFTP Server - Production	Mon 2/28/22	Mon 2/28/22	0%
1.10	DEVOPS Environment (DEV)	Fri 2/25/22	Fri 4/1/22	10%
1.10.1	Setup DEV Servers	Fri 3/11/22	Fri 3/11/22	100%
1.10.2	Setup Web servers (10)	Mon 3/14/22	Fri 3/18/22	0%
1.10.3	App servers (10)	Mon 3/21/22	Fri 3/25/22	0%
1.10.4	Setup Oracle Server (1)	Mon 2/28/22	Fri 3/18/22	0%
1.10.5	Setup SQL server (1)	Mon 2/28/22	Tue 3/1/22	0%
1.10.6	Milestone 1 - Make sure connectivity from Web server to App server to DB server and AD works	Tue 3/1/22	Tue 3/1/22	0%
1.10.7	Milestone 2 - Make sure application test works with Filenet	Tue 3/1/22	Fri 3/4/22	0%
1.10.7.1	Setup UC4 server (1)	Tue 3/1/22	Fri 3/4/22	0%
1.10.7.1.1	Create VM	Tue 3/1/22	Tue 3/1/22	0%
1.10.7.2	Setup CONNECT Batch Listeners (2)	Tue 3/1/22	Wed 3/2/22	0%
1.10.8	Milestone 3 - Make sure UC4 health check passes	Thu 3/3/22	Sat 3/5/22	0%
WBS	Task Name	Start	Finish	% Complete
1.10.8.1	Setup HP Exstream (This will be shared by DEV and Test environment) (1)	Thu 3/3/22	Tue 3/8/22	0%
1.10.9	Milestone 4 - Make sure HP Exstream health check passes and works with CONNECT	Mon 3/7/22	Tue 3/8/22	0%
1.10.10	Milestone 5 - Make sure QAS health check passes and works with CONNECT	Tue 3/8/22	Wed 3/9/22	0%

DEPARTMENT OF ECONOMIC OPPORTUNITY

1.10.11	Milestone 6 - Make sure CR Health Check Passes and Works with CONNECT	Wed 3/9/22	Mon 3/14/22	0%
1.10.12	Milestone 7 - Make sure CONNECT health check passes, Batch test pass	Tue 3/15/22	Thu 3/31/22	0%
1.11	PREPROD Environment (TEST)	Mon 4/4/22	Fri 4/29/22	0%
1.11.1	Setup Active Directory servers (2)	Mon 4/4/22	Mon 4/4/22	0%
1.11.2	Setup Web servers (8)	Mon 4/4/22	Tue 4/5/22	0%
1.11.3	App servers (8)	Mon 4/4/22	Wed 4/6/22	0%
1.11.4	Setup Oracle Server (??)	Mon 4/4/22	Mon 4/18/22	0%
1.11.5	Setup SQL server (1)	Mon 4/18/22	Tue 4/19/22	0%
1.11.6	Milestone 1 - Make sure connectivity from Web server to App server to DB server and AD works	Thu 4/14/22	Thu 4/14/22	0%
1.11.7	Milestone 2 - Make sure application test works with Filenet	Mon 4/18/22	Fri 4/22/22	0%
1.11.8	Milestone 3 - Make sure UC4 health check passes	Thu 4/21/22	Thu 4/21/22	0%
1.11.9		Fri 4/22/22	Fri 4/22/22	0%
1.11.10	Milestone 5 - Make sure QAS health check passes and works with CONNECT	Mon 4/25/22	Mon 4/25/22	0%
1.11.11	Milestone 6 - Make sure CR health check passes and works with CONNECT	Tue 4/26/22	Tue 4/26/22	0%
1.11.12	Milestone 7 - Make sure CONNECT health check passes, Batch test pass	Wed 4/27/22	Wed 4/27/22	0%
1.11.13	Milestone 8 - Cutover complete for Test environment	Wed 4/27/22	Wed 4/27/22	0%
1.11.14	Milestone 9 - FIRRE Test environment is ready	Fri 4/29/22	Fri 4/29/22	0%
1.12	Object Relational Model	Wed 12/22/21		18%
1.12.1	LLBLGen Upgrade Strategy and Analysis	Wed 12/22/21 Wed 12/22/21		30%
1.12.2	Deployment of VM and software installations for LLBLGen Upgrade		Fri 4/1/22	0%
1.12.2	Upgrade LLBLGen to 5.0			0%
		Mon 4/4/22	Fri 4/29/22	
1.12.4	Testing LLBLGEN generation against Oracle 19C DB	Mon 5/2/22	Mon 5/9/22	0%
1.13	IVR - Genesys Cloud			56%
1.13.1	INITIATE	Thu 10/28/21		100%
1.13.2	PLAN	Fri 10/29/21	Fri 12/17/21	100%
1.13.3	EXECUTE	Fri 12/10/21	Fri 7/22/22	45%
1.13.3.1	DESIGN AND REQUIREMENTS	Thu 12/16/21		91%
1.13.3.1.1	Plan Workshops		Mon 12/27/21	100%
1.13.3.1.2	Design Workshops	Wed 12/29/21		100%
1.13.3.1.3	Design Deliverables	Fri 1/21/22	Mon 2/28/22	74%
1.13.3.2	BUILD (and Unit Test) GENESYS CORE SOLUTIONS	Fri 12/10/21	Wed 5/11/22	52%
1.13.3.2.1	Build Genesys Cloud Infrastructure and Carrier (Voice) integration - Deliverable 20	Fri 12/10/21	Thu 3/3/22	62%
1.13.3.2.1.1	Genesys Cloud environment is available	Fri 12/10/21	Fri 12/10/21	100%
1.13.3.2.1.2	Setup access to GTS team	Mon 12/13/21	Wed 12/15/21	75%
1.13.3.2.1.3	Build Genesys Dev Org	Mon 1/3/22	Wed 2/9/22	75%
1.13.3.2.1.4	Build Genesys Prod Org	Fri 2/11/22	Tue 3/8/22	50%
1.13.3.2.1.5	Build Carrier(Voice) Integration	Thu 12/16/21	Wed 12/29/21	50%
1.13.3.2.2	Build Genesys Solutions	Mon 1/3/22	Fri 5/13/22	50%
1.13.3.2.2.1	Build Call Routing, Call back, and Reporting	Mon 1/3/22	Fri 5/13/22	50%
1.13.3.2.2.2	Build Digital Solutions (Email)	Fri 2/11/22	Thu 3/3/22	50%
1.13.3.2.2.3	Build Self Service IVR Application	Mon 1/3/22	Fri 5/13/22	50%
1.13.3.2.2.4	Build Proactive Notifications	Fri 2/25/22	Thu 3/17/22	50%
1.13.3.2.2.5	Build Quality Assurance	Tue 3/1/22	Mon 3/21/22	50%
1.13.3.2.2.6	Build Workforce Management	Fri 2/11/22	Thu 3/3/22	50%
1.13.3.3	TRAINING	Fri 2/11/22	Fri 6/10/22	0%
1.13.3.4	TEST (User Acceptance Test - UAT)	Tue 3/1/22	Mon 6/13/22	0%
				%
WBS	Task Name	Start	Finish	Complete
1.13.3.5	DEPLOY	Fri 4/1/22	Thu 7/14/22	0%
1.13.4	CLOSE	Tue 7/26/22	Tue 8/2/22	0%
1.14	IBM FileNet	Mon 2/21/22	Thu 6/30/22	3%
	ARTMENT OF ECONOMIC OPPORTUNITY	1	28 of 15	- / -

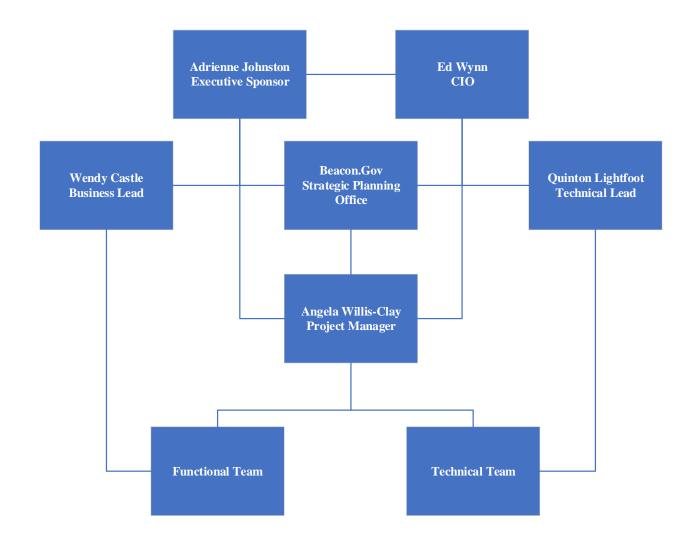
DEPARTMENT OF ECONOMIC OPPORTUNITY

Page 8 of 15

1.14.1	Phase I - Lift & Shift	Mon 2/21/22	Thu 6/30/22	7%
1.14.1.1	Clone CPE 5.2.1.7 and PE 5.1 in legacy mode for DEV	Mon 2/21/22	Mon 3/7/22	33%
1.14.1.2	Modify Connect .Net DEV Provider Class for workflows and content.	Mon 3/7/22	Fri 3/11/22	0%
1.14.1.2	Clone CPE 5.2.1.7 and PE 5.1 in legacy mode for TEST	Fri 3/11/22	Fri 3/25/22	0%
1.14.1.4	Modify Connect .Net TEST Provider Class for workflows and content.	Mon 3/28/22	Thu 3/31/22	0%
1.14.1.5	Clone CPE 5.2.1.7 and PE 5.1 in legacy mode for Production	Fri 4/1/22	Fri 4/15/22	0%
1.14.1.6	Modify Connect .Net Provider Class for workflows and content.	Fri 4/15/22	Thu 4/21/22	0%
1.14.1.7	Implementation of CYA application on the Production FileNet System in the cloud	Thu 4/21/22	Fri 4/22/22	0%
1.14.1.8	Cut over items for GO LIVE	Fri 4/22/22	Fri 4/22/22	0%
1.14.1.9	Content Migration	Mon 2/21/22	Tue 2/22/22	0%
1.14.2	Phase II - FileNet Upgrade	Thu 2/17/22	Fri 6/30/23	0%
1.14.2.1	Develop SOW for FileNet Resource	Thu 2/17/22 Thu 2/17/22	Fri 4/1/22	0%
1.14.2.1	Develop SOW for Competitive Vendor Bid	Thu 2/17/22 Thu 2/17/22	Fri 4/29/22	0%
1.14.2.2	Database Migration - Data Intensity	Tue 1/4/22	Mon 5/9/22	13%
1.15				100%
	Initiating	Tue 1/4/22	Tue 2/1/22	
1.15.2	Planning	Thu 2/3/22	Fri 2/18/22	62%
1.15.3	Executing	Mon 2/7/22	Fri 2/18/22	4%
1.15.3.1	Design	Mon 2/7/22	Fri 2/18/22	100%
1.15.3.2	Build	Mon 2/7/22	Wed 3/23/22	7%
1.15.3.3	Standby and Non Prod	Mon 2/14/22	Mon 4/11/22	3%
1.15.3.4	TSTFLNET	Mon 3/28/22	Mon 3/28/22	0%
1.15.3.5	FIRREPROD Standby	Tue 3/29/22	Tue 3/29/22	0%
1.15.3.6	FIRRETST	Mon 4/4/22	Mon 4/4/22	0%
1.15.3.7	Non Prod Milestone	Fri 4/8/22	Mon 4/11/22	0%
1.15.3.8	Production	Mon 4/11/22	Mon 4/11/22	0%
1.15.3.9	Production Milestone	Mon 4/11/22	Mon 4/11/22	0%
1.15.3.10	DR	Mon 4/11/22	Mon 4/11/22	0%
1.15.3.10.1	PRODRPRT	Mon 4/11/22	Fri 5/6/22	0%
1.15.3.11	DRFLNET	Tue 4/19/22	Tue 4/19/22	0%
1.15.3.12	DRFIRRE	Tue 4/26/22	Tue 4/26/22	0%
1.15.3.13	Hand over to SOF	Tue 5/3/22	Tue 5/3/22	0%
1.15.3.14	Invoice MS	Tue 5/3/22	Wed 5/4/22	0%
1.15.3.15	SOF Executed Proof of Execution form and send to Microsoft	Wed 5/4/22	Thu 5/5/22	0%
1.15.3.16	Production/ DR Milestone	Thu 5/5/22	Fri 5/6/22	0%
1.15.3.17	Knowledge transfer/tuning	Fri 5/6/22	Fri 5/6/22	0%
1.15.3.18	Invoice MS	Mon 4/11/22	Thu 4/14/22	0%
1.15.3.19	SOF Executed Proof of Execution form and send to Microsoft	Thu 4/14/22	Fri 4/15/22	0%
1.15.3.20	Knowledge transfer/tuning Milestone	Fri 4/15/22	Mon 4/18/22	0%
1.15.3.21	Closing	Mon 4/18/22	Mon 4/18/22	0%
1.15.3.22	Conduct Lessons Learned Workshop	Mon 4/11/22	Mon 5/9/22	0%
1.15.3.23	Delete Smartsheet Workspace	Mon 4/11/22	Tue 4/12/22	0%
1.15.3.24	Close Project in Oracle Projects	Fri 5/6/22	Mon 5/9/22	0%
1.15.3.25	Send Project Closure Survey to Customer	Fri 5/6/22	Mon 5/9/22	0%
1.16	DARS			0%

III. Project Organization and Methodology

A. Project Organizational Chart



B. Project Roles and Responsibilities

Project Role	Resource Name	Responsibilities
Executive Sponsor	Adrienne Johnston	 Provide guidance on overall strategic direction Advise the Strategic Planning Office and project manager of risks that may impact the project Facilitate resolution of significant issues in the project Review and sign off on key milestones
CIO	Ed Wynn	 Provide guidance on overall strategic direction Advise the Strategic Planning Office and project manager of risks that may impact the project Facilitate resolution of significant issues in the project Review and sign off on key milestones
Strategic Planning Office	Beacon.Gov	 Monitor project progress Provide guidance and support to project manager and project team members
Project Manager	Angela Willis-Clay	 Manage all aspects of the project and ensure compliance with PMP Monitor project progress and schedule adherence Complete all documents related to the project Identify and manage risks according to the PMP
Business Lead	Wendy Castle	 Review deliverables and project documents, identifying any deficiencies Review and approve deliverables Review and approve RFCs
Technical Lead	Quinton Lightfoot	 Review deliverables and project documents, identifying any deficiencies Review and approve deliverables Review and approve RFCs

Project Role	Resource Name	Responsibilities
Functional Team	Eddy Richards Ram Iyer Anand Kothandan Mannix Hawkins John Ramos Al Rehwinkel	 Contribute subject matter expertise Complete assigned project tasks in accordance with the Project Schedule Identify risks and issues to the Project Managers in accordance with the Risk and Issue Management section of this PMP Assist the Project Managers in responding to risks and issues Assist the Project Manager in evaluating change requests
Technical Team	Sushma Kavarthapu Vamsi Pasala Becky Leckinger Lewis Good David Zhang Robina Brown Jonathan Scott Brandon Grant Roland Solvik Mike George Sean Markland Joshua Lovestrand Ram Iyer Anand Kothandan	 Contribute subject matter expertise Complete assigned project tasks in accordance with the Project Schedule Identify risks and issues to the Project Managers in accordance with the Risk and Issue Management section of this PMP Assist the Project Managers in responding to risks and issues Assist the Project Manager in evaluating change requests

C. Project Management Methodology

DEO will use the PMBOK project management methodology in compliance with the project management standard rule 60GG-2 F.A.C. Predictability, accountability, and flexibility are key elements that will be embraced by the overall project management approach to ensure DEO's satisfaction and project success. Successful project management must include active and visible leadership, multiple controls and checkpoints with measurable outcomes, and engagement with all stakeholders. DEO believes strong project management is critical throughout the life of any successful project.

For this project, DEO's project management will include the following specific elements, in addition to our standard methodology:

• The project management team will advise leadership on areas of concern and will propose solutions to mitigate risk.

- Vendors will respond to inquiries or requests from DEO within one business day from receipt.
- In the case where additional time is needed for a task, vendors will provide an estimate, which must be approved by the DEO Project Manager.
- At the end of the contract, vendors will provide final copies of all reports in electronic format for archive purposes.

DEO's project management approach will utilize the technical skills, tools, and techniques needed to succeed, as well as the dedication to accountability, resource commitment, and organizational focus. Project success will be the result of active communication among all individuals, understanding everyone's role in the project, and clear delineation of responsibilities.

DEO believes successful project management hinges on the following:

- Clearly established project goals and requirements
- Ongoing assessment of quality against established standards
- Constant measurement of success against established deliverables and milestones
- Personal presence and commitment of key project leadership
- Proactive identification and communication of risks and issues

IV. Business Process Organizational Change Management Plan

This project intends to improve the delivery, execution, security, or convenience of DEO's lines of business through the implementation of modern processes and tools based on industry best practices and frameworks.

The project team aims to maximize communication, engagement, adoption, and performance of these new processes, roles, and responsibilities through a combination of tools, templates, and techniques such as:

- Stakeholder identification and engagement plans
- Process identification and improvement plans
- Educational assessment and training plans
- Change risk assessment
- Change Advocate networks
- Change Management
- Business Relationship Management
- IT Service Management

V. Project Risk Management Plan

Risk management will be an ongoing process conducted throughout the project. The process begins with identifying and assessing significant risks, then developing an appropriate mitigation strategy to address the risk(s). It continues with regular risk

monitoring, ongoing identification of new risks, and timely implementation of risk response plans.

The project's Risk Management Process, which is defined and maintained within the PMP, will address identified risks that may negatively impact the project and may require visibility by leadership.

The Risk Management Process involves:

- Identifying and categorizing project risks (Identify),
- Validating and logging the risk (Validate / Log) assessing and prioritizing the risks so they are manageable (Analyze),
- Developing a response strategy and assigning responsibility (Plan),
- Tracking the risks by reviewing them at key project milestones (Monitor/Track), and most importantly,
- Communicating the risks and strategies on an ongoing basis throughout the life of the project (Communicate).

The Risk Management Processes address internal risks - those under the control or influence of the project team, such as quality of deliverables, cost, schedule, or technical risks; as well as external risks - those outside the control of the project team such as governmental legislation.

The PM, along with the project team will validate any identified risk to make sure the information is complete, and the risk is not a duplicate. Once verified the risk information will be logged into the Risk Log and given a unique identifier.

Risk Description/Impact	Probability of Occurrence (high, medium, low)	Risk Tolerance (high, medium, low)	Mitigation Strategy	Assigned Owner
Hurricane impacting the state delays the schedule	Low	High	Adjust schedule accordingly	РМ
Necessary tools, hardware, or materials need to be procured for the successful completion of the project.	Medium	Medium	Identify needs early on and involve management and budget staff throughout engagement	РМ
Insufficient knowledge transfer of new process	Medium	Medium	Involve impacted staff throughout engagement to increase participation and knowledge of new processes	РМ

VI. Capacity Plan

Projected requirements are expected to decrease significantly due to the significant capacity added as a result of COVID. Once the claim volume starts to go down as the claims volume decreases, capacity can be reduced. Also moving to an auto-scaling configuration will additionally reduce needed capacity.



OPERATIONAL WORK PLAN FOR SDLC DEVOPS

FLORIDA DEPARTMENT OF ECONOMIC OPPORTUNITY DIVISION OF INFORMATION TECHNOLOGY AND DIVISION OF WORKFORCE SERVICES

FISCAL YEAR 2021-2022 QUARTER 3 PREPARED ON 3/28/2022

TABLE OF CONTENTS

<u>SECTION 1 — OVERALL PROJECT PLAN3</u>

I.	PROJECT CHARTER	
A.	SCOPE STATEMENT	
B.	PROJECT OBJECTIVES AND BUSINESS BENEFITS	
C.		
D.	. Key Dates	4
E.	MAJOR DELIVERABLES	4
F.	MAJOR MILESTONES	
G.		
H.	. SIGNIFICANT PROJECT ASSUMPTIONS AND CONSTRAINTS	5
II.	WORK BREAKDOWN STRUCTURE	5
III.	RESOURCE LOADED PROJECT SCHEDULE	7
III. IV.	RESOURCE LOADED PROJECT SCHEDULE PROJECT SPENDING PLAN	
		7
IV.	PROJECT SPENDING PLAN PROJECT ORGANIZATION AND METHODOLOGY	7 8
IV. V.	PROJECT SPENDING PLAN PROJECT ORGANIZATION AND METHODOLOGY PROJECT ORGANIZATIONAL CHART PROJECT ROLES AND RESPONSIBILITIES	
IV. V. A.	PROJECT SPENDING PLAN PROJECT ORGANIZATION AND METHODOLOGY PROJECT ORGANIZATIONAL CHART PROJECT ROLES AND RESPONSIBILITIES	
IV. V. A. B.	PROJECT SPENDING PLAN PROJECT ORGANIZATION AND METHODOLOGY PROJECT ORGANIZATIONAL CHART PROJECT ROLES AND RESPONSIBILITIES	
IV. V. A. B. C.	PROJECT SPENDING PLAN PROJECT ORGANIZATION AND METHODOLOGY PROJECT ORGANIZATIONAL CHART PROJECT ROLES AND RESPONSIBILITIES PROJECT MANAGEMENT METHODOLOGY BUSINESS PROCESS ORGANIZATIONAL CHANGE MANAGEMENT PLAN	

SECTION 1 — OVERALL PROJECT PLAN

I. Project Charter

Finding 8 of the Auditor General Report No 2021-169 states that the Department continues to lack current Reemployment Assistance Claims and Benefits Information System (System) application design documentation to facilitate the efficient and effective modification of the System and to ensure that changes to the original application design continue to align with Department business requirements.

The Final Report for Improved Delivery of Reemployment Assistance Benefits also recommended that the Department document all System functional, technical, and non-technical requirements. System requirements would provide the level of details necessary for prospective partners to plan and estimate efforts the Department needs.

This project seeks to rectify the lack of System design documentation and the ongoing maintenance of said design documentation by improving the completeness and correctness of the application design documentation, related artifacts, and dataflow diagrams for the System, and ensuring that a SDLC process is in place that aligns System functionality with management's business requirements.

A. Scope Statement

In Scope

- Implement Agile/Scrum processes for managing and tracking all System development work and documentation in DevOps.
- Update current Reemployment Assistance program business process and System documentation to establish the baseline for future state enhancements.
- Enter, track, and prioritize all in-progress and planned work items in DevOps.
- Build an initial release plan focusing on the implementation of immediate enhancements to be completed by current Scrum teams.
- Support the requirements gathering and planning for the incremental mobile-friendly modernization.

Out of Scope

• Software development work

B. Project Objectives and Business Benefits

Project Objective	Business Benefit
Updated system documentation is necessary prior to beginning analysis of new requirements needs.	Provides the level of detail necessary for prospective partners to plan and estimate the efforts the Department needs
Standardization of process leads to work and resource efficiencies	Allows for a more agile development process

Utilization of a single tool provides a	Allows for better resource and capacity
single source of truth for work tracking	planning of development work
and documentation	
Opportunity exists to utilize DevOps for	An agile DevOps process will improve the
improved operational efficiencies.	time to production by allowing better
	planning of development work
Support the requirements gathering and	Allows for an improved customer service
planning for the incremental mobile-	experience using mobile devices
friendly modernization	

C. Critical Success Factors

- Artifacts from this project are living documents to be utilized during software development.
- Utilization of this SDLC produces a more measurable and efficient way of software development.

D. Key Dates

Key Date	Importance and Relevance to the Project
January 11,2022	2022 Legislative Session begins
March 11, 2022	2022 Legislative Session ends

E. Major Deliverables

Major Deliverable	Deliverable Description
Procurement of Software & Services	Procure Azure DevOps services and
	Visual Studio 2019 software licenses.
	Procure two technical writers and a
	DevOps Engineer.
Configuration Azure DevOps Services	A software development environment that
	is both agile and secure
Migrate from TFS to DevOps	Import work backlog to new environment.
Create System/Process	Update the current software development
Documentation/Templates	workflow process. Create templates for
	system documentation. Update System
	documentation.
Developer Training	Provide training on new SDLC process
	and environment.
Implementation	System development environment is live

Procurement of Software completed as of 2/28/2022.

F. Major Milestones

Major Milestone	Milestone Description
Initiation Phase Complete	All initiation activities completed
Planning Phase Complete	All planning activities completed
Execution Phase Complete	In progress

Major Milestone	Milestone Description
Monitor and Controlling Phase Complete	In progress
Closing Phase Complete	

G. Key Stakeholders

Key Stakeholder	Project Interest
Nicole Sanislow	Reemployment Assistance Operations
Thomas Richardson	Strategic Planning Office Program Manager
Garrick Wright	Information Technology Project Manager
Robin Hodge-Carey	Reemployment Assistance Operations Project Owner

H. Significant Project Assumptions and Constraints

Project Assumptions

- The project will have access to the appropriate state management, staff, and related Program stakeholders (internal and external) and other resources as required and as needed without delay.
- Dev Ops infrastructure will be available as needed (hardware and software).
- There will be integration between the ITBM tool and the SDLC DevOps environment.
- System documentation is completed prior to start of requirements analysis for modernization.
- The project experiences no delays in schedule.

Project Constraints

• The Software Development staff and subject matter experts (SMEs) have competing operational tasks and have limited time to devote to the project.

II. Work Breakdown Structure

Task	Duration	Start	End
	Full length of		
Name of Project/Task	time	start date	end date
Procurement			
Procure Azure DevOps services	26 days	1/6/2022	
Procure Visual Studio licenses upgrade to 2019	26 days	1/6/2022	1/31/2022
Procure technical writer	26 days	1/6/2022	1/31/2022
Configure Azure DevOps services			
Azure Boards (Planning Tools)	59 days	2/1/2022	4/1/2022
Azure Pipelines	59 days	2/1/2022	4/1/2022
Azure Repos	59 days	2/1/2022	4/1/2022
Azure Artifacts	59 days	2/1/2022	4/1/2022
Azure Test Plans	59 days	2/1/2022	4/1/2022
Set permission levels for development team members	59 days	4/2/2022	4/2/2022
Migration from TFS to Azure Ops			
Import Work Backlog	10 days	4/2/2022	4/12/2022
Creates Documentation/Templates			
Update the current software development workflow process	74 days	2/15/2022	4/30/2022
Create templates for technical documentation	74 days	2/15/2022	4/30/2022
Update RA Benefits System documentation	74 days	2/15/2022	5/30/2022
Training			
Create s/w development organization structure	1 day	3/15/2022	3/15/2022
Create a skills capability plan	7 days	3/16/2022	
Train developers	45 days	5/1/2022	
Implementation			
Create initial release plan for RA Modernization	15 days	6/15/2022	6/30/2022
Make new environment productional	0 day	6/30/2022	6/30/2022

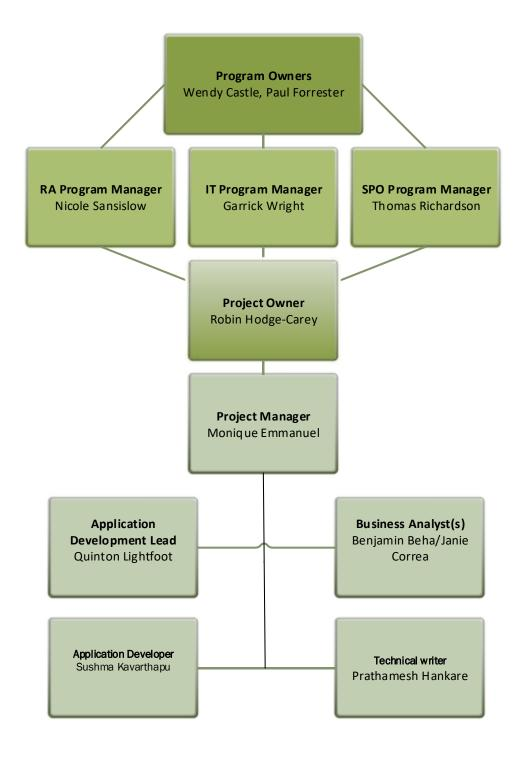
III. Resource Loaded Project Schedule

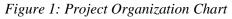


IV. Project Spending Plan

Complete the project spending plan Excel worksheet and include the file as part of the OWP. Explain in this section the details provided in the spending plan.

V. Project Organization and Methodology Project Organizational Chart





Project Roles and Responsibilities

Project Role	Resource Name	Responsibilities
Program Owners	Wendy Castle	Provide guidance on overall strategic direction
	Paul Forrester	 Advise the Strategic Planning Office and project manager of risks that may impact the project Facilitate resolution of significant issues in the project
Program Managers	Garrick Wright	Provide guidance on overall strategic direction
	Thomas	Advise the Strategic Planning
	Richardson	Office and project manager of risks that may impact the project
	Nicole Sanislow	• Facilitate resolution of significant
		issues in the project
		• Review and sign off on key
		milestones
Project Manager	Monique	• Manage all aspects of the project
	Emmanuel	and ensure compliance with PMP
		 Monitor project progress and schedule adherence
		 Complete all documents related to
		the project
		 Identify and manage risks
		according to the PMP
Project Owner	Robin Hodge	Review deliverables and project
	Carey	documents, identifying any
		deficiencies
		Review and approve deliverables
		• Review and approve RFCs

Project Role	Resource Name	Responsibilities
Technical Lead Project Team	Quinton Lightfoot Robin Hodge- Carey Janie Correa Benjamin Beha Sushma Kavarthapu Prathamesh Hankare Liz Agudo Byron Jackson	 Contribute subject matter expertise Complete assigned project tasks in accordance with the Project Schedule Identify risks and issues to the Project Managers in accordance with the Risk and Issue Management section of this PMP Assist the Project Managers in responding to risks and issues Assist the Project Manager in evaluating change requests Contribute subject matter expertise Complete assigned project tasks in accordance with the Project Schedule Identify risks and issues to the Project Managers in accordance with the Risk and Issue Management section of this OWP Assist the Project Managers in responding to risks and issues Assist the Project Managers in responding to risks and issues
DevOps Engineer	TBD	Configure/Build Azure DevOps environment

Project Management Methodology

DEO will use a project management methodology in compliance with project management standard rule 60GG-2 F.A.C., project requirements and department experience with similar engagements. Predictability, accountability, and flexibility are key elements that must be embraced by the overall project management approach to ensure DEO's satisfaction and project success. Successful project management must include active and visible leadership, multiple controls and checkpoints with measurable outcomes, and engagement with all stakeholders. DEO believes strong project management is critical throughout the life of any successful project.

For this project, DEO's project management will include the following specific elements, in

addition to our standard methodology:

- The project management team will advise leadership on areas of concern and will propose solutions to mitigate risk.
- Vendors will respond to inquiries or requests from DEO within one business day from receipt.
- In the case where additional time is needed for a task, vendors will provide an estimate, which must be approved by the DEO Project Manager.
- At the end of the contract, vendors will provide final copies of all reports in electronic format for archive purposes.

DEO's project management approach will utilize the technical skills, tools, and techniques needed to succeed, as well as the dedication to accountability, resource commitment, and organizational focus. Project success will be the result of active communication among all individuals, understanding everyone's role in the project, and clear delineation of responsibilities.

DEO believes successful project management hinges on the following:

- Clearly established project goals and requirements
- Ongoing assessment of quality against established standards
- Constant measurement of success against established deliverables and milestones
- Personal presence and commitment of key project leadership
- Proactive identification and communication of risks and issues

Quality Management Plan

The Quality Management Plan ensures work is complete and meets or exceeds an adequate level of quality of the deliverables. All members of the project team will play a role in quality management and it is critical the team ensures work is completed according to DEO standards for quality acceptance.

Project Quality Management activities will ensure project documents meet agreed upon standards, work is performed efficiently, project practices conform to recommended project standards and deficiencies are identified and corrective action taken.

Quality Management Approach

Managing quality includes four major processes:

- Quality planning (QP): Completeness and correctness criteria define what it means for a project document to be complete and correct. The project team will establish completeness and correctness criteria. Specific criteria for the quality of Contract Deliverables will be documented in the contract and managed by the Contract Manager, program team and Project Manager.
- Quality assurance (QA) refers to the process used to create project documents, not the deliverables themselves. The Project Team will perform QA activities for the project weekly. The project manager may make changes to processes as necessary; changes will be communicated to the appropriate stakeholders.
- **Quality control (QC):** Performing Quality Control (QC) involves monitoring specific project results to determine whether they comply with relevant quality standards and

identifying ways to eliminate causes of unsatisfactory results. The Strategic Planning Office (SPO) will perform (QC) activities to verify project management and documents are of high quality. If the SPO determines a project document to be complete, it will be presented to the Project Team at the following Status Meeting.

• Quality improvement (QI): The Project Manager is responsible to implement corrective actions based on the results of the quality management processes. These may include changes to project management processes; required training for stakeholders; updating performance metrics, etc.

Communication Management Plan

This project will follow the communications processes outlined in the RA Modernization Program Communications Management Plan.

The master copy of this document is available in the <u>RA Modernization Program Library</u> in the Central Repository

The communication matrix below identifies the key project stakeholders and the detail of communications for this project.

Item	Purpose	Format	When/ Frequency	Туре	Initiator	Recipient	Feedback
Project Meeting	Provide and discuss project tasks, issues, risks, action items	Meeting/Face to face or virtual)	Daily/ Weekly as needed	Mandatory	Project Manager	Project Team	Meeting Minutes
Status Report	Provide detailed information on the progress of the project against the plan	Email	Weekly/ Monthly/ Quarterly	Mandatory	Project Manager	Project Team/SPO Program Manager	Verbal and follow-up email
SPO Status Meeting	Review the status report, resolve issues, and make decisions	Meeting	Weekly	Mandatory	Project Manager	SPO Program Manager	Verbal and follow-up email
Project Deliverables	Provide deliverables to DEO for review	Email	Per project schedule	Mandatory	Project Manager	SPO Program Manager/ Project Team members	Written vetted, consolidated, and actionable comments

OPERATIONAL WORK PLAN SDLC DEVOPS

Deliverable Review Feedback	Provide vetted, consolidated, and actionable written comments	Email	Per project schedule	Mandatory	SPO Program Manager	Project Manager/ Project Team Members	Written/ email follow-up using Deliverable Review Comment Form
Deliverable Review Walkthrough	Confirm mutual understanding of desired deliverable changes	Meeting	As needed	Informational	Project Manager	Program Managers/ Project Owners	Verbal or written
Work Session	Gather information from subject matter experts	Meeting	Per project schedule	Mandatory	Project Manager	Update subject matter experts (only if the SPO Project Manager has the approved communication)	Verbal and follow-up email
Work Session Follow-up	To answer questions or clarify information gathered	Email	As needed	Informational	Project Manager	Provide subject matter experts (only if SPO Project Manager has approved the communication)	Verbal or email follow-up
Online Survey	Gather information from subject matter experts (former providers	Email	Per project schedule	As needed	Project Manager	Subject matter experts (only if SPO Project Manager has approved the communication)	Verbal or email follow-up
Project Issues	Documentation of project issues	Issue Log Entry	As needed	Mandatory	Any Stakeholder	Project Owner/ Project Manager	Written/ email follow-up
Project Issues Escalation	To resolve project issues	Email	As needed	Mandatory	Project Manager	SPO Program Manager	Written/ email follow-up
Change Requests	Document project changes to scope of work	Change Request Form	As needed	Mandatory	Change Initiator	Project Manager/ Change Owner/ Change Analyst/ CCB	Written/ email follow-up
Project Closeout and Lessons Learned	Formal project closeout meeting	Email	Per project schedule	Mandatory	SPO Project Manager	All Stakeholders	Written/ email follow-up

Weekly Status Reporting

Vendors will be required to submit status reports throughout the project at several levels. The primary source of status information is the weekly written status report, which will communicate at minimum, the following information.

- **Project Status.** This section depicts the project status at a summary level using a red/yellow/green method supported by two to three essential questions that are answered to determine summary status. The red/yellow/green method is not meant to be a grading system but instead it is a way to easily identify the areas of the project that need the most attention in order to make the project successful.
- **Overview of Project Progress.** This section describes significant accomplishments achieved in the reporting period.
- **Overall Status.** This section provides a high-level overview of whether the project is on schedule, on budget, and on scope. A yellow or red status should be explained here in detail.
- **Project Milestones, Deliverables, and Latest Tasks.** This section contains the major deliverables of the project, their planned and actual completion dates, and their status.
- **Risks, Action Items, Issues, and Decisions.** This section will link to the project risk, action item, issue, and decision tracking tool. The project tracking tool contains all items tracked during the project.

Project Tracking

This section describes the "RAID" methodology for tracking risks, action items, issues, and decisions. DEO will follow a centralized approach that minimizes miscommunication or misinformation among project stakeholders. The Department will diligently maintain a project tracking log for each project, and a master log for the System Modernization project overall, a Microsoft Excel workbook with multiple tabs intended to capture the details and the latest attributes of items tracked by Project Managers.

VI. Business Process Organizational Change Management Plan

This project will follow the organizational change processes outlined in the RA Modernization Program Organizational Change Management Plan.

The master copy of this document is available in the <u>RA Modernization Program Library</u> in the Central Repository.

The role of the Organizational Change Management plan (OCM) within an individual project under the RA Modernization Program is to help plan for and manage the people side of the project. OCM focuses on identifying, preparing and managing a wide array of internal and external stakeholders, employees and customers that will be impacted by the new solution. It is good for those stakeholders to feel informed, prepared, trained and ready to participate in a successful implementation. It is beneficial for employees to adopt new skills and develop new capabilities and to value and appreciate the features that the new technology offers.

VII. Project Risk Management Plan Risk & Complexity Assessment

The Risk & Complexity Assessment will be completed at the end of every Phase in the Project lifecycle. The Project Manager is responsible to complete this assessment with the assistance of project team members.

Risk & Complexity Assessments	Category
Pre-Charter Risk & Complexity Category	2
Initiation Gate Risk & Complexity Category	1
Planning Gate Risk & Complexity Category	1
Event Driven Risk & Complexity Category	

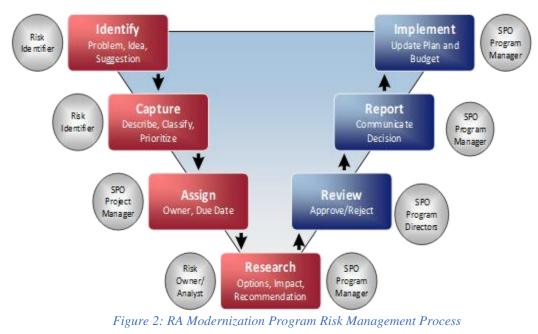
Project Risk Management

This project will follow the risk management processes outlined in the RA Modernization Program Risk Management Plan.

The master copy of this document is available in the <u>RA Modernization Program Library</u> in the Central Repository.

The risk management process helps the project team anticipate and respond to emerging risks throughout the duration of the project. The risk management process occurs throughout all phases of the project, from planning through execution and closeout. Project risks are logged and tracked in the Project Log Workbook (RAID Logs).

Figure 2 below illustrates the major activities associated with the key risk management process.



Action Items

Action items are unplanned tasks that occur during a project that are too small to be added to the schedule. These items must be within the scope of the project and are often tasks that support scheduled tasks, issue resolution, risk management, or some other aspect of the project. The action item log is created and maintained as part of the project tracking log.

Action items will be managed in the following manner:

- During status meetings, any stakeholder can raise an action item for discussion.
- The Project team will discuss the action item and determine if it warrants being monitored in the action item log.
- The project manager will enter the item in the log.
- The team will set the priority for the action item (high/medium/low), assign an action item owner, and set a planned completion date.
- At each subsequent status meeting, the action item(s) will be reviewed until they can be closed.

Issue Management

This project will follow the issue management processes outlined in the RA Modernization Program Issue Management Plan.

The master copy of this document is available in the <u>RA Modernization Program Library</u> in the Central Repository.

An issue is an immediate problem that needs resolution. Acknowledging and addressing issues quickly ensures that they do not impact the scope of the project. Project issues are logged and tracked in the Project Log Workbook (RAID Logs).

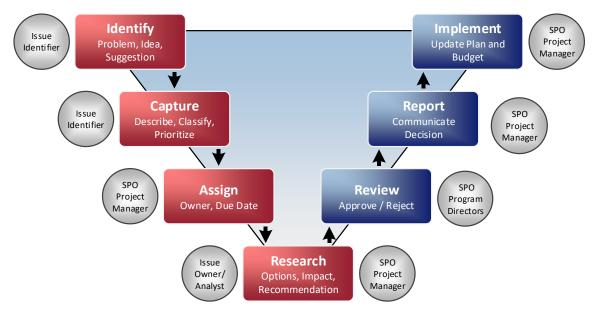


Figure 3: RA Modernization Program Issue Management Process

DEPARTMENT OF ECONOMIC OPPORTUNITY

Decisions

Decisions are leadership answers to questions that arise during the project. The decision log is created and maintained as part of the project tracking log.

Decisions will be managed in the following manner:

- During status meetings, any stakeholder can raise a question that requires a decision.
- If the team determines a decision needs to be made, the project manager will enter it in the decision log.
- The team will discuss the impact to the project, assign a decision maker, and set a date for when the decision is needed.
- At each subsequent status meeting, the decision item(s) will be reviewed until they can be closed.

Change Management

This project will follow the change processes outlined in the RA Modernization Program Change Management Plan.

The master copy of this document is available in the <u>RA Modernization Program Library</u> in the Central Repository.

The *RA Modernization Change Management Plan*, defines the approach and provides the processes for initiating, defining, researching, evaluating, reviewing, prioritizing, managing cost, approving or rejecting the change requests (CRs), and communicating the status of the change that may affect the success of the SDLC DevOps project.

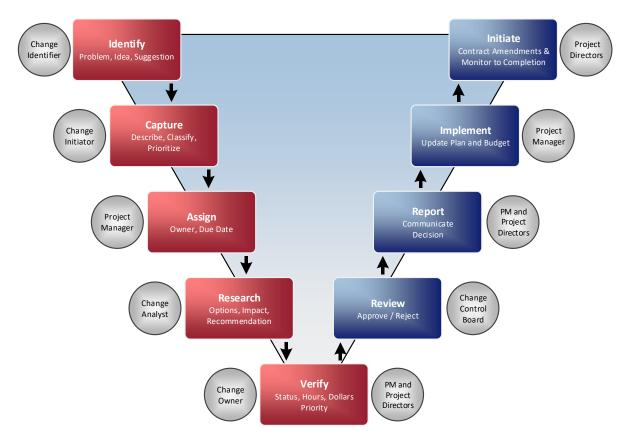


Figure 4:RA Modernization Program Change Management Process

Schedule Management

The project schedule for this project will be stored in the Central Repository 03 SDLC DevOps Project Deliverables folder.

Schedule Maintenance

The project schedule maintenance is an on-going activity that tracks the work performed, the timeframes for when the work has been or will be completed and progress against the baseline work estimates and timelines. To effectively track the program progress, the project schedule is kept current, and reflects all work that needs to be performed, in accordance with the RA Modernization Program Schedule Management Plan.

If a change to the project schedule or scope is needed, the Project Manager may pursue a change request as described in the *RA Modernization Change Management Plan*.

Procurement Management

The Procurement Management Plan seeks to outline how the project will procure resources necessary to complete the project objectives. It defines the procurement methodology for this project, lays out the process for managing procurement throughout the life of the project, and will be updated if project needs change. This plan identifies and defines the goods and services to be procured, the types of contracts to be used in support of this project, the contract approval process, and the decision criteria. The importance of coordinating the procurement activities, establishing firm contract deliverables, and metrics in measuring procurement activities is included in the following subsections.

Procurement Management Approach

The DEO Purchasing Office and any vendors contracted for procurement assistance will provide oversight and management along with the Project Manager for all procurement activities under this project. The Project Manager will work with the project team to identify all items to be procured for the successful completion of the project. The Department Strategic Planning Office (SPO) will then review any procurement requests prior to approving the development of procurement documentation.

Procurement Definition

The following table will be completed to record any procurement goods and/or services determined to be essential for any RA Modernization project's completion and success. The Project Manager and/or SPO must approve any procurement before inclusion in this table.

Procurement	Description	Justification	Needed By
Azure DevOps services	An integrated set of services and tools to manage your software projects, from planning and development through testing and deployment	Needed to support RA Modernization Program software development activities	2/28/2022
Virtual Desktops for Developers (VDI farm)	Virtual Desktops for developers	Needed due to network latency between the cloud and on-premise devices	2/28/2022
Visual Studio licenses upgrade to 2019	Microsoft Visual Studio is an integrated development environment (IDE). It is used to develop computer programs, as well as websites, web apps, web services and mobile apps.	Needed to support RA Modernization Program software development activities	1/31/2022
Technical Writer	 Two resources needed to be used for the following tasks: 1) Creating and maintaining IT documentation. 2) Translating technical and/or complicated information into clear, concise documents appropriate for various target audiences. 3) Working with Developers, Quality Assurance, and Architects to produce a wide variety of technical specifications, technical manuals, and product documentation. 	Skill needed for documentation not available in development team	2/28/2022

10) Developing technical specifications		
in tools to include ALM, TFS, and		
1 0		
special documentation services as required,		
7) Maintaining an internal documentation library, providing and/or coordinating		
programmer notes, and system overviews.		
documentation including design documents,		
design reports, equipment, and test		
0		
prepare written text, and coordinate layout and		
technical staff to collect information,		
	 prepare written text, and coordinate layout and material organization. 5) Researching information such as drawings, design reports, equipment, and test specifications to fill any gaps. 6) Reviewing, critiquing, and editing documentation including design documents, programmer notes, and system overviews. 7) Maintaining an internal documentation library, providing and/or coordinating special documentation services as required, and providing oversight of special projects. 9) Documenting requirements and traceability 	technical staff to collect information, prepare written text, and coordinate layout and material organization. 5) Researching information such as drawings, design reports, equipment, and test specifications to fill any gaps. 6) Reviewing, critiquing, and editing documentation including design documents, programmer notes, and system overviews. 7) Maintaining an internal documentation library, providing and/or coordinating special documentation services as required, and providing oversight of special projects. 9) Documenting requirements and traceability in tools to include ALM, TFS, and

Cost Management

The tables below will be completed and used to define and track project costs during the SDLC DevOps Project.

Cost Management Plan				
Category	Description	Frequency	Deliverable	Cost

Column	Definition	
Category	Type of expense	
Description Description of expense		
Frequency	y Describe whether the expense is annual or recurring or a one-	
	time expense	
Deliverable	List the deliverable associated with the expense	
Cost	List the total expense in dollars, e.g. \$0.00	

Staffing Management

DEPARTMENT OF ECONOMIC OPPORTUNITY

The purpose of this section is to outline how the project is to manage staffing requirements and resource tasks appropriately. This project plans to procure additional staffing through Staff Augmentation contracts. The needs for each individual project have been estimated before the project and will be refined during requirements gathering and procurement of services.

VIII. Capacity Plan

Utilization of a single tool for software development provides a single source of truth for work tracking and resource allocation which can then be utilized for capacity planning for the development environment, tools, and developers.

Project Capacity Planning

- Establish Cross-Functional Team: To collaborate and communicate about production capacity and resource management, you want a cross-functional team with different levels and different functions.
- Calculate Resource Capacity: Before you can create a production capacity plan, you need to have an idea of your current capacity and your available resources.
- Determine Resource Requirements: For each project, look at the scope and what resources are required to do the task for the project.
- Prioritize Projects: Which projects are most important, and which can be put aside for the time being? You can't do everything at once.
- Allocate Resources Based on Project Priority: Now allocate those prioritized projects and make sure that they are aligned with the goals of the organization.
- Keep the Lines of Communications Open: Communicate between executives, project management leaders and stakeholders.
- Document Known Risks: Monitor risks such as union strikes, weather, government regulations that stop a project or create new ones unexpectedly.
- Plan for How to Handle Too Much Capacity: Understand where it is and how to resolve it (such as reassigning), or not enough capacity (again, where/how).



OPERATIONAL WORK PLAN FOR .NET AND ORM UPGRADE

DEPARTMENT OF ECONOMIC OPPORTUNITY DIVISION OF INFORMATION TECHNOLOGY AND DIVISION OF WORKFORCE SERVICES

FISCAL YEAR 2021-2023 QUARTER 3 PREPARED ON 3.30.2022

TABLE OF CONTENTS

LI	PROJECT CHARTER	3
A.	PROJECT OBJECTIVES AND BUSINESS BENEFITS	
B.	Critical Success Factors	3
C.	Key Dates	3
D.	MAJOR DELIVERABLES	3
E.	MAJOR MILESTONES	4
F.	Key Stakeholders	
G.	SIGNIFICANT PROJECT ASSUMPTIONS AND CONSTRAINTS	4
II.	WORK BREAKDOWN STRUCTURE	5
III.	Resource Loaded Project Schedule	6
IV.	PROJECT SPENDING PLAN	6
V.	PROJECT ORGANIZATION AND METHODOLOGY	7
A.	PROJECT ORGANIZATIONAL CHART	
В.	PROJECT ROLES AND RESPONSIBILITIES	8
C.	PROJECT MANAGEMENT METHODOLOGY 1	0
VI.	BUSINESS PROCESS ORGANIZATIONAL CHANGE MANAGEMENT PLAN 1	9
VII.	PROJECT RISK MANAGEMENT PLAN 1	9
VIII	I. CAPACITY PLAN 2	20

SECTION 1 — OVERALL PROJECT PLAN

I. Project Charter

The .NET and ORM Upgrade project establishes a solid architectural basis in support the continuous modernization by upgrading the Reemployment Assistance application to the latest version of the .NET Framework and defining a new architecture based on .NET Core and Web API framework for the modernized Reemployment Assistance Claims and Benefits Information System (System). This project also upgrades the Object Relational Mapping (ORM) software to the most current version.

A. Scope Statement

Complete planning for the .NET upgrade to Framework 4.8, readiness activities, and migrate Reemployment Assistance infrastructure from the State Data Center and Winter Haven Disaster Recovery sites to a Cloud Service Provider using an IaaS hosting model; implement an improved document and generation management solution; transition to a cloud-based IVR solution.

B. Project Objectives and Business Benefits

Project Objective	Business Benefit
Upgrade the .NET framework from the	• Mitigate technical risks and issues
current level to .NET 4.8.	associated with the older framework
Migrate all older .NET framework to	• The updated .NET 4.8 framework will
the newer framework.	allow the continuous moderation of the
	.NET core and the API framework.
Upgrade the ORM to the most current	• The updated ORM will allow improved
software	object mapping in incompatible and
	compatible systems.

C. Critical Success Factors

- Migration to the updated .NET 4.8 framework
- Implementation of the upgraded Object Relationship Mapping

D. Key Dates

Key Date	Importance and Relevance to the Project
March 11, 2022	2022 Legislative Session ends

E. Major Deliverables

Major Deliverable	Deliverable Description
Upgrade .NET framework for the System	Implement new .NET 4.8 framework
Upgrade .NET framework for FIRRE	Implement new .NET 4.8 framework
Upgrade .NET framework for TOP	Implement new .NET 4.8 framework

Major Deliverable	Deliverable Description
Upgrade .NET framework for DARS	Implement new .NET 4.8 framework
Upgrade Utilities Projects (High Priority)	Implement new .NET 4.8 framework
Upgrade Utilities Projects (Low Priority)	Implement new .NET 4.8 framework
Test for compatibility with upgraded .NET	Implement new .NET 4.8 framework
framework (LLBLGen)	
Upgrade the ORM	Implement the new ORM

F. Major Milestones

Major Milestone	Milestone Description
Initiation Phase Complete	All initiation activities completed
Planning Phase Complete	All Planning activities completed
Execution Phase Complete	In-progress
Closing Phase Complete	Pending

G. Key Stakeholders

Key Stakeholder	Project Interest
Dane Eagle	Secretary, Department of Economic
	Opportunity
Adrienne Johnston	Deputy Secretary, Workforce Services,
	Department of Economic Opportunity
Ed Wynn	Chief Information Officer, Department of
	Economic Opportunity
Allyce Moriak	Chief Financial Officer, Department of
	Economic Opportunity

H. Significant Project Assumptions and Constraints Project Assumptions

- 1. All identified funding is available.
- 2. The identified system requirements are correct and complete.
- 3. The assigned development resources possess relevant knowledge and skills to complete the identified tasks.
- 4. All the people involved at the beginning of the project will remain working on the project until the project is completed.
- 5. Members of the project team will have access to the necessary tools, hardware, and materials necessary to complete the identified tasks.
- 6. All relevant stakeholders will attend required status meetings. However, there may be instances where some stakeholders are unavailable to attend.
- 7. The project sponsor will be responsive and prepared to make decisions regarding the project cost, scope, and schedule.

Project Constraints

1. None at this time

II. Work Breakdown Structure

WBS	Task Name
1	.NET upgrade to 4.8 framework- ORM upgrade
1.1	Initiation
1.1.1	Determine Azure Environment
1.1.2	ORM
1.1.2.1	Purchase ORM licenses
1.1.2.2	Update, Deploy, and Test
1.1.3	.NET Framework
1.1.3.1	Initiate a review of the current .NET Framework
1.1.3.2	Review and Approve Final Proposal to .NET 4.8 Framework
1.1.3.3	Upgrade Plan
1.1.3.4	License Update and Upgrade
1.1.4	ORM
1.1.4.1	Decide on Development timeline
1.1.4.2	Conversion & Upgrade
1.2	Determine Staff Aug Resources
1.3	Planning
1.3.1	Determine the upgrade of the .NET framework
1.3.3	Application, .NET Framework
1.3.3.1	Determine level of refactoring
1.3.5	ORM
1.3.5.1	Meet with Vendors to Discuss Options for the upgrade
1.3.6	Procure Staff Aug Resources
1.4	Execution
1.4.2	Application
1.4.2.1	Upgrade .NET framework from 4.0 to 4.8 for the System
1.4.2.2	Upgrade .NET framework from 4.0 to 4.8 for FIRRE
1.4.2.3	Upgrade .NET framework from 4.0 to 4.8 for TOP
1.4.2.4	Upgrade .NET framework from 4.0 to 4.8 for DARS
1.4.2.5	Upgrade utilities projects (high priority)
1.4.2.6	Upgrade utilities projects (low priority)
1.4.2.7	Test for compatibility with upgraded .NET framework (LLBLGen)
1.4.3	ORM
1.4.3.1	Upgrade the ORM to the latest version
1.4.3.1 1.4.4	

1.4.4.2Implement testing of the new ORM software

III. Resource Loaded Project Schedule

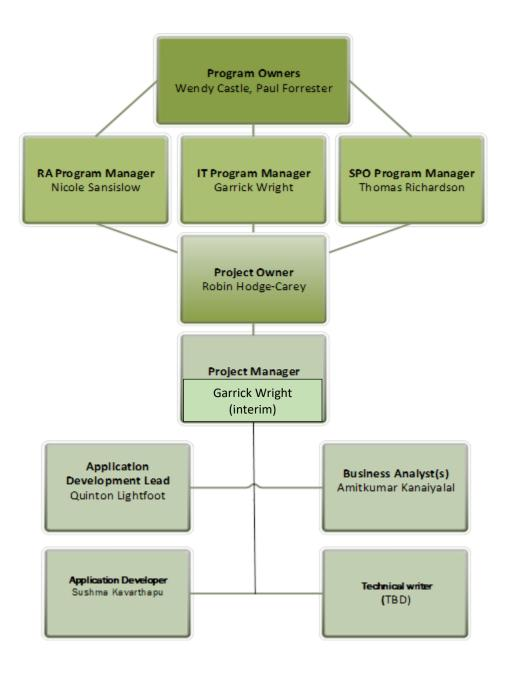
Identify the organization and timing of project work. The project schedule indicates the planned timetable for all project-related work and estimates the appropriate staffing levels necessary to accomplish each task, to produce each deliverable, and to achieve each milestone. This section should indicate at a high level the agency's planning for the entire project and demonstrate the agency's ability to plan, execute and monitor project deliverables. Activity details of high-level project tasks should also be identified during the quarter in which the tasks will be performed and report any timeline schedule variances and budget variances. This section may reference the project schedule in Microsoft Project (or whatever planning tool is used by the agency), which should be appended to the OWP as a supporting document.

IV. Project Spending Plan

Complete the project spending plan Excel worksheet and include the file as part of the OWP. Explain in this section the details provided in the spending plan.

V. Project Organization and Methodology

A. Project Organizational Chart



I. Project Roles and Responsibilities

Project Role	Resource Name	Responsibilities
Executive Sponsor	Adrienne Johnston	 Provide guidance on overall strategic direction Advise the Strategic Planning Office and project manager of risks that may impact the project Facilitate resolution of significant issues in the project Review and sign off on key milestones
СІО	Ed Wynn	 Provide guidance on overall strategic direction Advise the Strategic Planning Office and project manager of risks that may impact the project Facilitate resolution of significant issues in the project Review and sign off on key milestones
Strategic Planning Office	Vendor	 Monitor project progress Provide guidance and support to project manager and project team members
Project Manager		

Project Role	Resource Name	Responsibilities
	Garrick Wright (interim)	 Manage all aspects of the project and ensure compliance with PMP Monitor project progress and schedule adherence Complete all documents related to the project Identify and manage risks according to the PMP
Business Lead	Wendy Castle	 Review deliverables and project documents, identifying any deficiencies Review and approve deliverables Review and approve RFCs
Technical Lead	Quinton Lightfoot	 Review deliverables and project documents, identifying any deficiencies Review and approve deliverables Review and approve RFCs
Functional Team	Quinton Lightfoot Robin Hodge Carey Amit Kanailayal	 Contribute subject matter expertise Complete assigned project tasks in accordance with the Project Schedule Identify risks and issues to the Project Managers in accordance with the Risk and Issue Management section of this PMP Assist the Project Managers in responding to risks and issues Assist the Project Manager in evaluating change requests

Project Role	Resource Name	Responsibilities
Technical Team	Sushma Kavarthapu	Contribute subject matter expertiseComplete assigned project tasks in
	Prafull Konde	accordance with the Project Schedule
	Nahed Kadih	 Identify risks and issues to the Project Managers in accordance with the Risk and Issue
	William Brito	Management section of this PMP
	Siddartha Bolisetty	 Assist the Project Managers in responding to risks and issues Assist the Project Manager in evaluating change requests

J. Project Management Methodology

DEO will use a project management methodology in compliance with project management standard rule 60GG-2 F.A.C., project requirements and department experience with similar engagements. Predictability, accountability, and flexibility are key elements that must be embraced by the overall project management approach to ensure DEO's satisfaction and project success. Successful project management must include active and visible leadership, multiple controls and checkpoints with measurable outcomes, and engagement with all stakeholders. DEO believes strong project management is critical throughout the life of any successful project.

For this project, DEO's project management will include the following specific elements, in addition to our standard methodology:

- The project management team will advise leadership on areas of concern and will propose solutions to mitigate risk.
- Vendors will respond to inquiries or requests from DEO within one business day from receipt.
- In the case where additional time is needed for a task, vendors will provide an estimate, which must be approved by the DEO Project Manager.
- At the end of the contract, vendors will provide final copies of all reports in electronic format for archive purposes.

DEO's project management approach will utilize the technical skills, tools, and techniques needed to succeed, as well as the dedication to accountability, resource commitment, and organizational focus. Project success will be the result of active communication among all individuals, understanding everyone's role in the project, and clear delineation of responsibilities.

DEO believes successful project management hinges on the following:

• Clearly established project goals and requirements

- Ongoing assessment of quality against established standards
- Constant measurement of success against established deliverables and milestones
- Personal presence and commitment of key project leadership
- Proactive identification and communication of risks and issues

Quality Assurance

DEO will follow a rigid quality assurance process. The project will follow these processes and procedures to ensure the highest level of execution.

Quality Management. The Strategic Planning Office's primary responsibility is to provide oversight and ensure DEO objectives are met by meeting regularly with project managers and department leadership.

The Project Manager is responsible for understanding project requirements and DEO expectations. A preliminary internal project meeting is held near the start of each project with all stakeholders. This meeting will include a discussion(s) of task assignments to clarify the scope of work and how it will be accomplished. The following quality management activities will be completed for each project:

- Internal Kickoff Meeting Prior to project commencement, the Project Manager will ensure all team members understand the project's requirements, scope, and quality control processes. This meeting includes a discussion of task assignments to clarify the scope of work and how it will be accomplished. This awareness is maintained throughout the duration of the project with ongoing and as necessary project team meetings.
- **Sponsor Checkpoints** Each Project Manager will schedule regular contact with the Project Sponsor. This allows the Project Manager to voice their perspective on assignment progress and communicate any relevant risks, action items, issues or decisions made or encountered during the project.
- **Deliverable Reviews** Prior to submission to DEO, all vendors' deliverables are required to first undergo a thorough review. This review includes technical editing, validation, clarity, and ensuring conformance to DEO standards and expectations.

Communication Management Plan

Communication management seeks to provide a comprehensive framework for all communication necessary to keep stakeholders informed about the project's direction and status. The project communication plan is to clearly identify the status of compliance efforts and to communicate the progress made in achieving a successful project outcome. The purpose of this plan is to communicate pertinent information related to discovery, design, and documentation in a clear and concise manner to the client, stakeholders, and the project team.

Communication Plan

The communication plan is designed to provide the right information, at the right level, to the right audience, at the right time. The plan addresses key audiences, messages, frequency, and methods of communication.

OPERATIONAL WORK PLAN	FY 2021-2022
.NET and ORM Upgrade	QUARTER 3

This plan, depicted in Table 1 below, describes the various forms of communication, appropriate channels of communication, and target audiences for this project. The communication matrix identifies the different tools that will be used to guide the planning for communication about the project to various audiences and purposes. It should be considered a general guide for the effective dissemination of information that is received, understood, and utilized by the target audiences for successful completion of the project. This communication matrix will be customized for each project to reflect the various communication forms, frequencies, and audiences that will actually be used during the course of the project and to ensure communication channels are properly maintained throughout the project and updated if communication needs to change.

Item	Purpose	Format	Frequency	Туре	Initiator	Recipient(s)	Feedback
Status Reports	Provide detailed information on the progress of the project against the plan	Email	Bi-Weekly	Mandatory	Project Manager	Executive Sponsor, CIO, SPO, Functional Lead, Technical Lead, Project Team	Verbal and follow-up email
Status Meetings	Review the status report, resolve issues, and make decisions	Meeting	Bi-Weekly	Mandatory	Project Manager	Project Team	Verbal and follow-up email
Project Deliverables	Provide deliverables to stakeholders for review	Email	Per project schedule	Mandatory	Project Manager	Technical Lead, Functional Lead, Project Team	Written vetted, consolidated, and actionable comments
Deliverable Review Feedback	Provide vetted, consolidated, and actionable written comments	Email	Per project schedule	Mandatory	Project Manager	Technical Lead, Functional Lead, Project Team	Written /email follow-up using Deliverable Review Comment Form
Deliverable Review Meetings	Confirm mutual understandin g of desired deliverable changes	Meeting	As needed	Informational	Project Manager	Technical Lead, Functional Lead, Project Team	Verbal or written
Work Sessions	Gather information from subject matter experts	Meeting	Per project schedule	Mandatory	Project Manager	Project Team, Subject Matter Experts	Verbal and follow-up email

Table 1: Project Communication Matrix

OPERATIONAL WORK PLAN .NET and ORM Upgrade

Item	Purpose	Format	Frequency	Туре	Initiator	Recipient(s)	Feedback
Work Session Follow-Up	To answer questions or clarify information gathered	Email	As needed	Informational	Project Manager	Project Team, Subject Matter Experts	Verbal or email follow-up
Project issues	Documentati on of project issues	Email	As needed	Mandatory	Any Stakeholder	Project Manager	Written/email follow-up
Project issues escalation	To resolve project issues	Email	As needed	Mandatory	Project Manager	Executive Sponsor, CIO, Functional Lead, Technical Lead	Written/email follow-up
Change requests	Document project changes to scope of work	Email	As needed	Mandatory	Project Manager	Executive Sponsor, CIO, Functional Lead, Technical Lead	Written/email follow-up
Project closeout and lessons learned	Formal project closeout meeting	Email	Per project schedule	Mandatory	Project Manager	Functional Lead, Technical Lead, Project Team	Written/email follow-up

Bi-Weekly Status Reporting

Vendors will be required to submit status reports throughout the project at several levels. The primary source of status information is the bi-weekly written status report, which will communicate at minimum, the following information.

- **Project Status.** This section depicts the project status at a summary level using a red/yellow/green method supported by two to three essential questions that are answered to determine summary status. The red/yellow/green method is not meant to be a grading system but instead it is a way to easily identify the areas of the project that need the most attention in order to make the project successful.
- **Overview of Project Progress.** This section describes significant accomplishments achieved in the reporting period.
- **Overall Status.** This section provides a high-level overview of whether the project is on schedule, on budget, and on scope. A yellow or red status should be explained here in detail.
- **Project Milestones, Deliverables, and Latest Tasks.** This section contains the major deliverables of the project, their planned and actual completion dates, and their status.
- **Risks, Action Items, Issues, and Decisions.** This section will link to the project risk, action item, issue, and decision tracking tool. The project tracking tool contains all items tracked during the project.

Project Tracking

This section describes the "RAID" methodology for tracking risks, action items, issues, and decisions. DEO will follow a centralized approach that minimizes miscommunication or misinformation among project stakeholders. The Department will diligently maintain a project tracking log for each project, and a master log for RA Benefits System Modernization project overall, a Microsoft Excel workbook with multiple tabs intended to capture the details and the latest attributes of items tracked by Project Managers.

Risk Management

Risks are characteristics, circumstances, or features of the environment that may have an adverse effect on the project or the quality of the work products. The risk management plan outlines the process to identify and analyze the effects of uncertainties on the project. This plan establishes a framework of working practices, which enables project team members to identify, analyze, respond to, monitor, and communicate risks before they become issues and jeopardize the success of the project. If a risk becomes an issue, DEO will work with the involved stakeholders to assess its impact on the project and assign responsibility for issue resolution, including a target date for closure.

Risks will be managed in the following manner:

- During status meetings, any stakeholder can raise a risk for discussion.
- The Project team will discuss the risk and determine if it warrants being monitored in the risk log.

- The project manager will enter the item in the risk log.
- The team will discuss mitigation strategies and assign who will own the risk item.
- At each subsequent status meeting, the risk(s) will be reviewed until the risk(s) can be closed.

Action Items

Action items are unplanned tasks that occur during a project that are too small to be added to the schedule. These items must be within the scope of the project and are often tasks that support scheduled tasks, issue resolution, risk management, or some other aspect of the project. The action item log is created and maintained as part of the project tracking log.

Action items will be managed in the following manner:

- During status meetings, any stakeholder can raise an action item for discussion.
- The Project team will discuss the action item and determine if it warrants being monitored in the action item log.
- The project manager will enter the item in the log.
- The team will set the priority for the action item (high/medium/low), assign an action item owner, and set a planned completion date.
- At each subsequent status meeting, the action item(s) will be reviewed until they can be closed.

Issue Management

An issue is defined as a current situation or event that must be resolved to avoid adverse impact to the project. Issues can originate from a risk that has materialized. DEO will document all issues that are brought up in meetings.

When issues arise, they need to be resolved in a disciplined manner in order to maintain the quality of the work products and control the schedule and costs. The issue resolution process verifies differences, questions, and unplanned requests are defined properly, escalated for management attention, and resolved quickly and efficiently.

The issue resolution process is intended to handle technical problems, requirements, or issues/conflicts, as well as to address process, organizational, and operational issues of the engagement.

Issues will be managed in the following manner:

- During status meetings, any stakeholder can raise a potential issue for discussion.
- The Project team will discuss the potential issue and determine if the item is indeed an issue.
- If the team determines the item is an issue, the project manager will enter it in the issue log.
- The team will discuss resolution steps, assign who will own the issue item, and set a target date for resolution.

• At each subsequent status meeting, the issue(s) will be reviewed until they can be closed.

Decisions

Decisions are leadership answers to questions that arise during the project. The decision log is created and maintained as part of the project tracking log.

Decisions will be managed in the following manner:

- During status meetings, any stakeholder can raise a question that requires a decision.
- If the team determines a decision needs to be made, the project manager will enter it in the decision log.
- The team will discuss the impact to the project, assign a decision maker, and set a date for when the decision is needed.
- At each subsequent status meeting, the decision item(s) will be reviewed until they can be closed.

Change Control

It is possible that the project will encounter some degree of scope or schedule change. Change control ensures that all requests for change are considered in light of the project goals and objectives and are prioritized accordingly.

The project team will employ strict control over project scope changes throughout the life of the project. The change control process will empower the project sponsor to review, decline, postpone, or authorize and prioritize requests for change. Requested changes are evaluated and a determination made on how it impacts scope, time, and cost. If there are impacts to overall project cost or final project delivery date, a formal change order will be initiated. All other changes will be handled using the project change control process.

The change control log is used to track all change requests during the project. As a change request is submitted, the change control log will be updated with a description and ongoing progress updates until a final resolution is determined.

Changes will be managed in the following manner:

- During status meetings, any stakeholder can raise a potential change to the project's scope, cost, and/or schedule.
- If the team determines a change needs to be made, the project manager will enter it in the change control log and create a formal change request.
- The team will prioritize the change, assign an owner and due date, and describe the impact to the project.
- At each subsequent status meeting, the change orders will be reviewed until they can be closed. No change order will be closed without agreement and sign-off from project sponsors.

Schedule Management

Schedule management consists of the following three areas: schedule development, schedule administration, and schedule change control.

Schedule Development

Schedule development is the process of taking the work breakdown structure (WBS) and breaking it down into activities and tasks that can be assigned and managed. Tasks that are dependent on others are linked. Work efforts and resources are assigned to each task. Once the draft is complete and correct, the schedule will be baselined so that any future changes can be tracked.

The project schedule is the definitive source of project activity, dates, and assignment information. A high-level schedule is provided below. Prior to project initiation, a resource-loaded Microsoft Project Schedule will be generated with milestones and task durations.

Schedule Administration

The schedule will be kept up to date weekly. Task progress and percent completion will be input into the schedule. Variances between planned and actual progress will be managed with particular attention to the critical path. Each week the Project Manager will evaluate the baselined schedule against current progress, identifying the following at a minimum:

- Overdue tasks and computation of the percentage of late tasks related to total tasks to date (number of overdue tasks divided by number of total tasks).
- Overall task completion trending towards an overall project variance equal to or greater than 10%.

The Project Manager will communicate the variance explanation to the project's key stakeholders. This information will be used as input into the weekly status reporting. Any variance where the critical path is significantly behind will automatically result in a red status on the weekly status report.

Corrective actions will be developed as needed to resolve schedule variances. Schedule management techniques of crashing, fast-tracking, and compression will be considered as will other solutions like resource shifting or work rescheduling. Schedule forecasting will be used to look beyond the current status so that, to every extent possible, corrective actions can be applied before there are schedule variances.

Schedule Changes

Once the schedule has been developed, approved, and baselined any significant changes will have to be approved through the change control process. All other schedule changes can be made at the discretion of project leadership and will be reported and discussed with the weekly status report.

Procurement Management

The Procurement Management Plan seeks to outline how the project will procure resources necessary to complete the project objectives. It defines the procurement methodology for this project, lays out the process for managing procurement throughout the life of the project, and will be updated if project needs change. This plan identifies and defines the goods and services to be

procured, the types of contracts to be used in support of this project, the contract approval process, and the decision criteria. The importance of coordinating the procurement activities, establishing firm contract deliverables, and metrics in measuring procurement activities is included in the following subsections.

Procurement Management Approach

The DEO Purchasing Office and any vendors contracted for procurement assistance will provide oversight and management along with the Project Manager for all procurement activities under this project. The Project Manager will work with the project team to identify all items to be procured for the successful completion of the project. The Department Strategic Planning Office (SPO) will then review any procurement requests prior to approving the development of procurement documentation.

Procurement Definition

The following table will be completed to record any procurement goods and/or services determined to be essential for any RA Modernization project's completion and success. The Project Manager and/or SPO must approve any procurement before inclusion in this table.

Procurement	Description	Justification	Needed By

Cost Management

The tables below will be completed and used to define and track project costs during each specific RA Modernization Project.

	Cost Management Plan				
Category	Description	Frequency	Deliverable	Cost	

Column	Definition
Category	Type of expense
Description	Description of expense
Frequency	Describe whether the expense is annual or recurring or a onetime expense
Deliverable	List the deliverable associated with the expense
Cost	List the total expense in dollars e.g. \$0.00

Staffing Management

The purpose of this section is to outline how the project is to manage staffing requirements and resource tasks appropriately. This project plans to procure additional staffing through "Staff Augmentation" contracts. The needs for each individual project have been estimated before the project and will be refined during requirements gathering and procurement of services.

Quality Management

Quality Management details the processes to ensure quality services and deliverables. DEO will use disciplined processes and inspections to confirm quality throughout the life of the project. These inspections are performed at key points in the creation and review of documents and confirmation of the value of services the Project Team provides. Quality Management includes two components, Deliverable Quality Control and Services Quality. The purpose of this section is to provide instructions on these processes. DEO commits to the highest quality in project execution and project team members' performance. To achieve a positive outcome, these processes will be carried out, so expectations are understood, aligned, and met.

VI. Business Process Organizational Change Management Plan

This project intends to improve the delivery, execution, security, or convenience of DEO's lines of business through the implementation of modern processes and tools based on industry best practices and frameworks.

The project team aims to maximize communication, engagement, adoption, and performance of these new processes, roles, and responsibilities through a combination of tools, templates, and techniques such as:

- Stakeholder identification and engagement plans
- Process identification and improvement plans
- Educational assessment and training plans
- Change risk assessment
- Change Advocate networks
- Change Management
- Business Relationship Management
- IT Service Management

VII. Project Risk Management Plan

Identified in above Project Management Approach section.

Risk Description/Impact	Probability of Occurrence (high, medium, low)	Risk Tolerance (high, medium, low)	Mitigation Strategy	Assigned Owner
Hurricane impacting the state delays the schedule	Low	High	Adjust schedule accordingly	PM
Necessary tools, hardware, or materials need to be procured for the successful completion of the project.	Medium	Medium	Identify needs early on and involve management and budget staff throughout engagement	PM
Insufficient knowledge transfer of new process	Medium	Medium	Involve impacted staff throughout engagement to increase participation and knowledge of new processes	РМ

VIII. Capacity Plan

Projected requirements are expected to decrease significantly due to the significant capacity added as a result of COVID. Once the claim volume starts to go down as the claims volume decreases, capacity can be reduced. Also moving to an auto-scaling configuration will additionally reduce needed capacity.



OPERATIONAL WORK PLAN FOR RULES ENGINE

FLORIDA DEPARTMENT OF ECONOMIC DIVISION OF INFORMATION TECHNOLOGY AND DIVISION OF WORKFORCE SERVICES

FISCAL YEAR 2021-2022 QUARTER 3 Prepared on 03/30/2022

TABLE OF CONTENTS

I. 1	PROJECT CHARTER	.3
A.	SCOPE STATEMENT	. 3
В.	PROJECT OBJECTIVES AND BUSINESS BENEFITS	. 3
C.	Critical Success Factors	. 3
D.	Key Dates	. 3
E.	MAJOR DELIVERABLES	. 4
F.	MAJOR MILESTONES	
G.	Key Stakeholders	
H.	SIGNIFICANT PROJECT ASSUMPTIONS AND CONSTRAINTS	. 4
II.	WORK BREAKDOWN STRUCTURE	. 5
III.	RESOURCE LOADED PROJECT SCHEDULE	. 5
IV.	PROJECT ORGANIZATION AND METHODOLOGY	. 5
A.	PROJECT ORGANIZATIONAL CHART	. 6
T		7
Β.	PROJECT ROLES AND RESPONSIBILITIES	. /
В. С.	PROJECT ROLES AND RESPONSIBILITIES PROJECT MANAGEMENT METHODOLOGY	
C.		. 8

SECTION 1 — OVERALL PROJECT PLAN

I. Project Charter

As a part of the Reemployment Assistance (RA) Modernization Program, a Rules Engine product is being procured to move business systems rules. The Rules Engine project will move business rules from the existing Reemployment Assistance Claims and Benefits Information System into a user-visible and user-maintainable business rules engine. This will allow both maintaining and developing business rules without requiring code changes and subsequent deployments.

A. Scope Statement

In Scope

- Procure a business rules engine product.
- Inventory and identify a subset of business rules to validate suitability.
- Migrate the selected subset of business rules implemented in the System to the business rules engine.
- Perform regression testing to ensure the rules have migrated successfully.
- Complete documentation for technical debt for remaining rules.
- Utilize the business rules engine for all remaining modernization efforts.

Out of Scope

• Complete the integration of the remaining business system rules into the Rules Engine product.

B. Project Objectives and Business Benefits

Project Objective	Business Benefit
Reduce development effort	Effort required to establish and maintain the
	System will be reduced.
Consolidate a subset of business	Rules will be more readily accessible to facilitate
rules into the business rules engine	both auditing and troubleshooting.

C. Critical Success Factors

- Timely and high-quality achievement of major milestones/deliverables.
- Ability for remaining modernization efforts to utilize the business rules engine for their continued efforts.

D. Key Dates

Key DateImportance and Relevance to the Project	
01/11/2022	2022 Legislative Session begins
03/11/2022	2022 Legislative Session ends

E. Major Deliverables

Major Deliverable	Deliverable Description	
Project Charter	Complete and submit a detailed project charter to	
	DEO.	
Project Management Plan	Complete and submit a detailed project management	
	plan to DEO.	
Weekly Status Meetings	Host weekly status meeting with DEO project team.	
Identification of Business	Project team identifies business systems rules for	
System Rules	implementation into the Business Rules Engine.	
	Remaining rules will be addressed as part of	
	continuous modernization.	
Procurement of Rules Engine	Procurement of a Business Rules Engine product.	
Communication and Training	Communication of process documentation and	
	workflows to all stakeholders.	

F. Major Milestones

Major Milestone	Milestone Description	
Procurement of Business Rules Engine	Procure Business Rules Engine product to	
	use for business systems rules	
Identification and prioritization of	In progress	
business systems rules		
Execution Phase	Not started	
Monitor and Controlling Phase	In progress	

G. Key Stakeholders

Key Stakeholder	Project Interest
Adrienne Johnston	Deputy Secretary, Workforce Services
Ed Wynn	Chief Information Officer
Wendy Castle	Program Owner
Paul Forrester	Program Owner
Alvin Sellars	Project Sponsor & Project Owner

H. Significant Project Assumptions and Constraints

Project Assumptions

- 1. System documentation detailing current business rules are readily available and accessible.
- 2. Technical support resources will be available as needed, to support the project as needed.

Project Constraints

1. Limited time and capacity of individuals assigned to assist and test the product.

II. Work Breakdown Structure

Task	Duration	Start	End
Procurement	36	3/7/2022	4/11/2022
Procure Rules Engine Product	36	3/7/2022	4/11/2022
Rule Identification	60	2/8/2022	4/8/2022
Document Rules	52	2/8/2022	3/31/2022
Prioritize and Format Rules	4	4/5/2022	4/8/2022
Access Management	8	4/11/2022	4/18/2022
Determine system roles and access management	3	4/11/2022	4/13/2022
Document access structure	5	4/14/2022	4/18/2022
Process Documenation	50	4/11/2022	5/30/2022
Update use cases	50	4/11/2022	5/30/2022
Create technical documenation	50	4/11/2022	5/30/2022
Testing	50	4/11/2022	5/30/2022
Develop test scripts	15	4/11/2022	4/25/2022
Develop dev environment	7	4/11/2022	4/17/2022
Integrate rules into dev environment	8	4/18/2022	4/25/2022
Test in dev environment	14	4/26/2022	5/9/2022
Migrate rules into Pre-prod environment	6	5/10/2022	5/15/2022
Test	15	5/16/2022	5/30/2022
Training	41	5/31/2022	7/10/2022
Document system structure and roles	41	5/31/2022	7/10/2022
Train users	41	5/31/2022	7/10/2022
Implementation	41	5/31/2022	7/10/2022
Create initial release plan	11	5/31/2022	6/10/2022
Migrate rules into product	11	6/10/2022	6/20/2022
Test from actual rules engine into test environment	20	6/21/2022	7/10/2022
Close-Out	21	7/11/2022	7/31/2022

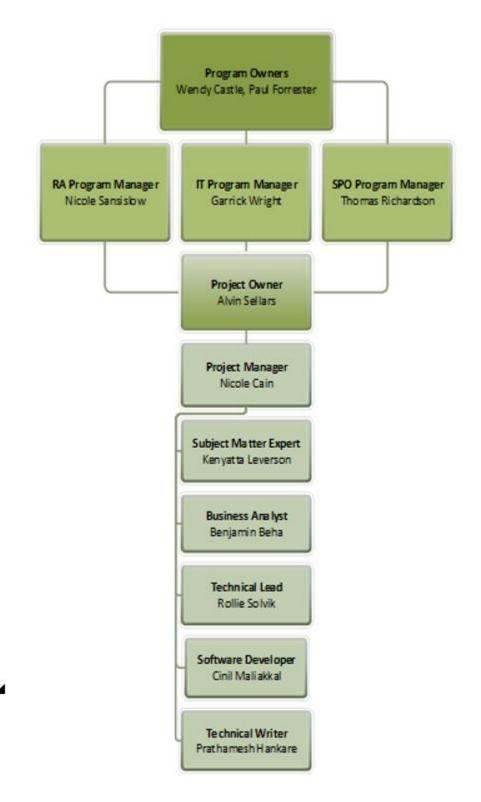
III. Resource Loaded Project Schedule

The Business Rules Engine project is dependent on the procurement of a Rules Engine product, which will be facilitated by the System and Software Integration project vendor. The project will work closely with the SSI vendor to determine the best product for use.

There are four technical team members assigned to this project, along with one subject manager expert, and one project manager.

IV. Project Organization and Methodology

Project Organizational Chart



I.	Project Roles a	nd Responsibilities
----	------------------------	---------------------

Project Role	Resource Name	Responsibility	
Executive Sponsor	Adrienne Johnston	Provide guidance on overall strategic direction	
CIO	Ed Wynn	 Provide guidance on overall strategic direction Advise the Strategic Planning Office (SPO) and project manager of risks that may impact the project Facilitate resolution of significant issues in the project Review and sign off on key milestones 	
Business Lead	Alvin Sellars	 Ensure project aligns with department strategy Responsible for making final decisions for project changes and closure Primary point of contact Review and approve deliverables Review and approve RFCs 	
Project Manager	Nicole Cain	 Manage all aspects of the project and ensure compliance with PMP Monitor project progress and schedule adherence Complete all documents related to the project Identify and manage risks according to the PMP 	
Subject Matter Expert	Kenyatta Leverson	 Contribute subject matter expertise Complete assigned project tasks in accordance with the project schedule Identify risks and issues to the Project Manager Lead Business Unit testing 	

Technical Team	Roland Solvik	Creating requirements		
		Creating system documentation		
	Prathamesh Hankare	• Guides the technical development of the		
Benjamin Beha		 product and overseeing the design Review deliverables and project 		
	Cinil Maliakkal	Review and approve deliverables		
		• Responsible for the design and		
		integration of the system rules into the		
		product		
Organizational	Amanda Street	Advisory role, providing guidance on		
Change		organizational change		
Management				
Manager				
Program Managers	Thomas Richardson	Monitor project progress		
		• Provide guidance and support to project		
	Garrick Wright	manager and project team members		
		Provide allocation of resources		
	Nicole Sanislow			

J. Project Management Methodology

DEO will use a project management methodology in compliance with project standard rule 60GG-2 F.A.C., product requirements, and DEO experience with similar engagements. Predictability, accountability, and flexibility are key elements that must be embraced by the overall project management approach to ensure DEO's satisfaction and project success. Successful project management must include active and visible leadership, multiple controls and checkpoints with measurable outcomes, and engagement with all stakeholders. DEO believes strong project management is critical throughout the life of any successful project.

For this project, DEO's project management will include the following specific elements, in addition to our standard methodology:

- The project management team will advise leadership on areas of concern and will propose solutions to mitigate risk.
- Vendors will respond to inquiries or requests from DEO within one business day from receipt.
- In the case where additional time is needed for a task, vendors will provide an estimate, which must be approved by the DEO Project Manager.

- At the end of the contract, vendors will provide final copies of all report sin electronic format for archive purposes.
- DEO's project management approach will utilize the technical skills, tools, and techniques needed to succeed, as well as the dedication to accountability, resource commitment, and organizational focus. Project success will be the result of active communication among all individuals, understanding everyone's role in the project, and clear delineation of responsibilities.

DEO believes successful project management hinges on the following:

- Clearly established project goals and requirements
- Ongoing assessment of quality against established standards
- Constant measurement of success against established deliverables and milestones
- Personal presence and commitment of key project leadership
- Proactive identification and communication

V. Business Process Organizational Change Management Plan

This project intends to move System business rules into a business rules engine, that can be maintained by internal staff. The implementation of this business rules engine will reduce the need for subsequent system releases and downtime. In order to initiate this change, this project will follow the organizational change processes outlined in the RA Modernization Program Organizational Change Management Plan, which is in the RA Modernization Program Library Central Repository.

The role of the Organizational Change Management Plan (OCM) within the Rules Engine project is to assist in planning for and managing the people side of the project. OCM focuses on identifying, preparing, and managing a wide array of internal and external stakeholders, employees, and customers that will be impacted by the new solution. It is useful for those stakeholders to be informed, prepared, trained, and ready to participate in a successful implementation. It is beneficial for employees to adopt new skills and develop new capabilities and to value and appreciate the features that the new technology offers.

VI. Project Risk Management Plan

This project will follow the <u>Risk Management Plan</u>, captured within the Reemployment Assistance Program Management Plan. The Reemployment Assistance Modernization Program team follows a standard method for logging and categorizing issues, researching solutions, and communicating options and final recommendations. Project team members should actively contribute, as it is critical to timely decisions and moving past roadblocks. The buy-in of the project team, key team members and technical staff is critical to the success and ensures that he project team delivers a product in line with the project goals.

Key activities of the risk management process include:

- **Risk Identification** Identifying risks that could potentially impact the project.
- Risk Analysis Prioritize risks and assess the probability and consequence of the risk.
- Risk Response Planning Prepare action plans to enhance opportunities or minimize threats to the program.
- Risk Monitoring Execute action plans and evaluate their effectiveness, tracking, and reviewing residual risks and identifying new risks.

Risk Description/Impact	Probability of Occurrence (high, medium, low)	Risk Tolerance (high, medium, low)	Mitigation Strategy	Assigned Owner
Hurricane impacting the state delays the schedule	Low	High	Adjust schedule accordingly	PM
Necessary tools, hardware, or materials need to be procured for the successful completion of the project.	Medium	Medium	Identify needs early on and involve management and budget staff throughout engagement	РМ
Insufficient knowledge transfer of new process	Medium	Medium	Involve impacted staff throughout engagement to increase participation and knowledge of new processes	РМ



OPERATIONAL WORK PLAN FOR REPORTING

FLORIDA DEPARTMENT OF ECONOMIC OPPORTUNITY DIVISION OF INFORMATION TECHNOLOGY AND DIVISION OF WORKFORCE SERVICES

FISCAL YEAR 2021-2022 QUARTER 3 Prepared on 04/04/2022

TABLE OF CONTENTS

SECTION 1 — OVERALL PROJECT PLAN	[

I.	PROJECT CHARTER	
A.	. SCOPE STATEMENT	
B.	. PROJECT OBJECTIVES AND BUSINESS BENEFITS	3
C.	. CRITICAL SUCCESS FACTORS	3
D.	. Key Dates	4
E.	. MAJOR DELIVERABLES	6
F.		
G		
H.	. SIGNIFICANT PROJECT ASSUMPTIONS AND CONSTRAINTS	
II.	WORK BREAKDOWN STRUCTURE	8
III.	RESOURCE LOADED PROJECT SCHEDULE	8
III. IV.		
		9
IV.	PROJECT SPENDING PLAN PROJECT ORGANIZATION AND METHODOLOGY	9 10
IV. V.	 PROJECT SPENDING PLAN PROJECT ORGANIZATION AND METHODOLOGY PROJECT ORGANIZATIONAL CHART PROJECT ROLES AND RESPONSIBILITIES. 	
IV. V. A.	PROJECT SPENDING PLAN PROJECT ORGANIZATION AND METHODOLOGY PROJECT ORGANIZATIONAL CHART	
IV. V. A.	 PROJECT SPENDING PLAN PROJECT ORGANIZATION AND METHODOLOGY PROJECT ORGANIZATIONAL CHART PROJECT ROLES AND RESPONSIBILITIES PROJECT MANAGEMENT METHODOLOGY 	9 10 10 10 10 12
IV. V. B. C.	 PROJECT SPENDING PLAN PROJECT ORGANIZATION AND METHODOLOGY PROJECT ORGANIZATIONAL CHART PROJECT ROLES AND RESPONSIBILITIES. PROJECT MANAGEMENT METHODOLOGY BUSINESS PROCESS ORGANIZATIONAL CHANGE MANAGEMENT PLAN 	

SECTION 1 – OVERALL PROJECT PLAN

I. Project Charter

A. Scope Statement

The Information Technology Data Architecture Team (RAD), in collaboration with the Reemployment Assistance (RA) program, is transitioning 39 active US Department of Labor (USDOL) Education and Training (ETA) Reports from the Reemployment Assistance Claims and Benefits Information System (System) Application Database to the Department of Economic Opportunity (DEO) Data Warehouse.

Project scope also includes the running of back/missing reports that have not yet been submitted but are required by USDOL.

Project includes business validation of all reports to complete by 12/31/2022.

Completing this project benefits IT and RA. It:

- 1. Facilitates DEO's Cloud Initiative Program which moves the System Application to the cloud
- 2. Removes report processing from a transactional system designed to support claimants (System), to an analytical system designed for efficient staff Unemployment Compensation analysis and reporting (DEO Data Warehouse).
- 3. Puts DEO in compliance with USDOL; and
- 4. Develops all the required reports that correlate to federal programs launched in during the pandemic, some of which affect the RA program's funding.

B. Project Objectives and Business Benefits

Project Objective	Business Benefit
Facilitates DEO's Cloud Initiative Program	Achieves State of Florida requirement for state
which moves the System Application to the	agencies to move applications to the cloud
cloud	
Frees up resources in System to better serve	Reports can be run timely and/or as needed
claimants by removing report processing to	without interrupting the availability or
a more appropriately designed source	performance of the System
Puts DEO in compliance with USDOL by	Enables DEO to provide USDOL supporting
submitting missing pandemic reports that	information for administrative costs incurred
may affect funding.	while providing services to Florida claimants
	and employers during the COVID pandemic.

C. Critical Success Factors

• 39 ETA Reports published to RA via the DEO Data Warehouse by 12/31/2022 including running of reports according to the their regularly scheduled weekly, monthly, quarterly, or annual schedule.

- All missing pandemic reports provided to RA for validation and issues corrected as requested by 12/31/2022
- 39 Reports submitted to USDOL from data reported to RA in the DEO Data Warehouse
- Related USDOL Report batches stopped and retired from the System.
- Reports no longer required by USDOL retired from the System.

D. Key Dates

Key Date	Importance and Relevance to the Project
04/30/2021	Project Start – Approval received after Proof of Concept
06/10/2021	RA Reports Enhancement Kick-Off Meeting – Identified:
	1. IT & RA PM Assignment
	2. Roles and Responsibilities Assignments – Identification of
	Project Sponsors, Project Owners, Subject Matter Experts
	3. Confirmation of Scope and Report Priority
	4. Project Sponsor Meeting Schedule
	5. Sprint/Scrum Methodology and Cadence for Status Reporting
	6. Confirmation of Project Timeline
	7. Elevation Process for Risks, Issues, Change Requests requiring
	Sponsor Approval, Requirements requests to USDOL
06/10/2021	First pandemic report released (ETA 5159 PEUC)
08/26/2021	First pandemic back reports accepted by USDOL ETA 5159 PEUC
	– May 2020 through July 2021
10/22/2021	ETA 5130 pandemic report released, and back reports sent to
	USDOL
	ETA 902 PUA pandemic report released, and back reports sent to
	USDOL
	Weekly DARIS DUA report released
	Reports removed from scope:
	• ETA 9161 Regular
	• ETA 9161 Extended Benefits (EB)
	• ETA 2112 Regular
	• ETA 8401 Regular
	• ETA 8403 Regular
	• ETA 8405 Regular
	• ETA 8413 Regular
	• ETA 8414 Regular
Fri 10/15/21	ETA 5159 Regular (ar5159) Monthly
Thu 9/2/21	ETA 5159 PEUC (ap5159) Monthly
Fri 11/19/21	ETA 5159 Workshare (aw5159) Monthly
Tue 11/2/21	ETA 218 PEUC (ap218) Quarterly
Fri 10/22/21	ETA 5130 PEUC (ap5130) Monthly
Thu 11/18/21	ETA 902 Regular (ar902) Monthly
Mon 10/4/21	Weekly DARIS Report Weekly
Wed 11/17/21	ETA 5130 Regular (ar5130) Monthly

Key Date	Importance and Relevance to the Project
Wed 11/17/21	ETA 5130 Extended Benefits (EB) (ae5130) Monthly
Thu 11/4/21	ETA 207 PEUC (ap207) Quarterly
Wed 11/17/21	ETA 207 Regular (ar207) Quarterly
Wed 11/17/21	ETA 207 Extended Benefits (EB) (ae207) Quarterly
Fri 12/3/21	ETA 218 Regular (ar218) Quarterly
Wed 11/17/21	ETA 218 Extended Benefits (EB) (ae218) Quarterly
Fri 11/19/21	ETA 5159 Extended Benefits (EB) (ae5159) Monthly
Fri 10/22/21	ETA 902 PUA (ap902) UPDATED Monthly
Fri 02/25/22	Reports removed from scope:
	• ETA 581 Quarterly (data comes from an email from DOR, not
	from the System)
	• ETA 9048 Quarterly (data comes from One Stop, not from the
	System)
	• ETA 9056 Quarterly (Audit report that requires the person
	auditing to pick through the queues to find samples to submit
	for audit in a form completed manually)
	• ETA 9057 Quarterly (Output of the System is not the end result
	of the report, it provides the user a list of claim IDs, etc. to look
	up in the System so they can review them and enter results
	back into the System – out of scope for a Data Warehouse)
Mon 02/28/22	ETA 227 PEUC (ap227) Quarterly
Fri 04/01/22*	ETA 227 Regular (ar227) Quarterly
Thu 3/24/22*	ETA 227 MEUC (am227) Quarterly
Wed 03/18/22*	ETA 902 MEUC (am902) Monthly
Thu 04/22/22*	ETA 227 FPUC (af227) Quarterly
Fri 04/08/22	ETA 191 Regular (ar191) Quarterly
Fri 04/01/22	ETA 538 Regular (ar538) Weekly
Wed 3/09/22	ETA 9050 Regular (ar9050) Monthly
Fri 3/11/22	ETA 9050 Partial (Except Workshare) (ar9050p) Monthly
Tue 03/22/22	ETA 9050 Workshare (ar9050) Monthly
Fri 04/08/22	ETA 9052 Regular (ar9052) Monthly
Fri 04/08/22	ETA 9051 Regular (ar9051) Monthly
Fri 04/08/22	ETA 9051 Partial (Except Workshare) (ar9051p) Monthly
Fri 04/08/22	ETA 9051 Workshare (aw9051) Monthly
Thu 04/28/22	ETA 203 Regular (ar203) Monthly
Tue 05/10/22	ETA 9054 Regular (Lower Authority) (ar9054L) Monthly
Fri 05/20/22	ETA 9055 Regular (Lower Authority) (ar9055L) Monthly
Mon 06/06/22	ETA 9016 Regular (Quarterly)
Mon 06/20/22	ETA 586 Regular (ar586) Quarterly
Tue 07/05/22	ETA 9128 Regular (ar9128) Monthly
Thu 07/18/22	ETA 9129 Regular (ar9129) Quarterly
Thu 09/15/22	ETA 9049 Regular (ar9049) (Quarterly)

Key Date	Importance and Relevance to the Project
Thu 09/29/22	ETA 539 Regular (ar539) Weekly
Tue 09/06/22	Remove Reports from the System (*Process continues until all 39
	reports' warranties have ended and are removed)
Thu 06/30/22	Transition to Operations
*Now miles massive	ad from USDOL (LUDI 20.21, 02/07/2022 Diankat Waiyang awaiting

*New rules received from USDOL (UIPL 20-21: 02/07/2022 – Blanket Waivers – awaiting requirements from RA/System Development)

E. Major Deliverables

Major Deliverables/ Reports	Deliverable Description
ETA 5159 PEUC (Pandemic Emergency Unemployment Compensation)	Claims and Payment Activities (PEUC)
ETA 218 PEUC	Monetary Determinations and Benefit Years/Duration (PEUC)
ETA 5159 Regular	Claims and Payment Activities Regular
ETA 5159 Workshare (Part-Time Workers)	Claims and Payment Activities Workshare
ETA 5130 PEUC	Benefit Appeals (PEUC)
ETA 902 DUA Regular	Disaster Unemployment Assistance Report for FEMA Announced Storms
Weekly DARIS	Like DUA Regular except includes cost information, sent to FEMA via USDOL
ETA 5130 Regular	Benefit Appeals Regular
ETA 5130 Extended Benefits (EB)	Benefit Appeals Extended Benefits
ETA 207 PEUC	Nonmonetary Determinations (PEUC)
ETA 207 Regular	Nonmonetary Determinations-Regular
ETA 207 Extended Benefits (EB)	Nonmonetary Determinations-Extended Benefits
ETA 218 Regular	Monetary Determinations and Benefit Years/Duration Regular
ETA 218 Extended Benefits (EB)	Monetary Determinations and Benefit Years/Duration Regular
ETA 5159 Extended Benefits (EB)	Claims and Payment Activities Extended Benefits
ETA 902 PUA (Pandemic	Disaster Unemployment Assistance for the
Unemployment Assistance program)	PUA program
ETA 227 PEUC	Overpayments Causes, Methods of Detection, Recovery/Reconciliation, Criminal/Civil Actions and Benefit Aging (PEUC)
ETA 227 Regular	Overpayments Causes, Methods of Detection, Recovery/Reconciliation, Criminal/Civil Actions and Benefit Aging

Major Deliverables/ Reports	Deliverable Description
	Regular
ETA 227 MEUC (Multi-wage Earner Unemployment Assistance)	Overpayments Causes, Methods of Detection, Recovery/Reconciliation, Criminal/Civil Actions and Benefit Aging
ETA 902 MEUC	DUA MEUC
ETA 227 (FPUC) (Federal Pandemic Unemployment Assistance)	Overpayments Causes, Methods of Detection, Recovery/Reconciliation, Criminal/Civil Actions and Benefit Aging (FPUC)
ETA 191 Regular (Page 1)	STATEMENT OF EXPENDITURES & FINANCIAL ADJUSTMENTS OF FEDERAL FUNDS FOR UCFE-UCX Page 1
ETA 191 Regular (Page 2)	STATEMENT OF EXPENDITURES & FINANCIAL ADJUSTMENTS OF FEDERAL FUNDS FOR UCFE-UCX Page 2
ETA 538 Regular	Advance Initial and Continued Claims
ETA 9050 Regular	Time Lapse for All First Payments Except Workshare
ETA 9050 Partial (Except Workshare)	TIME LAPSE OF PARTIAL/PART TOTAL FIRST PAYMENTS
ETA 9050 Workshare	FIRST PAYMENT TIME LAPSE (WORKSHARE)
ETA 9052 Regular	Nonmonetary Determination Time Lapse, Detection Date
ETA 9051 Regular	Continued Weeks Compensated Time Lapse
ETA 9051 Partial (Except Workshare)	Continued Weeks Compensated Time Lapse, Partial Excluding Workshare
ETA 9051 Workshare	Continued Weeks Compensated Time Lapse, Workshare
ETA 203 Regular	Characteristics of the Insured Unemployed
ETA 9054 (Lower Authority)	Lower Authority Appeals Time Lapse
ETA 9055 Lower Authority	Lower Authority Appeals Case Aging
ETA 9016 Regular	Alien Claims Activities
ETA 586 Regular	Interstate Arrangement for Combining Employment and Wages
ETA 9128 Regular	Reemployment Services and Eligibility Assessment Outcome
ETA 9129 Regular	Reemployment Services and Eligibility Assessment Outcome

Major Deliverables/ Reports	Deliverable Description
ETA 9049 Regular	Worker Profiling and Reemployment Services Outcomes
ETA 539 Regular	Claims and Payment Activities

F. Major Milestones

Please See D. Key Dates

G. Key Stakeholders

Key Stakeholder	Project Interest
Adrienne Johnston	Deputy Secretary, Workforce Services – Represents the
	needs of Reemployment Assistance
Ed Wynn	Chief Information Officer - Represents the needs of IT
	and the Cloud Initiative, supports RA Information
	Technology needs.
Allyce Moriak	Chief Financial Officer
USDOL	Represents the Federal Unemployment Program

H. Significant Project Assumptions and Constraints Project Assumptions

1. The team will transition operational maintenance of reports to the existing Reporting Team who are familiar with supporting ETA reports but are not familiar with how a data warehouse works. The transition will include the necessary data warehouse training.

Project Constraints

1. The 4 pandemic reports noted (*) in the Key Dates section are dependent on System changes due to the new USDOL UIPL 20-21: 02/07/2022 – Blanket Waivers rule change (opportunity). Phase 1 of this change has an estimated completion of late May with additional phases planned. Therefore, completion dates for these reports are TBD after Connect development is completed.

II. Work Breakdown Structure

Due to the nature of the RA Reports Enhancement project, the Work Breakdown Structure is exactly as listed in Section E. Major Deliverables.

III. Resource Loaded Project Schedule

As with the Major Deliverables in Section E and the Work Breakdown Structure in II., the project schedule is made up of tasks named as the reports are named.

The Project Team consists of four full time Data Architect contractors, one Business Analyst, a part time QA Tester, a part time Architect Lead contractor, a part time DBA contractor and a part time Project Manager/QA Tester.

The team is following the Agile development methodology using Scrum, and sprints are two weeks each with at least one report delivered in each sprint. Reports vary in size, but none are expected to exceed more than four sprints (eight weeks).

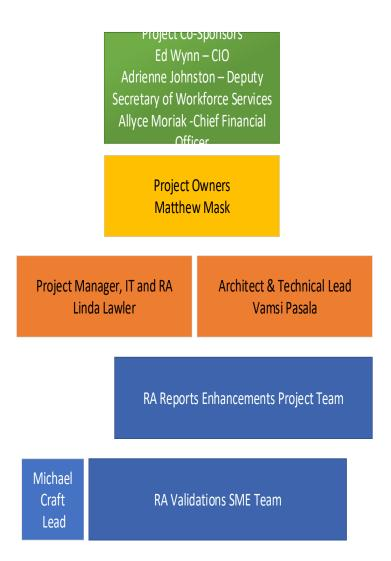
The effort of RA to validate reports and submit to USDOL is tracked separately from this delivery schedule since moving reports to the data warehouse is not dependent on business validation from a technical point of view.

IV. Project Spending Plan

Complete the project spending plan Excel worksheet and include the file as part of the OWP. Explain in this section the details provided in the spending plan.

V. Project Organization and Methodology

A. Project Organizational Chart



B. Project Roles and Responsibilities

Role	Responsibilities
Project Sponsors Adrienne Johnston Ed Wynn Allyce Moriak	 Secures spending authority Ensures sustained buy-in from senior management and executive leadership Monitors project progress and assumes all project/program risk Removes barriers and assists in resolving escalated

	 conflicts Ensures project benefits are realized and risks are appropriately addressed
Project Owners Matthew Mask (WSER)	 Represents the interests of the stakeholders to the DW Team Monitors project progress Approves project definition Approves plans and schedules Validates project deliverables meet expectations Tracks project benefit recognition, risk retention and mitigation activities Acts as liaison between teams and Management for issue escalation and resolution
Lead Project Manager Linda Lawler	 Ensures project team completes project on time and within budget Develops project artifacts as required by the State of Florida Monitors performance of project tasks Secures and documents acceptance of project deliverables Communicates project status Resolves issues and/or escalates issues as necessary with Project Owner(s) Controls project scope and acquires necessary approvals for changes Integrates partner business unit's work efforts within the project
Architect and Technical Lead Vamsi Pasala	 Responsible for assisting the team in finding solutions to issues elevated to him Is available to project sponsors for technical questions regarding direction of the project and any dependencies/impacts of other projects Assists the PM in coordinating additional technical resources/SMEs if necessary, for the team.
RA Validations Lead Michael Craft	 Works with the PM to provide appropriate skilled resources for validating ETA reports Reviews and approves report requirements with the BA and RA staff before report development begins Provides access to staff members who enter ETA reports into the USDOL system for requirements Attends report demonstrations when scheduled Provides staff for RA User Acceptance Testing of

reports.

C. Project Management Methodology

DEO will use a project management methodology in compliance with project management standard rule 60GG-2 F.A.C., project requirements and DEO experience with similar engagements. Predictability, accountability, and flexibility are key elements that must be embraced by the overall project management approach to ensure DEO's satisfaction and project success. Successful project management must include active and visible leadership, multiple controls and checkpoints with measurable outcomes, and engagement with all stakeholders. DEO believes strong project management is critical throughout the life of any successful project.

For this project, DEO's project management will include the following specific elements, in addition to our standard methodology:

- The project manager and technical lead will advise leadership on areas of concern and will propose solutions to mitigate risk.
- In the case where additional time is needed for a task that exceeds an additional sprint (2-weeks), the project manager will inform the technical lead and review possible alternatives before elevating to the Deputy CIO and project sponsors.
- The project manager will report progress in Weekly RA-IT PMO Project status meetings (Tuesdays at 3PM). This keeps other RA-IT project managers aware of possible resource sharing (SMEs) contention and project/operational work dependencies (batch processing, environments, etc.)
- DEO's project management approach will utilize the technical skills, tools, and techniques needed to succeed, as well as the dedication to accountability, resource commitment, and organizational focus. Project success will be the result of active communication among all individuals, understanding everyone's role in the project, and clear delineation of responsibilities.

DEO believes successful project management hinges on the following:

- Clearly established project goals and requirements
- Ongoing assessment of quality against established standards
- Constant measurement of success against established deliverables and milestones
- Personal presence and commitment of key project leadership
- Proactive identification and communication of risks and issues

VI. Business Process Organizational Change Management Plan

While an Organizational Change Manager has not been assigned to this project, the project manager routinely discusses business process changes with project sponsors since changes introduced by this project are limited to their business units. Changes to business process are usually developed by or with these resources.

Communications are sent as each report is transitioned from the System to the Data Warehouse, and project owners and sponsors are responsible for authorizing the addition or removal of staff regarding report access based on the staff member's assigned role and business unit.

Also, for external stakeholders, such as USDOL, the project team is not authorized to speak directly to them. Communications are handled by RA managers and RA executive management.

For changes that cause the removal of operational tasks, such as the retirement of report batches in the System, meetings are planned toward the end of the project to determine the best way to achieve this goal. Technology changes have an established change management process that also serves to communicate proposed changes to all areas that could be impacted. Batch changes will be submitted using this established process.

OPERATIONAL WORK PLAN	FY 2021-2022
Reporting	QUARTER 3

VII. Project Risk Management Plan

Risk Description/Impact	Probability of Occurrence (high, medium, low)	Risk Tolerance (high, medium, low)	Mitigation Strategy	Assigned Owner
1. Introduction of report changes by USDOL	Medium	High	Review USDOL UIPL with RA to determine if more than 1 sprint of additional work is required. If so, submit a change request to project sponsor for approval	PM, RA Lead
2. RA resources pulled due to a FEMA DUA	Low	Medium	The Reports Project Team will continue to develop reports if approved SRRs are available. RA validation process will be put on hold until resources are available	PM, RA Lead
3. There will not be a team available to transition reports to once the project is complete.	High	Medium	IT Application Development is aware and is working on a plan	Bureau Chief, Deputy Bureau Chief, RA-IT

VIII. Capacity Plan

Projects that involve the purchase/lease, configuration, and installation of significant computer hardware (more than 5% of project costs) should prepare a Capacity Plan. For purposes of capacity planning, computer hardware includes servers, storage, and network infrastructure. A template is available upon request, if the agency does not have an existing capacity planning tool.



OPERATIONAL WORK PLAN FOR SECURITY ARCHITECTURE REVIEW

DEPARTMENT OF ECONOMIC OPPORTUNITY DIVISION OF INFORMATION TECHNOLOGY AND DIVISION OF WORKFORCE SERVICES

FISCAL YEAR 2021-2022 QUARTER 3 PREPARED ON 3/28/2022

TABLE OF CONTENTS

<u>SECTION 1 — OVERALL PROJECT PLAN3</u>

I.	PROJECT CHARTER	
A.	. SCOPE STATEMENT	
B.	PROJECT OBJECTIVES AND BUSINESS BENEFITS	3
C.	CRITICAL SUCCESS FACTORS	4
D.	. Key Dates	4
E.	MAJOR DELIVERABLES	4
F.	MAJOR MILESTONES	4
G.		
H.	. SIGNIFICANT PROJECT ASSUMPTIONS AND CONSTRAINTS	5
II.	WORK BREAKDOWN STRUCTURE	5
III.	RESOURCE LOADED PROJECT SCHEDULE	6
III. IV.		
		6
IV.	PROJECT SPENDING PLAN PROJECT ORGANIZATION AND METHODOLOGY	6 6
IV. V.	PROJECT SPENDING PLAN Project Organization and Methodology Project Organizational Chart	6 6
IV. V. A.	PROJECT SPENDING PLAN PROJECT ORGANIZATION AND METHODOLOGY PROJECT ORGANIZATIONAL CHART PROJECT ROLES AND RESPONSIBILITIES	6 6 7
IV. V. A. B.	PROJECT SPENDING PLAN PROJECT ORGANIZATION AND METHODOLOGY PROJECT ORGANIZATIONAL CHART PROJECT ROLES AND RESPONSIBILITIES PROJECT MANAGEMENT METHODOLOGY	6 6 7 8
IV. V. A. B. C.	PROJECT SPENDING PLAN PROJECT ORGANIZATION AND METHODOLOGY PROJECT ORGANIZATIONAL CHART. PROJECT ROLES AND RESPONSIBILITIES. PROJECT MANAGEMENT METHODOLOGY BUSINESS PROCESS ORGANIZATIONAL CHANGE MANAGEMENT PLAN	

SECTION 1 — OVERALL PROJECT PLAN

I. Project Charter

The Security Architecture Services project includes the assessment and guidance to secure the architecture, operation, and maintenance of the Reemployment Assistance Claims and Benefits Information System (System), including business and technological components supporting the System, in the context of existing and proposed application modernization efforts. Existing application modernization efforts include application and architectural modifications, migration to cloud infrastructure, updated application development and deployment processes (continuous vulnerability management, DevSecOps, continuous integration and continuous delivery ("CI/CD") pipeline security, secure software development life cycle (SDLC), etc.), and implementation of identity and access management best practices.

A. Scope Statement

In Scope

- Procure services to assess, review, and consult on proposed application design, architecture, platform, tools, security controls, system hardening, access management, and secure development and operations practices. Services will produce documented guidance for implementation of controls, including a gap analysis, threat model, controls implementation road map, and skills analysis.
- Assessment of the security of the existing and proposed implementation of the Reemployment Assistance Claims and Benefits Information System
- Train staff, as necessary, to support execution of the roadmap.
- Execute roadmap/incorporate recommendations into DEO's migration, modernization, and process improvement efforts.

Out of Scope

• Penetration testing of the DEO network.

Project Objective	Business Benefit	
Improve Security	A more secure IT system that can withstand	
	cyber-attacks that can halt DEO operations, erode	
	customer trust, increase fraud, and expose DEO to	
	negative publicity, lawsuits and fines.	
Manage risk/risk reductions	Increases DEO's ability to quickly identify and manage	
	potential threats.	
Avoid Cost	Incorporating the security requirements into the	
	Reemployment Assistance Modernization Program	
	(Program) will allow DEO to avoid expensive	
	retrofitting to meet the recommended security	
	requirements.	

B. Project Objectives and Business Benefits

C. Critical Success Factors

- Timely and high-quality achievement of major milestones/deliverables.
- Execution of the roadmap, recommendations into the Program.

D. Key Dates

Key Date	Importance and Relevance to the Project
January 11,2022	2022 Legislative Session begins
March 11, 2022	2022 Legislative Session ends

E. Major Deliverables

Major Deliverable	Deliverable Description
Project Plan	Contractor shall complete and submit to
	DEO a detailed project plan.
Host Weekly Meetings	Contractor shall host weekly meetings with
	DEO.
Assessment of Security Controls	Contractor shall conduct, write, and submit
Report	a detailed assessment of security controls
	report to DEO.
Skills and Capabilities Assessment and	Contractor shall conduct, write, and submit
Gap Analysis Report	a detailed skills and capabilities assessment
	and gap analysis report to DEO.
Security Controls Implementation	Contractor shall complete and submit a
Roadmap Training and Capabilities	security controls implementation roadmap
Improvement Plan	to DEO.
Training and Capabilities Improvement	Contractor shall complete and submit a
Plan	detailed training and capabilities
	improvement plan to DEO.

F. Major Milestones

Major Milestone	Milestone Description
Initiation Phase Complete	All initiation activities completed
Planning Phase Complete	In progress
Execution Phase Complete	In progress
Monitor and Controlling Phase Complete	In progress
Closing Phase Complete	

G. Key Stakeholders

Key Stakeholder	Project Interest	
Nicole Sanislow	Reemployment Assistance Operations	
Thomas Richardson	Strategic Planning Office Program Manager	
Garrick Wright	Information Technology	
Mark Miller	Deputy Director, Reemployment Assistance Operations	

H. Significant Project Assumptions and Constraints

Project Assumptions

- 1. The project will have access to the appropriate state management, staff, and related Program stakeholders (internal and external) and other resources as required and as needed without delay.
- 2. The security Architecture review will incorporate existing State Cybersecurity Standards and Information Security best practices and standards.
- 3. Some of the interviews required for the assessment can occur virtually in the interest of the project timeline.
- 4. The project experiences no delays in schedule.

Project Constraints

1. DEO security staff and subject matter experts (SMEs) have competing operational tasks and have limited time to devote to the project.

II. Work Breakdown Structure

The italicized start and end dates in the Work Breakdown Structure chart below will be updated upon contract execution with the selected vendor.

Task	Start	End
Security Architecture Review Project	12/9/2021	7/30/2021
WBS		
Procurement Phase		
Advertise RFQ for Security Architecture Review services	12/8/2021	12/14/2021
Vendor reviews proposal and documents questions	12/8/2021	12/14/2021
Vendor questions due	12/14/2021	12/14/2021
DEO reviews vendor questions	12/15/2021	12/20/2021
DEO responds to vendor questions	12/22/2021	12/22/2021
Identify evaluation committee members	1/3/2022	1/3/2022
Vendor submits RFQ response	1/3/2022	1/3/2022
DEO evaluation committee evaluates responses	1/4/2022	1/6/2022
Vendor selected and contract awarded	1/10/2022	1/10/2022
Information Identification and Location Documented		
Identify documentation needed for the Security Arch Review	1/4/2022	1/28/2022
A. System and network architecture		
B. Development and deployment processes		
C. Identity and access management processes		
D. Application and infrastructure vulnerability management		
E. System Security Plan (SSP)		
Security Assessment Phase	3/17/2022	6/23/2022
Onboard and orient selected vendor		
Deliverable #1: Project Plan (to incorporate into project schedule)	1/17/2023	3/23/2022

Deliverable #2: Weekly Meetings	1/17/2022	6/23/2022
Deliverable #3 Assessment of Security Controls Report	1/17/2022	4/21/2022
Deliverable #4 Skills and Capabilities Assessment and Gap-		
Analysis Report	1/17/2022	5/11/2022
Deliverable 5 (Security Controls Implementation Roadmap)	1/17/2022	6/2/2022
Deliverable 6 (Training and Capabilities Improvement Plan)	1/17/2022	6/23/2022

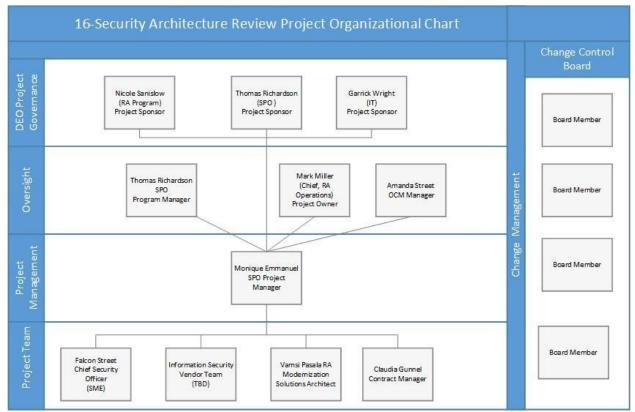
III. Resource Loaded Project Schedule

The Security Architecture Vendor will provide a detailed project plan as deliverable #1, which will be incorporated into the overall project schedule. A resource loaded project schedule will be included in the OWP in the next quarterly report

IV. Project Spending Plan

Complete the project spending plan Excel worksheet and include the file as part of the OWP. Explain in this section the details provided in the spending plan.

V. Project Organization and Methodology



A. Project Organizational Chart

Figure 1: Project Organization Chart

Project Role	Resource Name	Responsibilities
Program Manager	Garrick Wright Thomas Richardson Nicole Sanislow	 Provide guidance on overall strategic direction Advise the Strategic Planning Office and project manager of risks that may impact the project Facilitate resolution of significant issues in the project Review and sign off on key milestones
OCM Manager	Amanda Street	Provide guidance on organizational change tasks
Strategic Planning Office	Thomas Richardson	 Monitor project progress Provide guidance and support to project manager and project team members
Project Manager	Monique Emmanuel	 Manage all aspects of the project and ensure compliance with PMP Monitor project progress and schedule adherence Complete all documents related to the project Identify and manage risks according to the PMP
Project Sponsor/Business Lead	Mark Miller	 Review deliverables and project documents, identifying any deficiencies Review and approve deliverables Review and approve RFCs
Technical Lead	Vamsi Pasala (Solutions Architect)	 Review deliverables and project documents, identifying any deficiencies Review and approve deliverables Review and approve RFCs

B. Project Roles and Responsibilities

Project Role	Resource Name	Responsibilities
Functional Team	Falcon Street (CISO) Claudia Gunnels (Contracts/Procurement)	 Contribute subject matter expertise Complete assigned project tasks in accordance with the Project Schedule Identify risks and issues to the Project Managers in accordance with the Risk and Issue Management section of this PMP Assist the Project Managers in responding to risks and issues Assist the Project Manager in evaluating change requests
Technical Team	Security Architecture Vendor (TBD)	 Contribute subject matter expertise Complete assigned project tasks in accordance with the Project Schedule Identify risks and issues to the Project Managers in accordance with the Risk and Issue Management section of this PMP Assist the Project Managers in responding to risks and issues Assist the Project Manager in evaluating change requests

C. Project Management Methodology

DEO will use a project management methodology in compliance with project management standard rule 60GG-2 F.A.C., project requirements and department experience with similar engagements. Predictability, accountability, and flexibility are key elements that must be embraced by the overall project management approach to ensure DEO's satisfaction and project success. Successful project management must include active and visible leadership, multiple controls and checkpoints with measurable outcomes, and engagement with all stakeholders. DEO believes strong project management is critical throughout the life of any successful project.

For this project, DEO's project management will include the following specific elements, in addition to our standard methodology:

- The project management team will advise leadership on areas of concern and will propose solutions to mitigate risk.
- Vendors will respond to inquiries or requests from DEO within one business day from receipt.
- In the case where additional time is needed for a task, vendors will provide an estimate, which must be approved by the DEO Project Manager.
- At the end of the contract, vendors will provide final copies of all reports in electronic format for archive purposes.

DEO's project management approach will utilize the technical skills, tools, and techniques needed to succeed, as well as the dedication to accountability, resource commitment, and organizational focus. Project success will be the result of active communication among all individuals, understanding everyone's role in the project, and clear delineation of responsibilities.

DEO believes successful project management hinges on the following:

- Clearly established project goals and requirements
- Ongoing assessment of quality against established standards
- Constant measurement of success against established deliverables and milestones
- Personal presence and commitment of key project leadership
- Proactive identification and communication of risks and issues

Quality Management Plan

The Quality Management Plan ensures work is complete and meets or exceeds an adequate level of quality of the deliverables. All members of the project team will play a role in quality management and it is critical the team ensures work is completed according to DEO standards for quality acceptance.

Project Quality Management activities will ensure project documents meet agreed upon standards, work is performed efficiently, project practices conform to recommended project standards and deficiencies are identified and corrective action taken.

Quality Management Approach

Managing quality includes four major processes:

- Quality planning (QP): Completeness and correctness criteria define what it means for a project document to be complete and correct. The project team will establish completeness and correctness criteria. Specific criteria for the quality of Contract Deliverables will be documented in the contract and managed by the Contract Manager, program team and Project Manager.
- Quality assurance (QA) refers to the process used to create project documents, not the deliverables themselves. The Project Team will perform QA activities for the project weekly. The project manager may make changes to processes as necessary; changes will be communicated to the appropriate stakeholders.
- **Quality control (QC):** Performing Quality Control (QC) involves monitoring specific project results to determine whether they comply with relevant quality standards and identifying ways to eliminate causes of unsatisfactory results. The Strategic Planning

OPERATIONAL WORK PLAN	FY 2021-2022
SECURITY ARCHITECTURE REVIEW	QUARTER 3

Office (SPO) will perform (QC) activities to verify project management and documents are of high quality. If the SPO determines a project document to be complete, it will be presented to the Project Team at the following Status Meeting.

• Quality improvement (QI): The Project Manager is responsible to implement corrective actions based on the results of the quality management processes. These may include changes to project management processes; required training for stakeholders; updating performance metrics, etc.

Communication Management Plan

This project will follow the communications processes outlined in the RA Modernization Program Communications Management Plan.

The master copy of this document is available in the <u>RA Modernization Program Library</u> in the Central Repository

The communication matrix below identifies the key project stakeholders and the detail of communications for this project.

Item	Purpose	Format	When/ Frequency	Туре	Initiator	Recipient	Feedback
Project Meeting	Provide and discuss project tasks, issues, risks, action items	Meeting/Face to face or virtual)	Daily/ Weekly as needed	Mandatory	Project Manager	Project Team	Meeting Minutes
Status Report	Provide detailed information on the progress of the project against the plan	Email	Weekly/ Monthly/ Quarterly	Mandatory	Project Manager	Project Team/SPO Program Manager	Verbal and follow-up email
SPO Status Meeting	Review the status report, resolve issues, and make decisions	Meeting	Weekly	Mandatory	Project Manager	SPO Program Manager	Verbal and follow-up email
Project Deliverables	Provide deliverables to DEO for review	Email	Per project schedule	Mandatory	Project Manager	SPO Program Manager/ Project Team members	Written vetted, consolidated, and actionable comments

OPERATIONAL WORK PLAN SECURITY ARCHITECTURE REVIEW

Deliverable Review Feedback	Provide vetted, consolidated, and actionable written comments	Email	Per project schedule	Mandatory	SPO Program Manager	Project Manager/ Project Team Members	Written/ email follow-up using Deliverable Review Comment Form
Deliverable Review Walkthrough	Confirm mutual understanding of desired deliverable changes	Meeting	As needed	Informational	Project Manager	Program Managers/ Project Owners	Verbal or written
Work Session	Gather information from subject matter experts	Meeting	Per project schedule	Mandatory	Project Manager	Update subject matter experts (only if the SPO Project Manager has the approved communication)	Verbal and follow-up email
Work Session Follow-up	To answer questions or clarify information gathered	Email	As needed	Informational	Project Manager	Provide subject matter experts (only if SPO Project Manager has approved the communication)	Verbal or email follow-up
Online Survey	Gather information from subject matter experts (former providers	Email	Per project schedule	As needed	Project Manager	Subject matter experts (only if SPO Project Manager has approved the communication)	Verbal or email follow-up
Project Issues	Documentation of project issues	Issue Log Entry	As needed	Mandatory	Any Stakeholder	Project Owner/ Project Manager	Written/ email follow-up
Project Issues Escalation	To resolve project issues	Email	As needed	Mandatory	Project Manager	SPO Program Manager	Written/ email follow-up
Change Requests	Document project changes to scope of work	Change Request Form	As needed	Mandatory	Change Initiator	Project Manager/ Change Owner/ Change Analyst/ CCB	Written/ email follow-up
Project Closeout and Lessons Learned	Formal project closeout meeting	Email	Per project schedule	Mandatory	SPO Project Manager	All Stakeholders	Written/ email follow-up

Weekly Status Reporting

Vendors will be required to submit status reports throughout the project at several levels. The primary source of status information is the weekly written status report, which will communicate at minimum, the following information.

- **Project Status.** This section depicts the project status at a summary level using a red/yellow/green method supported by two to three essential questions that are answered to determine summary status. The red/yellow/green method is not meant to be a grading system but instead it is a way to easily identify the areas of the project that need the most attention in order to make the project successful.
- **Overview of Project Progress.** This section describes significant accomplishments achieved in the reporting period.
- **Overall Status.** This section provides a high-level overview of whether the project is on schedule, on budget, and on scope. A yellow or red status should be explained here in detail.
- **Project Milestones, Deliverables, and Latest Tasks.** This section contains the major deliverables of the project, their planned and actual completion dates, and their status.
- **Risks, Action Items, Issues, and Decisions.** This section will link to the project risk, action item, issue, and decision tracking tool. The project tracking tool contains all items tracked during the project.

Project Tracking

This section describes the "RAID" methodology for tracking risks, action items, issues, and decisions. DEO will follow a centralized approach that minimizes miscommunication or misinformation among project stakeholders. The Department will diligently maintain a project tracking log for each project, and a master log for RA Benefits System Modernization project overall, a Microsoft Excel workbook with multiple tabs intended to capture the details and the latest attributes of items tracked by Project Managers.

VI. Business Process Organizational Change Management Plan

This project will follow the organizational change processes outlined in the RA Modernization Program Organizational Change Management Plan.

The master copy of this document is available in the <u>RA Modernization Program Library</u> in the Central Repository.

The role of the Organizational Change Management plan (OCM) within an individual project under the RA Modernization Program is to help plan for and manage the people side of the project. OCM focuses on identifying, preparing and managing a wide array of internal and external stakeholders, employees and customers that will be impacted by the new solution. It is good for those stakeholders to feel informed, prepared, trained and ready to participate in a successful implementation. It is beneficial for employees to adopt new skills and develop new capabilities and to value and appreciate the features that the new technology offers.

VII. Project Risk Management Plan Risk & Complexity Assessment

The Risk & Complexity Assessment will be completed at the end of every Phase in the Project lifecycle. The Project Manager is responsible to complete this assessment with the assistance of project team members.

Risk & Complexity Assessments	Category
Pre-Charter Risk & Complexity Category	2
Initiation Gate Risk & Complexity Category	1
Planning Gate Risk & Complexity Category	
Event Driven Risk & Complexity Category	

Project Risk Management

This project will follow the risk management processes outlined in the RA Modernization Program Risk Management Plan.

The master copy of this document is available in the <u>RA Modernization Program Library</u> in the Central Repository.

The risk management process helps the project team anticipate and respond to emerging risks throughout the duration of the project. The risk management process occurs throughout all phases of the project, from planning through execution and closeout. Project risks are logged and tracked in the Project Log Workbook (RAID Logs).

Identified in the Initiation Phase

Risk Description/Impact	Probability of Occurrence (high, medium, low)	Risk Toleranc e (high, medium, low)	Mitigation Strategy	Assigned Owner
Procurement process could delay the start of the contract	Medium	Low	Accept. Project end date was extended to 7/31/2022 by the Change Control process	Contract Manager/ Procurement Specialist

Figure 2 below illustrates the major activities associated with the key risk management process.

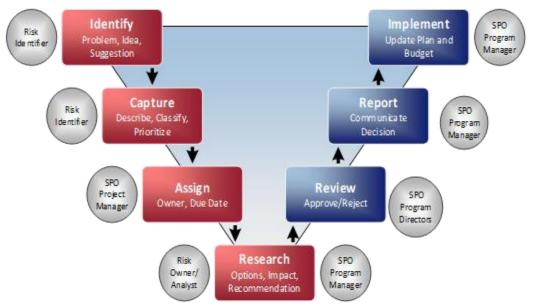


Figure 2: RA Modernization Program Risk Management Process

Action Items

Action items are unplanned tasks that occur during a project that are too small to be added to the schedule. These items must be within the scope of the project and are often tasks that support scheduled tasks, issue resolution, risk management, or some other aspect of the project. The action item log is created and maintained as part of the project tracking log.

Action items will be managed in the following manner:

- During status meetings, any stakeholder can raise an action item for discussion.
- The Project team will discuss the action item and determine if it warrants being monitored in the action item log.
- The project manager will enter the item in the log.
- The team will set the priority for the action item (high/medium/low), assign an action item owner, and set a planned completion date.
- At each subsequent status meeting, the action item(s) will be reviewed until they can be closed.

Issue Management

This project will follow the issue management processes outlined in the RA Modernization Program Issue Management Plan.

The master copy of this document is available in the <u>RA Modernization Program Library</u> in the Central Repository.

An issue is an immediate problem that needs resolution. Acknowledging and addressing issues quickly ensures that they do not impact the scope of the project. Project issues are logged and tracked in the Project Log Workbook (RAID Logs).

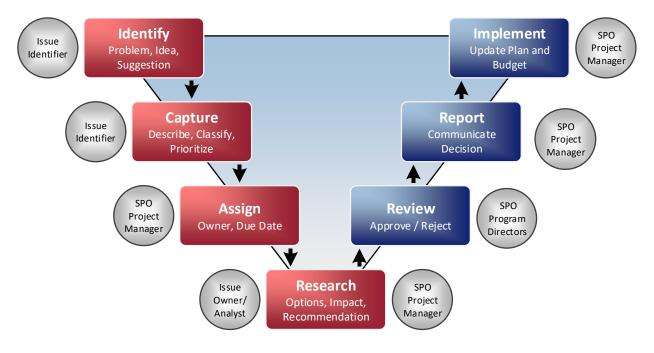


Figure 3: RA Modernization Program Issue Management Process

Decisions

Decisions are leadership answers to questions that arise during the project. The decision log is created and maintained as part of the project tracking log.

Decisions will be managed in the following manner:

- During status meetings, any stakeholder can raise a question that requires a decision.
- If the team determines a decision needs to be made, the project manager will enter it in the decision log.
- The team will discuss the impact to the project, assign a decision maker, and set a date for when the decision is needed.
- At each subsequent status meeting, the decision item(s) will be reviewed until they can be closed.

Change Management

This project will follow the change processes outlined in the RA Modernization Program Change Management Plan.

The master copy of this document is available in the <u>RA Modernization Program Library</u> in the Central Repository.

The *RA Modernization Change Management Plan*, defines the approach and provides the processes for initiating, defining, researching, evaluating, reviewing, prioritizing, managing cost, approving or rejecting the change requests (CRs), and communicating the status of the change that may affect the success of the Security Architecture Review Services project.

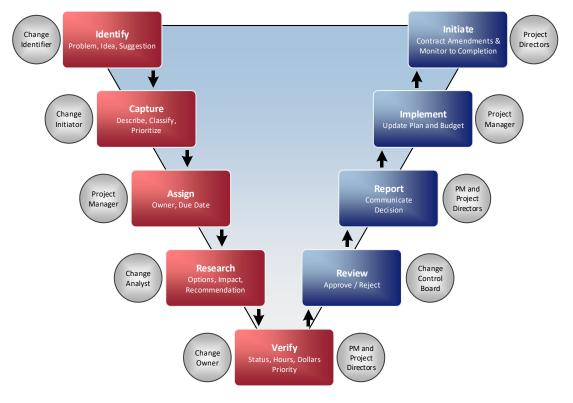


Figure 4:RA Modernization Program Change Management Process

Schedule Management

The project schedule for this project will be stored in the Central Repository 16-Security Architecture Review Project Deliverables folder.

Schedule Maintenance

The project schedule maintenance is an on-going activity that tracks the work performed, the timeframes for when the work has been or will be completed and progress against the baseline work estimates and timelines. To effectively track the program progress, the project schedule is kept current, and reflects all work that needs to be performed, in accordance with the RA Modernization Program Schedule Management Plan.

The Security Architecture vendor will submit a project plan as their first deliverable. That project schedule with tasks will be incorporated into the overall project schedule and will result in changes to the current project schedule.

If a change to the project schedule or scope is needed, the Project Manager may pursue a change request as described in the <u>RA Modernization Program Library</u>.

Procurement Management

The Procurement Management Plan seeks to outline how the project will procure resources necessary to complete the project objectives. It defines the procurement methodology for this project, lays out the process for managing procurement throughout the life of the project, and will be updated if project needs change. This plan identifies and defines the goods and services to be procured, the types of contracts to be used in support of this project, the contract approval process, and the decision criteria. The importance of coordinating the procurement activities, establishing firm contract deliverables, and metrics in measuring procurement activities is included in the following subsections.

Procurement Management Approach

The DEO Purchasing Office and any vendors contracted for procurement assistance will provide oversight and management along with the Project Manager for all procurement activities under this project. The Project Manager will work with the project team to identify all items to be procured for the successful completion of the project. The Department Strategic Planning Office (SPO) will then review any procurement requests prior to approving the development of procurement documentation.

Procurement Definition

The following table will be completed to record any procurement goods and/or services determined to be essential for any RA Modernization project's completion and success. The Project Manager and/or SPO must approve any procurement before inclusion in this table.

Procurement	Description	Justification	Needed By
RFQ	Security Architecture Review Services	No in-house expertise	3/14/2022

Cost Management

The tables below will be completed and used to define and track project costs during the Security Architecture Review Project.

	Cost Management Plan					
Category	Description	Frequency	Deliverable	Cost		

Column	Definition		
Category	Type of expense		
Description	Description of expense		
Frequency	Describe whether the expense is annual or recurring or a onetime expense		

Deliverable	List the deliverable associated with the expense
Cost	List the total expense in dollars e.g. \$0.00

Staffing Management

The purpose of this section is to outline how the project is to manage staffing requirements and resource tasks appropriately. This project plans to procure additional staffing through "Staff Augmentation" contracts. The needs for each individual project have been estimated before the project and will be refined during requirements gathering and procurement of services.

VIII. Capacity Plan

Deliverable #4 requires the vendor to provide DEO with a skills and capabilities assessment and gap analysis report detailing the current DEO staff skills and capabilities to implement the recommended security controls.

Deliverable #5 requires the vendor to provide a security controls implementation roadmap with timelines and milestones to implement said controls.

Deliverable #6 requires the vendor to provide a detailed training and capabilities improvement plan.

These three deliverables will assist DEO in building a capacity plan to implement and maintain the security controls required for the System.



OPERATIONAL WORK PLAN FOR IDENTITY AND ACCESS MANAGEMENT

FLORIDA DEPARTMENT OF ECONOMIC OPPORTUNITY DIVISION OF INFORMATION TECHNOLOGY AND DIVISION OF WORKFORCE SERVICES

FISCAL YEAR 2021-2022 QUARTER 3 PREPARED ON 03/05/2022

TABLE OF CONTENTS

<u>SECTION 1 — OVERALL PROJECT PLAN3</u>

I.	PROJECT CHARTER	
Α	SCOPE STATEMENT	
B	PROJECT OBJECTIVES AND BUSINESS BENEFITS	
C.	CRITICAL SUCCESS FACTORS	
D	KEY DATES	5
E.	MAJOR DELIVERABLES	
F.	MAJOR MILESTONES	
G		
Η	. SIGNIFICANT PROJECT ASSUMPTIONS AND CONSTRAINTS	б
II.	WORK BREAKDOWN STRUCTURE	
III.	RESOURCE LOADED PROJECT SCHEDULE	8
IV.	PROJECT SPENDING PLAN	9
V.	PROJECT ORGANIZATION AND METHODOLOGY	9
Α	PROJECT ORGANIZATIONAL CHART	9
B		9
C	PROJECT MANAGEMENT METHODOLOGY	11
VI.	BUSINESS PROCESS ORGANIZATIONAL CHANGE MANAGEMENT PLAN	
VII	. PROJECT RISK MANAGEMENT PLAN	
VII	I. CAPACITY PLAN	13

SECTION 1 — OVERALL PROJECT PLAN

I. Project Charter

The Department of Economic Opportunity's (DEO) processes for Identity and Access Management (IAM) are not consistently and uniformly applied to all systems, applications, and users, posing confidentiality, integrity, and availability risk to DEO. As a result, the Reemployment Assistance Claims and Benefits Information System (System) Modernization Program Roadmap calls out a need for a comprehensive review and update of the IAM process for the System, particularly in the context of cloud migration, where logical security boundaries are often represented by user access controls rather than physical system delineation and network segregation.

The purpose of this project is to address the need for IAM process and tool improvements to the System in the context of modernization and cloud migration, while considering that IAM processes are, by necessity and design, standard for the agency enterprise, and not systemspecific. Therefore, to avoid additional risk to the agency and the System, this project does have dependency with agency efforts to improve IAM across the enterprise.

Additionally, due to the urgency of DEO's need to address widespread fraud and cyber-attacks threatening the System, elements of this project were performed ahead of plan development that encompassed the majority of IAM controls specific to the Reemployment Assistance claimant-to-application access flow. While the work was significant, those components were implemented in such a way to maximize compatibility and prevent re-work for the remainder of the effort.

A. Scope Statement

In Scope

- Processes The project will involve significant updates to the IAM governance process, including identity creation, modification, and destruction; auditing and alerting; role definition; access authorization; and access provisioning
- People All IAM process roles involved in governance and execution will be addressed. Governance will require System and Data Owners from the Reemployment Assistance program, as well as subject matter expertise and IT Service Management functions from IT. Execution of the process will impact all users and administrators of the system (including the application and underlying infrastructure), whether or not they have an account in pre-project state. All who interact with the system will be expected to have a uniquely identifiable account protected by an authentication mechanism that provides access to only the data and components of the system and application to which their role(s) are authorized. This includes, but may not be limited to:
 - External users of the application (benefits seekers, employers, partners, etc.)

- Internal users of the application (DEO staff, contractors, privileged partners, etc.)
- Internal IT operational and development staff responsible for the operation and maintenance of the system(s) and their components on which the application relies.
- Program staff or partners responsible for gathering information and/or reporting from components of the system not available through the application.
- External support partners, contractors, etc. that may assist in the operation, maintenance, analysis, auditing, or security response activities associated with the system or application.
- Internal auditors, security staff, or other program support roles.
- System Administrator and Service Accounts.
- Technology An IAM tool or set of tools will be identified that meets agency security, compliance, affordability, responsiveness, effectiveness, and efficiency requirements. The IAM process will ensure identities are managed and access is controlled for all components of the System, including, but not limited to, the application(s); cloud infrastructure, platforms, and software; servers; network equipment; interfaces; and databases. The IAM process for the System will standardize with the enterprise IAM process.

Out of Scope

- Development of any components of the IAM process already addressed by enterprise efforts.
- Development and integration of any applications or systems into the IAM process other than those involved in administering the RA program.

Project Objective	Business Benefit
Implementation of enterprise compatible IAM process for the System.	 Greatly reduces risk to confidentiality, integrity, and availability of System and data. Resolves long-standing audit issues. Provides opportunity for easier integration with identity verification (first and second-party fraud mitigation).
Centrally managed identities for the System.	 Decreases workload across agency for managing access. Reduces risk by improving consistency, automation, audit, and control of users and access.
Modernized authentication for the public and other external entities accessing the System.	 Mitigates third-party fraud and helps address insider threats. Resolves long-standing audit issues.

B. Project Objectives and Business Benefits

Federated IAM platform for the System.	• Improves long-term compatibility with internal and external systems and organizations.
Capability for alerting on and auditing current and historical identity activity/access within the System.	 Reduces information security and fraud risk. Improved troubleshooting of access issues. More timely/accurate responses to audits. Lowers risk of audit findings.

C. Critical Success Factors

- A documented enterprise compatible IAM process is identified or created.
- System and enterprise IAM processes are aligned.
- Successful development, testing, and execution of identity management lifecycle and access control changes across application and system.
- Authorization process is automated and digital.
- Tools and automation are implemented without need for ongoing manual workarounds.
- Logging/audit information is accessible in central platform (to be determined).
- Redundant system roles have been removed.
- System owner(s) and other relevant process roles are updated, and an ongoing process is in place to track and update them.
- An authorization record with timestamp exists for all users of the System.
- Stale accounts are appropriately expired.
- All accounts meet DEO password/access control requirements.

D. Key Dates

Key Date	Importance and Relevance to the Project	
FY 2020-21 Q3 – FY 2021-22 Q2	Design and implementation of IAM process and	
	tool for claimant access to System.	
January 11 – March 11, 2022	2022 Legislative Session	

E. Major Deliverables

Deliverable ID	Major Deliverable	Deliverable Description
1	IAM process review and documentation	Any Reemployment Assistance-specific or newly developed enterprise workflow documentation as required for the System. Current roles and issues with redundancy and
		privilege creep should be identified.
2	Integration roadmap	Documented planning and resource management for each stage of the IAM integration/implementation

Deliverable	Major	Deliverable Description	
ID	Deliverable		
		based on System and application access flows (e.g., staff-to-application, staff-to-system, claimant-to- application, support-to-system, and so-on) that will require unique processes, authorization workflows, IAM integrations, etc.	
		Prioritization will be based on resource availability, ease of implementation, and any known external	
2	D 1	factors otherwise impacting urgency.	
3	Roadmap execution	Integration and testing of each access flow.	
4	Communication and training	Communication of process documentation and workflows to all stakeholders.	
5	Access updates	All existing users of System will be authorized through the new process. This may be completed as part of roadmap execution.	

F. Major Milestones

Milestone	Major Milestone	Milestone Description
ID		
1	Complete IAM process review and documentation	Complete deliverables 1 and 2.
2	Approve integration roadmap	Obtain approval of roadmap from process and implementation stakeholders.
3	Roadmap kickoff	Begin implementation based on roadmap process.
4	Completion of roadmap	Complete implementation.
5	Process execution	May be completed incrementally as part of roadmap.
6	Authorization updated for all users	An authorization record with timestamp exists for all users of the System.

G. Key Stakeholders

Key Stakeholder	Project Interest
Adrienne Johnston	Deputy Secretary, Workforce Services
Ed Wynn	Chief Information Officer
Wendy Castle	Director, Reemployment Assistance
Mark Miller	Project Owner

H. Significant Project Assumptions and Constraints

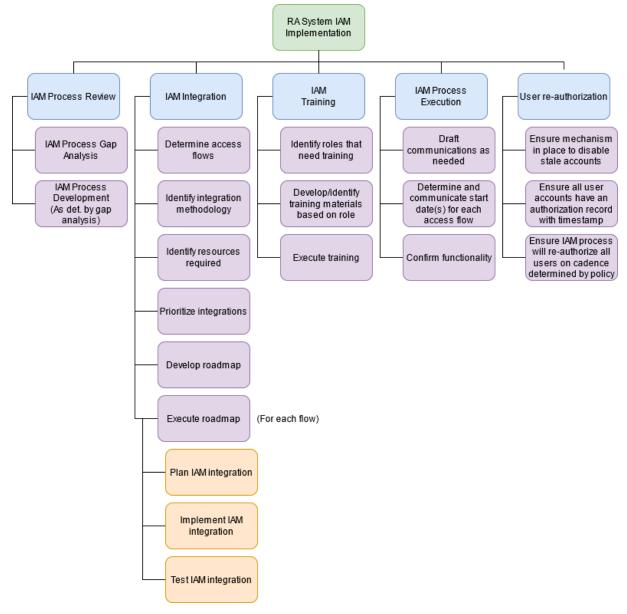
Project Assumptions

- 1. The identified requirements are correct and complete.
- 2. The assigned IT resources possess relevant knowledge and skills to complete the identified tasks.
- 3. Members of the project team will have access to the necessary tools, hardware, and materials necessary to complete the identified tasks.
- 4. All relevant stakeholders will attend required status meetings. However, there may be instances where some stakeholders are unavailable to attend.
- 5. The project sponsor will be responsive and prepared to make decisions regarding the project cost and scope.
- 6. Funding will be available for necessary procurements, if any.
- 7. Even though the individual access flows have not been identified/assigned resources, it has been determined that the project is achievable within the allotted time with the available resources.
- 8. The claimant IAM process already developed and implemented will be compatible with any additional solutions implemented as part of this project.

Project Constraints

- 1. Further planning is needed as part of the roadmap development to refine the scope and work breakdown of this project. It is expected the project will require application, API, and/or database development, and may require System/infrastructure upgrades.
- 2. Potential procurement of supplementary technologies may be required if not already procured for the purposes of enterprise IAM.

II. Work Breakdown Structure



III. Resource Loaded Project Schedule

The project schedule is highly dependent on the development of the integration roadmap but is expected to be completed within the overall modernization effort timeline. The claimant access (already completed) addresses some of the more complex aspects of the public-facing IAM process and thus is expected to bolster the planned integration(s) involving public-facing access.

Integration Team

The integration team may vary slightly during the project depending on the integration requirements for each access flow, but it will generally consist of resources from IT Operations and Reemployment Assistance Application Development, in addition to the architects and project manager. For development efforts, the team will follow the Agile development methodology using Scrum. Sprints are 2-weeks each.

SME Team

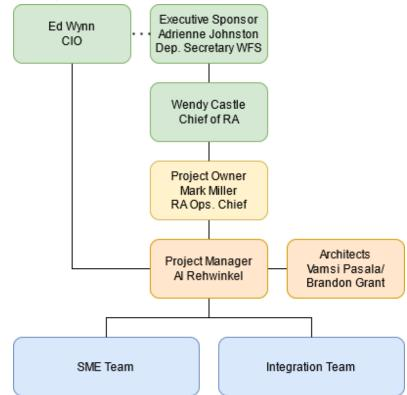
The SME team will consist of resources from Information Security, IT Architecture, and Reemployment Assistance Application Development.

IV. Project Spending Plan

Complete the project spending plan Excel worksheet and include the file as part of the OWP. Explain in this section the details provided in the spending plan.

V. Project Organization and Methodology

A. Project Organizational Chart



B. Project Roles and Responsibilities

Name	Project Role		Responsibility	
Adrienne	Executive	•	Provide guidance on overall strategic	
Johnston	Sponsor		direction	

Name	Project Role	Responsibility
Ed Wynn	CIO	 Advising the Strategic Planning Office and project manager of risks that may impact the project Facilitate resolution of significant issues in the project Reviewing and signing off on key milestones Provide guidance on overall strategic direction Advising the Strategic Planning Office and project manager of risks that may impact the project Facilitate resolution of significant issues in
Wendy Castle	Chief of RA	 the project Reviewing and signing off on key milestones Provide guidance on overall strategic direction Advising the Strategic Planning Office and project manager of risks that may impact the project Facilitate resolution of significant issues in the project Reviewing and signing off on key milestones
Mark Miller	Project Owner/Director of Reemployment Assistance Operations	 Contributes subject matter expertise Assists the Project Managers in responding to risks and issues Assists the Project Manager in evaluating change requests Reviews deliverables and project documents, identifying any deficiencies Reviews and approves deliverables Reviews and approves RFCs
Al Rehwinkel	Project Manager	 Manages all aspects of the project and ensure compliance with project plan Monitors project progress and schedule adherence Completes all documents related to the project Identifies and manages risks according to the project plan Paeronsible for assisting the team in finding
Vamsi Pasala/Brandon Grant	Technical Lead	• Responsible for assisting the team in finding solutions to issues elevated to him

Name	Project Role	Responsibility
		 Is available to project sponsors for technical questions regarding direction of the project and any dependencies/impacts of other projects Assists the PM in coordinating additional technical resources/SMEs if necessary, for the team.
SME Team	Subject Matter Expert(s)	 Process development tasks Contributes subject matter expertise Complete assigned project tasks in accordance with the Project Schedule Identifies risks and issues to the Project Managers in accordance with the Risk and Issue Management section of this PMP Assists the Project Managers in responding to risks and issues Assists the Project Manager in evaluating change requests
Integration Team	Implementors	 System/application development and implementation tasks Contributes subject matter expertise Complete assigned project tasks in accordance with the Project Schedule Identifies risks and issues to the Project Managers in accordance with the Risk and Issue Management section of this PMP Assists the Project Managers in responding to risks and issues Assists the Project Manager in evaluating change requests
Vendor	Strategic Planning Office (SPO)	 Monitors project progress Facilitates DEO Leadership Team Governance meetings Provides guidance and support to project manager and project team members

C. Project Management Methodology

DEO will use a project management methodology in compliance with project management standard rule 60GG-1 F.A.C., project requirements and department experience with similar engagements. Predictability, accountability, and flexibility are key elements that must be embraced by the overall project management approach to ensure DEO's satisfaction and project success. Successful project management must include active and visible leadership, multiple controls and checkpoints with measurable

outcomes, and engagement with all stakeholders. DEO believes strong project management is critical throughout the life of any successful project.

For this project, DEO's project management will include the following specific elements, in addition to our standard methodology:

- The project management team will advise leadership on areas of concern and will propose solutions to mitigate risk.
- Vendors will respond to inquiries or requests from DEO within one business day from receipt.
- In the case where additional time is needed for a task, vendors will provide an estimate, which must be approved by the DEO Project Manager.
- At the end of the contract, vendors will provide final copies of all reports in electronic format for archive purposes.
- DEO's project management approach will utilize the technical skills, tools, and techniques needed to succeed, as well as the dedication to accountability, resource commitment, and organizational focus. Project success will be the result of active communication among all individuals, understanding everyone's role in the project, and clear delineation of responsibilities.

DEO believes successful project management hinges on the following:

- Clearly established project goals and requirements
- Ongoing assessment of quality against established standards
- Constant measurement of success against established deliverables and milestones
- Personal presence and commitment of key project leadership
- Proactive identification and communication of risks and issues

VI. Business Process Organizational Change Management Plan

This project intends to improve the delivery, execution, security, or convenience of DEO's lines of business through the implementation of modern processes and tools based on industry best practices and frameworks.

The project team aims to maximize communication, engagement, adoption, and performance of these new processes, roles, and responsibilities through a combination of tools, templates, and techniques such as:

- Stakeholder identification and engagement plans
- Process identification and improvement plans
- Educational assessment and training plans
- Change risk assessment
- Change Advocate networks
- Change Management
- Business Relationship Management
- IT Service Management

Risk Description/Impact	Probability of Occurrence (high, medium, low) Medium	Risk Tolerance (high, medium, low)	Mitigation Strategy	Assigned Owner PM
Hurricane impacting the state delays the schedule	Medium	High	Adjust schedule accordingly	PM
Divisional and/or Bureau resistance of new process	Medium	Medium	Involve management and impacted staff throughout engagement to increase adoption rate and ensure a successful transition	PM
Insufficient knowledge transfer of new process	Medium	Medium	Involve impacted staff throughout engagement to increase participation and knowledge of new processes	PM
Identified technical solutions do not address requirements	Low	Medium	Procure necessary solution(s)	SME/ Implementation Teams, Owner
Procurement(s) are outside of available budget.	Low	Medium	Identify alternative solutions, seek additional funding	SME Team, Owner
Resource requirements for execution of roadmap are beyond original expectations.	Medium	Medium	Prioritize highest-risk access flows, adjust schedule, plan additional phases.	PM/SME

VII. Project Risk Management Plan

VIII. Procurement Planning

It is anticipated that DEO will procure a toolset in April 2022 that meets the following guidelines.

- Align with HB 1391 Objectives
 - Digital Transformation
 - Modernize Government
 - Cloud-First Policy
- Support DEO's Cloud Strategy Plan
 - Govern and enable access in multi-cloud environment
 - Automate processes to improve service availability and business continuity

DEPARTMENT OF ECONOMIC OPPORTUNITY

- Secure Digital Identities in WFA environment
 Identity Governance + Data Governance



OPERATIONAL WORK PLAN FOR BUSINESS PROCESS OPTIMIZATION

FLORIDA DEPARTMENT OF ECONOMIC OPPORTUNITY DIVISION OF INFORMATION TECHNOLOGY AND DIVISION OF WORKFORCE SERVICES

FISCAL YEAR 2021-2022 QUARTER 3 PREPARED ON 3/29/2022

TABLE OF CONTENTS

I.	Project Charter	.3
A.	SCOPE STATEMENT	.3
B.	PROJECT OBJECTIVES AND BUSINESS BENEFITS	.4
C.	CRITICAL SUCCESS FACTORS	.4
D.	Key Dates	.4
E.	MAJOR DELIVERABLES	.5
F.	MAJOR MILESTONES	.7
G.	Key Stakeholders	.7
H.	SIGNIFICANT PROJECT ASSUMPTIONS AND CONSTRAINTS	. 8
II.	WORK BREAKDOWN STRUCTURE	.8
III.	RESOURCE LOADED PROJECT SCHEDULE1	11
IV.	PROJECT SPENDING PLAN1	11
v.	PROJECT ORGANIZATION AND METHODOLOGY 1	12
VI.	PROJECT RISK MANAGEMENT PLAN1	4

SECTION 1 — OVERALL PROJECT PLAN

I. Project Charter

The Business Process Optimization (BPO) project consists of DEO procuring a vendor who specializes in performing assessments with business areas to learn business processes, gathering and documenting requirements, designing process models, and then proposing a design to be used for the Customer Experience/User Experience (CX/UX) portion of the Reemployment Assistance Modernization Program (Program).

The vendor will assist DEO in identifying, assessing, analyzing, and redesigning the Reemployment Assistance business processes and to develop business and technical functional and non-functional requirements which impact the customer experience into a customercentric business framework to leverage improvements and supporting technologies to deliver world-class customer service. The assessment will include analysis of existing processes and specifications to improve business and technical processes effectiveness and efficiency. This shall include full evaluation of the Reemployment Assistance program, Reemployment Assistance Information Technology program, and partial evaluation of the Reemployment Assistance Claims and Benefits Information System (System). At a minimum, DEO seeks to identify and redesign business processes to deliver:

- Improved user experience to address the specific concerns of users and stakeholders;
- Adaptability in response to changing needs of the customer and DEO;
- Ensured program integrity and reduction of fraud risk;
- Improved services and service delivery;
- Minimized process complexity and service delivery time;
- Improve quality of the services;
- Increased transparency levels;
- Reduced administrative burden and cost; and
- Adoption of best practices from similar environments.

A. Scope Statement

In Scope

- Perform working sessions to identify and document As-Is business processes for Core Claims, Continued Claims, Employers/Third Party Administrators (TPA), and Initial Claims;
- Create As-Is reports for Core Claims, Continued Claims, Employers/TPAs, and Initial Claims;
- Create a Final As-Is report;
- Create a detailed assessment report of As-Is business processes and corresponding technical functional and non-functional requirements;
- Perform working sessions to identify and document To-Be business processes and corresponding functional and non-functional requirements for the solution;

- Create an analysis of potential benefits from re-engineered business processes and technical functional and non-functional requirements;
- Create a To-Be report for Core Claims, Continued Claims, Employers/TPAs, and Initial Claims;
- Create a Final To-Be report;
- Create a requirements management plan;
- Create a transition plan; and
- Create an organizational change management report.

Out of Scope

• Software development work

B. Project Objectives and Business Benefits

Project Objective	Business Benefit
Conduct working sessions to identify, document,	Ensuring that business process
and analyze current As-Is and To-Be business	improvements are documented
processes for Core Claims, Continued Claims,	prior to determining functional
Employers/TPAs, and Initial Claims in preparation	system change needs.
for the CX/UX project.	
Identify, document, and analyze To-Be technical	Ensuring that business
functional and non-functional requirements for	requirements align with functional
Core Claims, Continued Claims, Employers/TPAs,	and CX/UX requirements before
and Initial Claims in preparation for the CX/UX	initiating transformation.
project.	

C. Critical Success Factors

- DEO personnel are available to attend working sessions;
- DEO personnel assigned to review project deliverables can perform those duties in the schedule time provided.

D. Key Dates

Key Date	Importance and Relevance to the Project
(anticipated)	
2/17/2022	Kick-off Meeting, Agenda, Presentation, and Minutes due
2/24/2022	Project Management Plan due
	Staffing Plan due
3/29/2022	Final day to conduct working session for As-Is processes for Core
	Claims
4/7/2022	Lessons Learned Collection Process due
4/8/2022	As-Is Report for Core Claims due
4/21/2022	Final day to conduct working session for As-Is processes for
	Continued Claims

Key Date (anticipated)	Importance and Relevance to the Project
4/26/2022	Final day to conduct working session for To-Be processes for
	Core Claims
5/2/2022	To-Be Processes and Requirements for Core Claims due
5/9/2022	As-Is Report for Continued Claims due
	To-Be Report for Core Claims due
5/19/2022	Final day to conduct working session for To-Be processes for
	Continued Claims
5/26/2022	Final day to conduct working session for As-Is processes for
	Employers/TPAs
5/27/2022	To-Be Processes and Requirements for Continued Claims due
6/3/2022	To-Be Report for Continued Claims due
6/13/2022	As-Is Report for Employers/TPAs due
6/24/2022	Final day to conduct working session for As-Is processes for
	Initial Claims
	Final day to conduct working session for To-Be processes for
	Employers/TPAs
7/11/2022	To-Be Processes and Requirements for Employers/TPAs due
7/18/2022	Final day to conduct working session for all other items
	As-Is Report for As-Is processes for Initial Claims due
7/25/2022	To-Be Report for Employers/TPAs due
7/26/2022	Final day to conduct working session for To-Be processes for
	Initial Claims
7/29/2022	To-Be Processes and Requirements for Initial Claims due
	Final day to conduct working session for To-Be processes for all
	other items
8/5/2022	As-Is Report for all other items due
	To-Be Report for Initial Claims due
8/12/2022	Final As-Is Report due
	As-Is Assessment Report due
	To-Be Processes and Requirements for all other items due
8/19/2022	To-Be Report for all other items due
8/26/2022	Potential Benefits Analysis due
	Final To-Be Report due
	Updated As-Is business process requirements due
8/29/2022	Transition Plan due
9/28/2022	Requirements Management Plan due

E. Major Deliverables

Major Deliverable	Deliverable Description	Deliverable Status
As-Is Working	Conduct on-site working sessions with	As-Is working sessions
Sessions	subject matter experts, as identified by	for Core Claims are
	DEO, to review existing As-Is	completing soon.

DEPARTMENT OF ECONOMIC OPPORTUNITY

Major Deliverable	Deliverable Description	Deliverable Status
	processes and Reemployment	
	Assistance Claims and Benefits	
	Information System artifacts.	
As-Is Report(s)	Submit an As-Is Report for Core	Core Claims As-Is
	Claims, Continued Claims,	report is due 4/8
	Employers/TPAs, and Initial Claims in	-
	the order listed that includes all	
	business processes and corresponding	
	technical functional and non-	
	functional requirements, the As-Is	
	Business Process Map(s), and findings	
	from a review of Federal and State	
	laws, rules, guidelines, policies, and	
	any other regulations to identify and	
	document unnecessary or lacking	
	procedure(s) not currently being	
	followed in the As-Is business	
	processes or corresponding technical	
	functional and non-functional	
	requirements.	
Assessment Report	Create an Assessment Report that	
	analyzes and evaluates the As-Is	
	business processes and corresponding	
	technical functional and non-	
	functional requirements	
To-Be Business	Create and document the To-Be	
Processes and	business processes and corresponding	
Corresponding	technical functional and non-	
Technical	functional requirements required by	
Functional and	the Solution for the Incremental	
Non-Functional	CX/UX Mobile-Responsive Software	
Requirements for	Transformation project.	
the Solution		
To-Be Working	Conduct on-site working sessions with	
Sessions	subject matter experts, as identified by	
	DEO, to discuss and evaluate To-Be.	
Potential Benefit	Develop and provide DEO with a	
Analysis	quantitative analysis of potential	
	benefits from re-engineered business	
	processes and technical functional and	
	non-functional requirements	
To-Be Report(s)	Prioritize, develop, and provide DEO	
	with a To-Be Report for Core Claims,	
	Continued Claims, Employers/TPAs,	

DEPARTMENT OF ECONOMIC OPPORTUNITY

Page 6 of 18

Major Deliverable	Deliverable Description	Deliverable Status
	and Initial Claims, in that order, which	
	details the process gap between the	
	current As-Is and redesigned To-Be	
	business processes specifically for the	
	modules listed above.	
Requirements	Update the previously developed As-Is	
Management Plan	business process requirements with	
	greater details based on the	
	Assessment Report	
Transition Plan	DEO and Contractor must develop a	
	Transition Plan for the orderly,	
	effective transition of data and	
	operations at the termination or	
	expiration of this Contract.	

F. Major Milestones

Major Milestone	Milestone Description
Initiation Phase Complete	All initiation activities completed
Planning Phase Complete	In progress
Execution Phase Complete	In progress
Monitor and Controlling Phase Complete	In progress
Closing Phase Complete	

G. Key Stakeholders

Key Stakeholder	Project Interest
Mark Miller	Project Sponsor / Reviewer
Steve Garrison	Project Manager / Reviewer
Wendy Castle	Program Owner / Reviewer
Ed Wynn	Program Sponsor / Reviewer
Adrienne Johnston	Program Sponsor / Reviewer
Paul Forrester	Program Owner / Reviewer
Lindsay Volpe	Program Accountability
Allyce Moriak	Program Accountability
Nicole Sanislow	Program Manager / Team Lead / Reviewer
Tim Giesecke	Team Lead / Reviewer
Warren Lenfant	Team Lead / Reviewer
Jamie Dattoli	Team Lead / Reviewer
Johnathan Hill	Team Lead / Reviewer
Benigno (Benny) Collazo	Team Lead / Reviewer
Sondra Timpson	Team Lead / Reviewer

H. Significant Project Assumptions and Constraints

Project Assumptions

- The project will have access to the appropriate state management, staff, and related Program stakeholders (internal and external) and other resources as required and as needed without delay.
- The CX/UX procurement for Core Claims is released in May 2022
- The project experiences no delays in schedule.

Project Constraints

None

II. Work Breakdown Structure

WBS 🚽	Task Mode 🔻	Task Name	% ▼ Complete	- Duration -	Start 👻	Finish
1		▲ 19 - BPO - Business Process Optimization Schedule	5%	219.75 days	Wed 12/1/21	Tue 10/4/22
1.1		Milestones	0%	175.63 days	Tue 2/1/22	Tue 10/4/22
1.1.1		Deliverable Milestones	0%	175.63 days	Tue 2/1/22	Tue 10/4/22
1.1.1.1		Project Charter complete	0%	0 days	Tue 2/1/22	Tue 2/1/22
1.1.1.2		Project Schedule complete	0%	0 days	Thu 2/17/22	Thu 2/17/22
1.1.1.3		Project Management Plan complete	0%	0 days	Fri 3/11/22	Fri 3/11/22
1.1.1.4		Project Budget complete	0%	0 days	Wed 2/9/22	Wed 2/9/22
1.1.1.5		Project Closeout Report complete	0%	0 days	Tue 10/4/22	Tue 10/4/22
1.1.2		A Phase Milestones	0%	172.63 days	Fri 2/4/22	Tue 10/4/22
1.1.2.1		Initiation Phase complete	0%	0 days	Fri 2/4/22	Fri 2/4/22
1.1.2.2		Planning Phase complete	0%	0 days	Fri 3/18/22	Fri 3/18/22
1.1.2.3		Execution Phase complete	0%	0 days	Fri 9/30/22	Fri 9/30/22
1.1.2.4	-,	Monitoring and Controlling Phase Complete	0%	0 days	Wed 9/28/22	Wed 9/28/22
1.1.2.5		Closeout Phase complete	0%	0 days	Tue 10/4/22	Tue 10/4/22
1.2		 Initiation 	96%	54 days	Wed 12/1/21	Mon 2/14/22
1.2.1		Procurement	100%	48 days	Wed 12/1/21	Fri 2/4/22
1.2.1.1		Procure Vendor and Issue PO	100%	48 days	Wed 12/1/21	Fri 2/4/22
1.2.2		A Risk and Complexity Assessment	100%	0.13 days	Tue 1/4/22	Tue 1/4/22
1.2.2.1		Complete Pre-Charter Risk&Complexity Assessment and determine Project Level	100%	1 hr	Tue 1/4/22	Tue 1/4/22
1.2.2.2		Complete Initiation Gate Risk&Complexity Assessment	100%	1 hr	Tue 1/4/22	Tue 1/4/22
1.2.3		Deliverable: Project Charter	100%	20 days	Tue 1/4/22	Tue 2/1/22
1.2.3.1		Develop Project Charter	100%	10 days	Tue 1/4/22	Tue 1/18/22
1.2.3.2		Review/Update Project Charter	100%	5 days	Tue 1/18/22	Tue 1/25/22
1.2.3.3		Approve Project Charter	100%	5 days	Tue 1/25/22	Tue 2/1/22
1.2.4		Project Charter complete	100%	0 days	Tue 2/1/22	Tue 2/1/22
1.2.5		4 2.1.1 KPMG - Project Kickoff Meeting	100%	6 days	Mon 2/7/22	Mon 2/14/22
1.2.5.1		Prepare presentation	100%	4 days	Mon 2/7/22	Thu 2/10/22
1.2.5.2		Schedule Kickoff meeting	100%	1 day	Fri 2/11/22	Fri 2/11/22
1.2.5.3		Conduct Kickoff meeting	100%	1 day	Mon 2/14/22	Mon 2/14/22
1.2.6	-,	Conduct Lessons Learned Meeting	0%	3 days	Tue 2/1/22	Fri 2/4/22
1.2.6.1		Schedule Lessons Learned meeting	0%	1 day	Tue 2/1/22	Wed 2/2/22
1.2.6.2		Conduct Lessons Learned meeting	0%	1 day	Wed 2/2/22	Thu 2/3/22
1.2.6.3		Record Lessons Learned	0%	1 day	Thu 2/3/22	Fri 2/4/22
1.2.7		Initiation Phase complete	0%	0 days	Fri 2/4/22	Fri 2/4/22
1.3		A Planning	65%	78 days	Wed 12/1/21	Fri 3/18/22
1.3.1		Deliverable: Project Schedule	100%	9 days	Mon 2/7/22	Thu 2/17/22

WBS 👻	Task Mode 🔻	Task Name	% • Complete •	Duration 👻	Start 👻	Finish 👻
1.3.1.1		Develop Project Schedule	100%	8 days	Mon 2/7/22	Wed 2/16/22
1.3.1.2		Review/Update Project Schedule	100%	0.5 days	Thu 2/17/22	Thu 2/17/22
1.3.1.3		Approve Project Schedule	100%	0.5 days	Thu 2/17/22	Thu 2/17/22
1.3.2		Project Schedule complete	100%	0 days	Thu 2/17/22	Thu 2/17/22
1.3.3		Contract Amendment	60%	21 days	Fri 2/18/22	Fri 3/18/22
1.3.3.1		Create Contract Amendment Based on Updated Schedule	100%	5 days	Fri 2/18/22	Thu 2/24/22
1.3.3.2		Review/Update Contract Amendment	50%	15 days	Fri 2/25/22	Thu 3/17/22
1.3.3.3		Approve Contract Amendment	0%	1 day	Fri 3/18/22	Fri 3/18/22
1.3.4		Contract Amendment Complete	0%	0 days	Fri 3/18/22	Fri 3/18/22
1.3.5		4 2.1.2 KPMG - Deliverable: Project Management Plan	76%	25 days	Mon 2/7/22	Fri 3/11/22
1.3.5.1		Develop Project Management Plan	100%	14 days	Mon 2/7/22	Thu 2/24/22
1.3.5.2		Review/Update Project Management Plan	50%	10 days	Fri 2/25/22	Thu 3/10/22
1.3.5.3		Approve Project Management Plan	0%	1 day	Fri 3/11/22	Fri 3/11/22
1.3.6		Project Management Plan complete	0%	0 days	Fri 3/11/22	Fri 3/11/22
1.3.7		4 2.1.3 KPMG - Deliverable: Staffing Plan	76%	25 days	Mon 2/7/22	Fri 3/11/22
1.3.7.1		Develop Staffing Plan	100%	14 days	Mon 2/7/22	Thu 2/24/22
1.3.7.2		Review/Update Staffing Plan	50%	10 days	Fri 2/25/22	Thu 3/10/22
1.3.7.3		Approve Staffing Plan	0%	1 day	Fri 3/11/22	Fri 3/11/22
1.3.8		Staffing Plan Complete	0%	0 days	Fri 3/11/22	Fri 3/11/22
1.3.9		Project Budget - Based on Contract	0%	3 days	Mon 2/7/22	Wed 2/9/22
1.3.9.1		Prepare Project Budget	0%	1 day	Mon 2/7/22	Mon 2/7/22
1.3.9.2		Review/Update Project Budget	0%	1 day	Tue 2/8/22	Tue 2/8/22
1.3.9.3		Approve Project Budget	0%	1 day	Wed 2/9/22	Wed 2/9/22
1.3.10		Project Budget complete	0%	0 days	Wed 2/9/22	Wed 2/9/22
1.3.11		Deliverable: Project Spending Plan	0%	3 days	Mon 2/7/22	Wed 2/9/22
1.3.11.1		Prepare a Project Spending Plan	0%	1 day	Mon 2/7/22	Mon 2/7/22
1.3.11.2		Review/Update Project Spending Plan	0%	1 day	Tue 2/8/22	Tue 2/8/22
1.3.11.3		Approve Project Spending Plan	0%	1 day	Wed 2/9/22	Wed 2/9/22
1.3.12		Project Spending Plan complete	0%	0 days	Wed 2/9/22	Wed 2/9/22
1.3.13		Complete the Planning Gate R&C Assessment	0%	0.5 days	Wed 12/1/21	Wed 12/1/21
1.3.14		Conduct Lessons Learned Meeting	0%	5 days	Mon 3/14/22	Fri 3/18/22
1.3.14.1		Schedule Lessons Learned meeting	0%	3 days	Mon 3/14/22	Wed 3/16/22
1.3.14.2		Conduct Lessons Learned meeting	0%	1 day	Thu 3/17/22	Thu 3/17/22
1.3.14.3		Record Lessons Learned	0%	1 day	Fri 3/18/22	Fri 3/18/22
1.3.15		Planning Phase complete	0%	0 days	Fri 3/18/22	Fri 3/18/22
1.4		4 Execution	0%	153 days	Wed 3/2/22	Fri 9/30/22
1.4.1		▲ KPMG Tasks	0%	150 days	Wed 3/2/22	Wed 9/28/22

WBS 👻	Task Mode ▼	Task Name	% Complete 🔻	Duration 💂	Start 👻	Finish
1.4.1.1		▲ Core Claims	0%	48 days	Wed 3/2/22	Mon 5/9/22
1.4.1.1.1	-5	2.2.B.ii - Conduct As-Is Working Sessions for Core Claims	0%	20 days	Wed 3/2/22	Tue 3/29/22
1.4.1.1.2		2.2.B.v - Core Claims As-Is Report Completion	0%	0 days	Fri 4/8/22	Fri 4/8/22
1.4.1.1.3		2.4 - Core Claims To Be Business Processes and Corres Tech Func & Non-Func Requirements Due	0%	0 days	Mon 5/2/22	Mon 5/2/22
1.4.1.1.4		2.5.B.ii - Core Claims To-Be Working Sessions	0%	20 days	Wed 3/30/22	Tue 4/26/22
1.4.1.1.5		2.5.B.iv - Core Claims To Be Reports Due	0%	0 days	Mon 5/9/22	Mon 5/9/22
1.4.1.2		Continued Claims	0%	50 days	Fri 3/25/22	Fri 6/3/22
1.4.1.2.1	÷	2.2.B.ii - Conduct As-Is Working Sessions for Continued Claims	0%	20 days	Fri 3/25/22	Thu 4/21/22
1.4.1.2.2		2.2.B.v - Continued Claims As-Is Report Completion	0%	0 days	Mon 5/9/22	Mon 5/9/22
1.4.1.2.3	->	2.4 - Continued Claims To Be Business Processes and Corres Tech Func & Non-Func Requirements Due	0%	0 days	Fri 5/27/22	Fri 5/27/22
1.4.1.2.4	-5	2.5.B.ii - Conduct Continued Claims To-Be Working Sessions	0%	20 days	Fri 4/22/22	Thu 5/19/22
1.4.1.2.5		2.5.B.iv - Continued Claims To Be Reports Due	0%	0 days	Fri 6/3/22	Fri 6/3/22
1.4.1.3	-5	▲ Employer/TPAs	0%	61 days	Fri 4/29/22	Mon 7/25/22
1.4.1.3.1	-5	2.2.B.ii - Conduct As-Is Working Sessions for Employers/TPAs	0%	20 days	Fri 4/29/22	Thu 5/26/22
1.4.1.3.2	-3	2.2.B.v - Employers/TPAs As-Is Report Completion	0%	0 days	Mon 6/13/22	Mon 6/13/22
1.4.1.3.3	->	2.4 - Employers/TPAs To Be Business Processes and Corres Tech Func & Non-Func Requirements Due	0%	0 days	Mon 7/11/22	Mon 7/11/22
1.4.1.3.4	-5	2.5.B.ii - Conduct Employers/TPAs To-Be Working Sessions	0%	20 days	Fri 5/27/22	Thu 6/23/22
1.4.1.3.5	-5	2.5.B.iv - Employers/TPAs To Be Reports Due	0%	0 days	Mon 7/25/22	Mon 7/25/22
1.4.1.4		▲ Initial Claims	0%	50 days	Fri 5/27/22	Fri 8/5/22
1.4.1.4.1		2.2.B.ii - Conduct As-Is Working Sessions for Initial Claims	0%	20 days	Fri 5/27/22	Thu 6/23/22
1.4.1.4.2	-3	2.2.B.v - Initial Claims As-Is Report Completion	0%	0 days	Mon 7/18/22	Mon 7/18/22
1.4.1.4.3	->	2.4 - Initial Claims To Be Business Processes and Corres Tech Func & Non-Func Requirements Due	0%	0 days	Fri 7/29/22	Fri 7/29/22
1.4.1.4.4		2.5.B.ii - Conduct Initial Claims To-Be Working Sessions	0%	20 days	Mon 6/27/22	Fri 7/22/22
1.4.1.4.5		2.5.B.iv - Initial Claims To Be Reports Due	0%	0 days	Fri 8/5/22	Fri 8/5/22
1.4.1.5		Other Populations	0%	64 days	Mon 6/20/22	Fri 9/16/22
1.4.1.5.1		2.2.B.ii - Conduct As-Is Working Sessions for All Other Populations	0%	20 days	Mon 6/20/22	Fri 7/15/22
1.4.1.5.2		2.2.B.v - All Other Populations As-Is Report Completed	0%	0 days	Fri 8/5/22	Fri 8/5/22
1.4.1.5.3	-5	2.4 - All Other Populations To Be Business Processes and Corres Tech Func & Non-Func Requirements Due	0%	0 days	Fri 8/12/22	Fri 8/12/22
1.4.1.5.4		2.5.B.ii - Conduct All Other Populations To Be Working Sessions	0%	20 days	Fri 8/19/22	Thu 9/15/22
1.4.1.5.5		2.5.B.iv - All Other Populations To Be Reports Due	0%	0 days	Fri 9/16/22	Fri 9/16/22
1.4.1.6	-5	Reports, Plans & Assessments	0%	33 days	Fri 8/12/22	Wed 9/28/22
1.4.1.6.1		2.2.B.vi Final As-Is Report	0%	0 days	Fri 8/12/22	Fri 8/12/22
1.4.1.6.2	-,	2.3 - Assessment Report	0%	0 days	Fri 8/12/22	Fri 8/12/22

WBS 👻	Task Mode 🔻	Task Name	% Complete 🔻	Duration 👻	Start 👻	Finish 🚽
1.4.1.6.3		2.5.B.iii - Potential Benefit Analysis	0%	0 days	Fri 8/26/22	Fri 8/26/22
1.4.1.6.4		2.5.B.v - Final To Be Reports Due	0%	0 days	Fri 8/26/22	Fri 8/26/22
1.4.1.6.5		2.5.B.vi - Update Previously Developed as-Is Business Process Req's	0%	0 days	Fri 8/26/22	Fri 8/26/22
1.4.1.6.6	-,	2.6.C - Requirements Mgmt Plan Due	0%	0 days	Wed 9/28/22	Wed 9/28/22
1.4.1.6.7		2.7.C - Transition Plan Due	0%	0 days	Mon 8/29/22	Mon 8/29/22
1.4.1.6.8	-,	Organizational Change Management Report	0%	0 days	Wed 9/28/22	Wed 9/28/22
1.4.1.6.9		"How To Guide" and "Train the Trainer" OCM Sessions	0%	0 days	Wed 9/28/22	Wed 9/28/22
1.4.2		Conduct Lessons Learned Meeting	0%	3 days	Wed 9/28/22	Fri 9/30/22
1.4.2.1		Schedule Lessons Learned meeting	0%	1 day	Wed 9/28/22	Wed 9/28/22
1.4.2.2		Conduct Lessons Learned meeting	0%	1 day	Thu 9/29/22	Thu 9/29/22
1.4.2.3	-,	Record Lessons Learned	0%	1 day	Fri 9/30/22	Fri 9/30/22
1.5		Execution Phase complete	0%	0 days	Fri 9/30/22	Fri 9/30/22
1.6	-,	Monitoring and Controlling	0%	217 days	Wed 12/1/21	Thu 9/29/22
1.6.1		Manage Project Schedule	0%	160 days	Fri 2/18/22	Thu 9/29/22
1.6.2	-,	Manage Project Costs	0%	160 days	Thu 2/10/22	Wed 9/21/22
1.6.3		Manage Project Scope	0%	160 days	Fri 2/18/22	Thu 9/29/22
1.6.4		Manage Project Risks	0%	216 days	Wed 12/1/21	Wed 9/28/22
1.6.5		Manage Project Issues	0%	216 days	Wed 12/1/21	Wed 9/28/22
1.6.6		Manage Decisions	0%	216 days	Wed 12/1/21	Wed 9/28/22
1.6.7		Manage Action Items	0%	216 days	Wed 12/1/21	Wed 9/28/22
1.6.8		Manage Cybersecurity	0%	216 days	Wed 12/1/21	Wed 9/28/22
1.6.9		Update RTM	0%	216 days	Wed 12/1/21	Wed 9/28/22
1.6.10		Record Lessons Learned	0%	216 days	Wed 12/1/21	Wed 9/28/22
1.6.11		Prepare Regularly scheduled Status Reports	0%	216 days	Wed 12/1/21	Wed 9/28/22
1.6.12		Conduct Regularly scheduled Status Meetings	0%	216 days	Wed 12/1/21	Wed 9/28/22
1.6.13		Conduct Lessons Learned Meeting	0%	1 day	Wed 9/28/22	Wed 9/28/22
1.6.13.1		Schedule Lessons Learned meeting	0%	1 day	Wed 9/28/22	Wed 9/28/22
1.6.13.2		Conduct Lessons Learned meeting	0%	1 day	Wed 9/28/22	Wed 9/28/22
1.6.13.3		Record Lessons Learned	0%	1 day	Wed 9/28/22	Wed 9/28/22
1.7		Monitoring and Controlling Phase Complete	0%	0 days	Wed 9/28/22	Wed 9/28/22
1.8		Project Closeout	0%	4.75 days	Wed 9/28/22	Tue 10/4/22
1.8.1		Schedule Project Closeout Meeting	0%	1 day	Wed 9/28/22	Wed 9/28/22
1.8.2		Deliverable: Project Closeout Report	0%	1.13 days	Thu 9/29/22	Fri 9/30/22
1.8.2.1		Develop Project Closeout Report	0%	0.5 days	Thu 9/29/22	Thu 9/29/22
1.8.2.2		Review/Update Project Closeout Report	0%	0.5 days	Thu 9/29/22	Thu 9/29/22
1.8.2.3		Approve Project Closeout Report	0%	1 hr	Fri 9/30/22	Fri 9/30/22
1.8.3		Project Closeout Report complete	0%	0 days	Fri 9/30/22	Fri 9/30/22

WBS 👻	Task Mode 🔻	Task Name 👻	% Complete 🔻	Duration 👻	Start 👻	Finish 👻
1.8.4		Conduct Knowledge Transfer	0%	0.5 days	Fri 9/30/22	Fri 9/30/22
1.8.5	->	Conduct Project Closeout meeting	0%	1 day	Fri 9/30/22	Mon 10/3/22
1.8.6		Conduct Lessons Learned Meeting	0%	1.13 days	Mon 10/3/22	Tue 10/4/22
1.8.6.1		Schedule Lessons Learned meeting	0%	1 hr	Mon 10/3/22	Mon 10/3/22
1.8.6.2		Conduct Lessons Learned meeting	0%	0.5 days	Mon 10/3/22	Tue 10/4/22
1.8.6.3		Record Lessons Learned	0%	0.5 days	Tue 10/4/22	Tue 10/4/22
1.9		Closeout Phase complete	0%	0 days	Tue 10/4/22	Tue 10/4/22

III. Resource Loaded Project Schedule

This project is currently in the Planning Phase. A resource loaded project schedule will be included in the OWP in the next quarterly report

IV. Project Spending Plan

This project is fixed priced based on identified deliverable based invoice events. A spend plan will be completed at the conclusion of the planning phase.

V. Project Organization and Methodology Project Organizational Chart

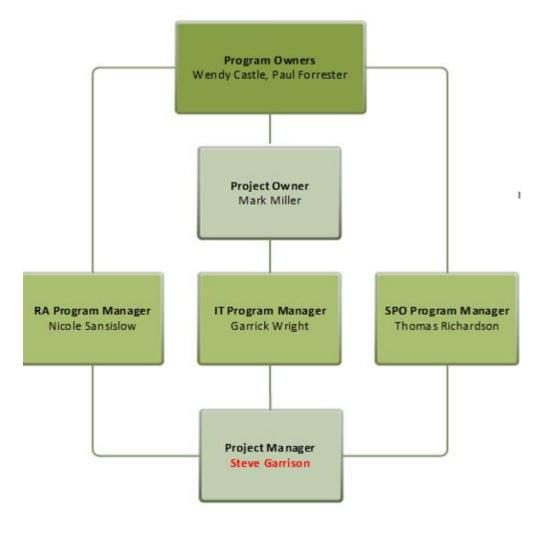


Figure 1: Project Organization Chart

Project Management Methodology

DEO will use a project management methodology in compliance with project management standard rule 60GG-2 F.A.C., project requirements and department experience with similar engagements. Predictability, accountability, and flexibility are key elements that must be embraced by the overall project management approach to ensure DEO's satisfaction and project success. Successful project management must include active and visible leadership, multiple controls and checkpoints with measurable outcomes, and engagement with all stakeholders. DEO believes strong project management is critical throughout the life of any successful project.

For this project, DEO's project management will include the following specific elements, in addition to our standard methodology:

- The project management team will advise leadership on areas of concern and will propose solutions to mitigate risk.
- Vendors will respond to inquiries or requests from DEO within one business day from receipt.
- In the case where additional time is needed for a task, vendors will provide an estimate, which must be approved by the DEO Project Manager.
- At the end of the contract, vendors will provide final copies of all reports in electronic format for archive purposes.

DEO's project management approach will utilize the technical skills, tools, and techniques needed to succeed, as well as the dedication to accountability, resource commitment, and organizational focus. Project success will be the result of active communication among all individuals, understanding everyone's role in the project, and clear delineation of responsibilities.

DEO believes successful project management hinges on the following:

- Clearly established project goals and requirements
- Ongoing assessment of quality against established standards
- Constant measurement of success against established deliverables and milestones
- Personal presence and commitment of key project leadership
- Proactive identification and communication of risks and issues

Weekly Status Reporting

Vendors will be required to submit status reports throughout the project at several levels. The primary source of status information is the weekly written status report, which will communicate at minimum, the following information.

- **Project Status.** This section depicts the project status at a summary level using a red/yellow/green method supported by two to three essential questions that are answered to determine summary status. The red/yellow/green method is not meant to be a grading system but instead it is a way to easily identify the areas of the project that need the most attention in order to make the project successful.
- **Overview of Project Progress.** This section describes significant accomplishments achieved in the reporting period.
- **Overall Status.** This section provides a high-level overview of whether the project is on schedule, on budget, and on scope. A yellow or red status should be explained here in detail.
- **Project Milestones, Deliverables, and Latest Tasks.** This section contains the major deliverables of the project, their planned and actual completion dates, and their status.
- **Risks, Action Items, Issues, and Decisions.** This section will link to the project risk, action item, issue, and decision tracking tool. The project tracking tool contains all items tracked during the project.

Project Tracking

This section describes the "RAID" methodology for tracking risks, action items, issues, and decisions. DEO will follow a centralized approach that minimizes miscommunication or misinformation among project stakeholders. The Department will diligently maintain a project tracking log for each project, and a master log for the System Modernization project overall, a Microsoft Excel workbook with multiple tabs intended to capture the details and the latest attributes of items tracked by Project Managers.

VI. Project Risk Management Plan Risk & Complexity Assessment

The Risk & Complexity Assessment will be completed at the end of every Phase in the Project lifecycle. The Project Manager is responsible to complete this assessment with the assistance of project team members.

Risk & Complexity Assessments	Category
Pre-Charter Risk & Complexity Category	3
Initiation Gate Risk & Complexity Category	2
Planning Gate Risk & Complexity Category	2
Event Driven Risk & Complexity Category	

Project Risk Management

This project will follow the risk management processes outlined in the RA Modernization Program Risk Management Plan.

The master copy of this document is available in the <u>RA Modernization Program Library</u> in the Central Repository.

The risk management process helps the project team anticipate and respond to emerging risks throughout the duration of the project. The risk management process occurs throughout all phases of the project, from planning through execution and closeout. Project risks are logged and tracked in the Project Log Workbook (RAID Logs).

Figure 2 below illustrates the major activities associated with the key risk management process.

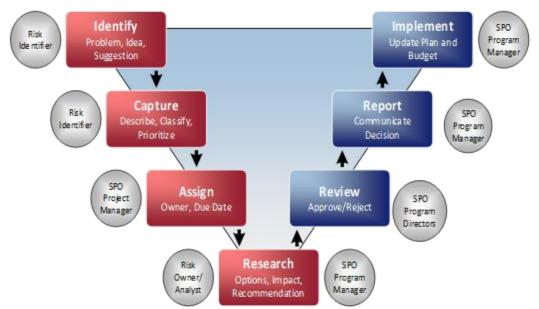


Figure 2: RA Modernization Program Risk Management Process

Action Items

Action items are unplanned tasks that occur during a project that are too small to be added to the schedule. These items must be within the scope of the project and are often tasks that support scheduled tasks, issue resolution, risk management, or some other aspect of the project. The action item log is created and maintained as part of the project tracking log.

Action items will be managed in the following manner:

- During status meetings, any stakeholder can raise an action item for discussion.
- The Project team will discuss the action item and determine if it warrants being monitored in the action item log.
- The project manager will enter the item in the log.
- The team will set the priority for the action item (high/medium/low), assign an action item owner, and set a planned completion date.
- At each subsequent status meeting, the action item(s) will be reviewed until they can be closed.

Issue Management

This project will follow the issue management processes outlined in the RA Modernization Program Issue Management Plan.

The master copy of this document is available in the <u>RA Modernization Program Library</u> in the Central Repository.

An issue is an immediate problem that needs resolution. Acknowledging and addressing issues quickly ensures that they do not impact the scope of the project. Project issues are logged and tracked in the Project Log Workbook (RAID Logs).

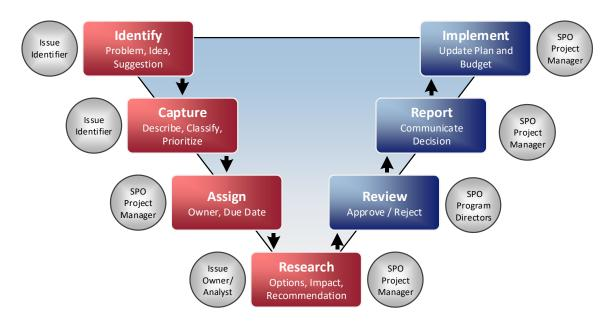


Figure 3: RA Modernization Program Issue Management Process

Decisions

Decisions are leadership answers to questions that arise during the project. The decision log is created and maintained as part of the project tracking log.

Decisions will be managed in the following manner:

- During status meetings, any stakeholder can raise a question that requires a decision.
- If the team determines a decision needs to be made, the project manager will enter it in the decision log.
- The team will discuss the impact to the project, assign a decision maker, and set a date for when the decision is needed.
- At each subsequent status meeting, the decision item(s) will be reviewed until they can be closed.

Change Management

This project will follow the change processes outlined in the RA Modernization Program Change Management Plan.

The master copy of this document is available in the <u>RA Modernization Program Library</u> in the Central Repository.

The *RA Modernization Change Management Plan*, defines the approach and provides the processes for initiating, defining, researching, evaluating, reviewing, prioritizing, managing cost, approving or rejecting the change requests (CRs), and communicating the status of the change that may affect the success of the BPO project.

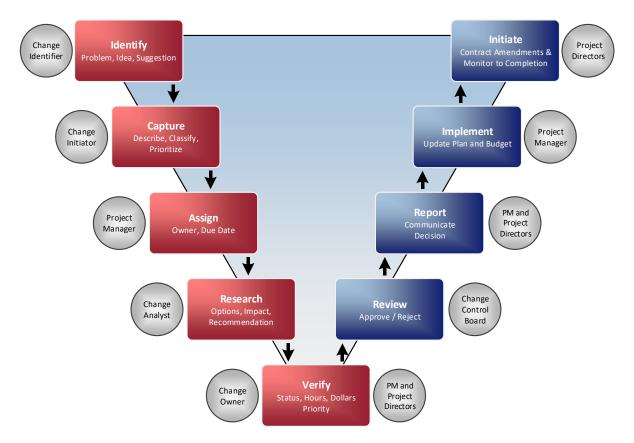


Figure 4:RA Modernization Program Change Management Process

Schedule Management

The project schedule for this project will be stored in the Central Repository 19 – BPO – Business Process Optimization Project Deliverables folder.

Schedule Maintenance

The project schedule maintenance is an on-going activity that tracks the work performed, the timeframes for when the work has been or will be completed and progress against the baseline work estimates and timelines. To effectively track the program progress, the project schedule is kept current, and reflects all work that needs to be performed, in accordance with the RA Modernization Program Schedule Management Plan.

If a change to the project schedule or scope is needed, the Project Manager may pursue a change request as described in the *RA Modernization Change Management Plan*.

Cost Management The tables below will be completed and used to define and track project costs during the Business Process Optimization Project.

	Cost M	anagement Plan	1	
Category	Description	Frequency	Deliverable	Cost

Column	Definition
Category	Type of expense
Description	Description of expense
Frequency	Describe whether the expense is annual or recurring or a one-
	time expense
Deliverable	List the deliverable associated with the expense
Cost	List the total expense in dollars e.g. \$0.00

REEMPLOYMENT ASSISTANCE SYSTEM MODERNIZATION 2202A SPECIAL CATEGORIES (100270) and Back of Bill (105174)

Projected Spend Plan Summary

as of 03/31/22

Appropriation	Description		July		August	Sep	otember	October	N	ovember	Dece	ember	Jan	uary	Feb	ruary	March	April	Мау		June	SFY 22-23	TOTAL
\$ 19,320,000	Maint & Ops	\$	154,603	\$	55,776	\$	1,500,497	\$ 161,74	5\$	42,210	\$	391,531	\$	840,586	\$	-	\$ 704,338	\$ 1,665,754	\$ 964,6	04 \$	922,184	\$ 12,416,172	\$ 19,320,000
\$ 15,510,000	Modernization (GR)	\$	44,678	\$	-	\$	-	\$ 39,03	2 \$	63,057	\$	307,396	\$	79,263	\$	14,400	\$ 5,153,173	\$ 4,712,070	\$ 3,032,8	38 \$	2,064,094	\$-	\$ 15,510,000
\$ 1,170,000	IV&V	\$	-	\$	-	\$	-	\$ 300,30	D \$	-	\$	- ;	\$	21,185	\$	-	\$ 421,485	\$ 148,796	\$ 88,2	03 \$	90,031	\$-	\$ 1,170,000
\$ 56,400,000	Modernization (ARPA)	\$	-	\$	-	\$	-	\$-	\$	-	\$	- ;	\$	-	\$	-	\$ -	\$ -	\$-	\$	606,035	\$ 55,793,965	\$ 56,400,000
\$ 92,400,000	Monthly Grand Totals	\$	199,280	\$	55,776	\$	1,500,497	\$ 501,07	7 \$	105,267	\$	698,927	\$	641,034	\$	14,400	\$ 6,278,996	\$ 6,526,619	\$ 4,085,6	45 \$	3,682,344	\$ 68,210,137	\$ 92,400,000

Quarterly Expenditures	\$3,060,824
	Q1 & Q2

\$ \$ \$	87,570,000	Appropriation Reserve Released							Projecto		elease Plan Su of 03/31/22	mma	ary								
			July	August	September		October	No	vember	[December	J	January	February	March	April	May	Ju	une	SFY 22-23	TOTAL
1	100270	Release	\$ 1,207,500		\$ 1,207,488					\$	1,207,506				\$ 21,845,621					\$ 10,531,885	\$ 36,000,000
		Expenditures	\$ 199,280	\$ 55,776	\$ 1,500,497	\$	501,077	\$	105,267	\$	698,927	\$	541,034	\$ 14,400	\$ 6,278,996	\$ 6,526,619	\$ 4,085,645	\$3	3,076,308	\$ 12,416,172	\$ 36,000,000
		Release Balance	\$ 1,008,220	\$ 952,444	\$ 659,435	\$	158,358	\$	53,091	\$	561,670	\$	20,636	\$ 6,236	\$ 15,572,860	\$ 9,046,241	\$ 4,960,596	\$1	1,884,287	\$ 0	
1	105174	Release																		\$ 55,793,965	\$ 55,793,965
		Expenditures				1									\$ -	\$ -	\$ 	\$	606,035	\$ 55,793,965	\$ 56,400,000
		Release Balance	\$ -	\$ -	\$-	\$	-	\$	-	\$	-	\$	-	\$ -	\$ -	\$ -	\$ - 5	\$	(606,035)	\$ (606,035)	

RELEASE NEEDS	July	August	September	October	November	December	January	February	March	April	Мау	June	SFY 22-23	
100270	-	-	-	-	-	-	-							\$0
105174											606,035			\$606,035
					_							_		
				Needed Quar	terly Releases	\$0	\$0			\$0	\$606,035			606,035
						Q1 & Q2	Q3			100270 - Q4	105174 - Q4			

\$6,834,431 Q3

						-	Q1 & Q2	Q3			100270 - Q4	105174 - Q4		-	· · · · ·
						•									
						Release Balan	ces with Addition	al Quarterly Rele	ases						
		July	August	September	October	November	December	January	February	March	April	Мау	June	SFY 22-23	TOTAL
100270	Release	\$1,207,500	\$0	\$1,207,488	\$0	\$0	\$1,207,506	\$0	\$0	\$21,845,621	\$0	\$0	\$0	\$10,531,885	\$36,000,000
	Addtl Qtrly Releases						\$0		\$0		\$0				\$0
	Expenditures	\$199,280	\$55 <i>,</i> 776	\$1,500,497	\$501,077	\$105,267	\$698,927	\$541,034	\$14,400	\$6,278,996	\$6,526,619	\$4,085,645	\$3,076,308	\$12,416,172	\$36,000,000
	Release Balance	\$1,008,220	\$952,444	\$659 <i>,</i> 435	\$158,358	\$53,091	\$561,670	\$20,636	\$6,236	\$15,572,860	\$9,046,241	\$4,960,596	\$1,884,287	\$0	\$1
105174	Release											\$606 <i>,</i> 035		\$55,793,965	\$56,400,000
	Addtl Qtrly Releases														\$0
	Expenditures									\$0	\$0	\$0	\$606 <i>,</i> 035	\$55,793,965	\$56,400,000
	Release Balance	\$0	\$0	\$0	\$0	\$0	\$0	\$0	\$0	\$0	\$0	\$606,035	\$0	\$0	\$0

\$14,294,608
Q4

РО	Recurring	Start Date	End Date	Vendor	Contract #	UCMNT - De
B963FA	Y	7/1/2021	6/30/2022	Insight Public Sector		Alteryx
B8CFB3	Y	2/26/2021	6/30/2022	Insight Public Sector		ALTERYX 3 additional
						Licenses (renewal)
B87002	Y	1/1/2021	12/31/2021	Neustar		Annual Renewal of G
						(FIRRE); Emergency P
		= // /2.2.2.1	c /20 /2020			of 2)
B94500	Y	7/1/2021	6/30/2022	SHI	C3081	Azure Cloud Services
						Cloud (just the RA po
						funding of this will be
04524	N N	10/1/2021	c /20 /2022		62002	Cloud
B94534	Y	10/1/2021	6/30/2022	SHI	C3082	Azure Cloud Services Cloud
B8E635	Y	4/16/2021	4/16/2022	<u>сы</u>		Box.Com Enterprise l
B85D5E	Y	12/16/2020				CA Automic Licensing
DOJDJL	1	12/10/2020	771372022	5111		(renewal)
B93501	Y	7/1/2021	6/30/2022	Centurylink		eFax/Cloud Service in
000001		,,1,2021	0,00,2022			CONNECT
B901AD	U	7/12/2021	3/30/2022	DLT Solutions	C3055	Extended Support for
	_	-,,	-,,			(CONNECT)
B8D581	Y	3/29/2021	3/30/2022	Fairfax Data Systems		IBM Cloud Pak in sup
						(subscription)
B86685	Y	1/1/2021	6/30/2022	DISYS	C2957	IT Staff Augmentation
B9128C	Y	7/1/2021		Tal Search Group	C3021	IT Staff Augmentation
B857CA	Y	12/14/2020		Digital Intelligence Systems	C2933	IT Staff Augmentation
B9221A	Y	7/1/2021			C3024	IT Staff Augmentation
B84B25	Y	12/1/2020		TekBank Consultants	C2930	IT Staff Augmentation
B893AE	Y	12/1/2020			C2927	IT Staff Augmentation
B9C0F2	Y	8/30/2021		Gejits Infotech Inc.	C3128	IT Staff Augmentation
B8668F	Y	1/1/2021		Vitaver & Associates	C2958	IT Staff Augmentation
B91400	Y	7/1/2021			C3023	IT Staff Augmentation
B9B033	Y	8/16/2021		SGS Technologies	C3129	IT Staff Augmentation
B9D290	Y	9/27/2021		Gejits Infotech Inc.	C3179	IT Staff Augmentation
B91B4D	Y	7/1/2021		Kyra Solutions	C3025	IT Staff Augmentation
B90CAC	Y	7/1/2021		Creative Consulting	C3018	IT Staff Augmentation
B91629	Y	7/1/2021		Strategic IT Alignment	C3019	IT Staff Augmentation
B871DC	Y	1/6/2021		SGS Technologies	C2934	IT Staff Augmentation
BAC3E0	Y	3/29/2022		RamcoTek Consulting LLC	C3283	IT Staff Augmentation
B8485E	Y	12/1/2020			C2931	IT Staff Augmentation
BA3092	Y	12/3/2021		Inquest LLC	C3211	JoeSandbox License a
						(Sandbox for Metade
BA242B	Y	1/1/2022	12/31/2023	Insight Public Sector		License Renewal for E
				-		(CONNECT) plus QAS
						(Emergency)
BA274B	Y	12/9/2021	12/8/2022	SHI		Metadefender Licens
B912A4	N	4/30/2021	6/30/2022	Immix Technologies	C3050	Pega Consulting Hou
						estimate)
BA6C52	N	4/30/2021	6/30/2022	Immix Technologies		Pega Services
BA4DB3	Y	1/1/2022		Immix Technologies		Pega Licenses
BA30BE	N	12/2/2021	6/30/2022	Dell		PowerEdge R440 Serv
						for Metadefender)
BA2C4E	Y	12/16/2021	12/15/2022	Presidio		Red Hat Linux Server
						Subscription for DR 1
B93785	Y	6/1/2021	5/31/2022	SHI	C3076	SHI - Microsoft Dynar
						Protection
BA09EC	Y	10/25/2021	10/24/2022	Presidio		Smartnet 5-Year Flex
						IT portion)
B96B51	Y	7/1/2021	6/30/2022	OpenText, Inc.		Software Licenses for
						support of CONNECT
						Purchase)
B9F16D	Y	12/25/2021	6/30/2022	OpenText, Inc.		Support Renewal for
						Software (CONNECT)
B8EE53	Y	6/1/2021	5/31/2022	SHI		TOAD Licenses and N
						CONNECT
B931D4	U	7/12/2021	6/30/2022	World Wide Technologies		Uipath Licensing (BO
						Mon

						21	-22 Spend UCMN				
scription	July	August	September	October	November	December	January	February	March	April	Ν
	41,444.88										
Designer											
eoPoint Software											
urchase (Year 1											
- Commercial				62,820.53						75,000.00	7
rtion) The moved to Gov											
- Government										75,000.00	-
icenses										210,646.00	
(UC4) for DR											-
support of											
⁻ Oracle Database			21,716.36								
			21,710.30								
port of CONNECT										357,846.72	
n						35,776.00				83,200.00	-
n		15,960.00	(15,162.00)	15,200.00	-	(2,280.00)				31,920.00	-
י ו			24,768.00	12,528.00		23,040.00	-			34,704.00	-
1						48,128.00				16,544.00	-
י ז						59,586.24	22,992.53			15,605.92 7,500.00	-
n				40.000.00					40.004.00		
า า		12,096.00	12,672.00	12,096.00	11,340.00	11,232.00	9,540.00 13,904.00		12,384.00	12,672.00 13,904.00	
n										14,161.00	-
י ז		15,120.00 12,600.00	13,200.00	30,960.00 13,200.00	12,600.00	28,800.00 11,400.00	15,120.00 11,400.00		15,840.00 12,000.00	15,120.00 13,200.00	-
n			8,100.00	14,940.00	18,270.00	17,910.00	-		16,020.00	18,540.00	-
า						33,055.00				11,758.33	
n						38,400.00				39,900.00	-
nd Support fender)										50,532.00	
Experian QAS							220,126.65		-		
for Pega											
es and Support						75,659.60					
rs (monthly									549,623.75	330,000.00	33
5 (montiny											
									98,470.58	196,941.16	19
ver (for Sandbox						4,952.00					
Software						5,872.50					
YR						5,672.50					
nics Fraud											
Plan (just the RA-										41,059.00	
· HP ExStream in	113,157.84										
(Emergency											
HP ExStream							47,502.81				
(app dev team)							,				
laintenace for											
			1 405 000								
rs) thly Grand Totals	154,602.72	55,776.00	1,435,202.75 1,500,497.11	161,744.53	42,210.00	391,531.34	340,585.99	-	704,338.33	1,665,754.13	96
		-							-		
			2,306,361.70 Q1 & Q2				1,044,924.32 Q3			3,552,541.52 Q4	
		L				L			L	.	

								;	22-23 Spend UCM	NT						
May	June	SFY 21/22 Oblig	July	August	September	October	November	December	January	February	March	April	May	June	SFY 22/23 Oblig	2-Year Cost
	5,693.16	41,444.88 5,693.16	41,444.88											5,693.16	41,444.88 5,693.16	82,889.76 11,386.32
		-	9,500.00	9,500.00	9,500.00	9,500.00	9,500.00	9,500.00	9,500.00	9,500.00	9,500.00	9,500.00	9,500.00	9,500.00	114,000.00	114,000.00
75,000.00	75,000.00	287,820.53	75,000.00	75,000.00	75,000.00	75,000.00	75,000.00	75,000.00	75,000.00	75,000.00	75,000.00	75,000.00	75,000.00	75,000.00	900,000.00	1,187,820.53
75,000.00	75,000.00	287,020.33	73,000.00	73,000.00	75,000.00	75,000.00	73,000.00	75,000.00	75,000.00	75,000.00	75,000.00	75,000.00	73,000.00	73,000.00	500,000.00	1,107,020.33
75,000.00	100,000.00	250,000.00	35,000.00	35,000.00	35,000.00	35,000.00	35,000.00	35,000.00	35,000.00	35,000.00	35,000.00	35,000.00	35,000.00	35,000.00	420,000.00	670,000.00
		210,646.00										210,646.00			210,646.00	421,292.00
72,401.00		72,401.00											72,401.00		72,401.00	144,802.00
		-	9,500.00	9,500.00	9,500.00	9,500.00	9,500.00	9,500.00	9,500.00	9,500.00	9,500.00	9,500.00	9,500.00	9,500.00	114,000.00	114,000.00
		21,716.36			21,716.36										21,716.36	43,432.72
		357,846.72										357,846.72			357,846.72	715,693.44
18,304.00	18,304.00	155,584.00	18,304.00	18,304.00	18,304.00	18,304.00	18,304.00	18,304.00	18,304.00	18,304.00	18,304.00	18,304.00	18,304.00	18,304.00	219,648.00	375,232.00
15,960.00	15,960.00	77,558.00	15,960.00	15,960.00	15,960.00	15,960.00	15,960.00	15,960.00	15,960.00	15,960.00	15,960.00	15,960.00	15,960.00	15,960.00	191,520.00	269,078.00
11.000.00	11 000 00	-	20,437.67	20,437.67	20,437.67	20,437.67	20,437.67	20,437.67	20,437.67	20,437.67	20,437.67	20,437.67	20,437.67	20,437.61	245,251.98	245,251.98
11,880.00 16,544.00	11,880.00 16,544.00	118,800.00 97,760.00	11,880.00 16,544.00	142,560.00 198,528.00	261,360.00 296,288.00											
15,605.92	15,605.92	106,404.00	15,605.92	15,605.92	15,605.92	15,605.92	15,605.92	15,605.92	15,605.92	15,605.92	15,605.92	15,605.92	15,605.92	15,605.92	198,528.00	293,675.04
7,500.00	7,500.00	45,492.53	7,500.00	7,500.00	7,500.00	7,500.00	7,500.00	7,500.00	7,500.00	7,500.00	7,500.00	7,500.00	7,500.00	7,500.00	90,000.00	135,492.53
7,500.00	7,500100	-	16,466.67	16,466.67	16,466.67	16,466.67	16,466.67	16,466.67	16,466.67	16,466.67	16,466.67	16,466.67	16,466.67	16,466.67	197,600.04	197,600.04
12,672.00	12,672.00	119,376.00	12,672.00	12,672.00	12,672.00	12,672.00	12,672.00	12,672.00	12,672.00	12,672.00	12,672.00	12,672.00	12,672.00	12,672.00	152,064.00	271,440.00
13,904.00	13,904.00	55,616.00	13,904.00	13,904.00	13,904.00	13,904.00	13,904.00	13,904.00	13,904.00	13,904.00	13,904.00	13,904.00	13,904.00	13,904.00	166,848.00	222,464.00
14,161.00	14,161.00	42,483.00	14,161.00	14,161.00	14,161.00	14,161.00	14,161.00	14,161.00	14,161.00	14,161.00	14,161.00	14,161.00	14,161.00	14,161.00	169,932.00	212,415.00
15,120.00	15,120.00	151,200.00	15,120.00	15,120.00	15,120.00	15,120.00	15,120.00	15,120.00	15,120.00	15,120.00	15,120.00	15,120.00	15,120.00	15,120.00	181,440.00	332,640.00
13,200.00	13,200.00	126,000.00	13,200.00	13,200.00	13,200.00	13,200.00	13,200.00	13,200.00	13,200.00	13,200.00	13,200.00	13,200.00	13,200.00	13,200.00	158,400.00	284,400.00
18,540.00	18,540.00	130,860.00	18,540.00	18,540.00	18,540.00	18,540.00	18,540.00	18,540.00	18,540.00	18,540.00	18,540.00	18,540.00	18,540.00	18,540.00	222,480.00	353,340.00
11,758.33 15,600.00	11,758.33 15,600.00	68,329.99 31,200.00	11,758.33 15,600.00	11,758.34 15,600.00	11,758.34 15,600.00	11,758.34 15,600.00	11,758.34 15,600.00	11,758.34 15,600.00	141,100.01 187,200.00	209,430.00 218,400.00						
13,800.00	13,800.00	105,900.00	13,800.00	13,800.00	13,800.00	13,800.00	13,800.00	13,800.00	13,800.00	13,800.00	13,800.00	13,800.00	13,800.00	13,800.00	165,600.00	271,500.00
		50,532.00										50,532.00		.,	50,532.00	101,064.00
		220,126.65							220,126.65						220,126.65	440,253.30
		75,659.60						75,659.60							75,659.60	151,319.20
330,000.00	330,000.00	1,539,623.75	111,651.28	111,651.28	111,651.28	111,651.29	111,651.29	111,651.29	111,651.29	111,651.29	111,651.29	111,651.29	111,651.29	111,651.29	1,339,815.45	2,879,439.20
196,941.16	196,941.16	689,294.06	111,031.20	111,051.20	111,051.20	111,031.23	111,051.25	111,031.25	111,051.25	111,031.25	1,259,974.80	111,051.25		111,001.20	1,259,974.80	1,949,268.86
190,941.10	190,941.10	- 089,294.00									3,288,206.40				3,288,206.40	3,288,206.40
		4,952.00									0,200,200110				-	4,952.00
		5,872.50						5,872.50							5,872.50	11,745.00
		-												650,859.00	650,859.00	650,859.00
		41,059.00				41,059.00									41,059.00	82,118.00
		113,157.84	113,157.84												113,157.84	226,315.68
		47,502.81	95,005.62												95,005.62	142,508.43
		47,502.01	93,003.0Z												55,005.02	142,508.45
712.41		712.41											712.41		712.41	1,424.82
		1,435,202.75													-	1,435,202.75
964,603.82	922,183.57	6,903,827.54	741,713.21	492,104.87	513,821.23	533,163.88	492,104.88	573,636.98	712,231.53	492,104.89	5,040,286.09	1,111,129.61	565,218.30	1,148,656.99	12,416,172.46	19,320,000.00
		6,903,827.54		Γ	3,346,545.05]	6,244,622.51]	2,825,004.90			12,416,172.46	19,320,000.00
				1	Q1 & Q2			L	Q3		l	Q4				

Cloud Migration (laaS)				21-22 Spend Plan R	A Modernization				22-23 Spend Plan RA Modernization	
PO Recurring Start Date End Date Vendor Contra B9E668 N 9/23/2021 9/23/2021 SHI - B972A9 N 7/1/2021 6/30/2022 Presidio - BA2ED4 P 11/30/2021 11/29/2022 Mythics C3280 BA346A Y 1/1/2022 12/31/2022 OpenText Corp C3284	act # Description Visio Licenses for Business Analysts Palo Alto Panorama+VM Series Oracle Universal Licensing & Support for Connect Database HP Exstream Software (for Cloud Migration - formerly BA2C09)	July August 44,677.60	September October 2,924.55	November December January Image: State of the state	February March 4,513,720.89 60,505.32		SFY 21/22 Oblig July 2,924.55 - 44,677.60 - 4,513,720.89 - 60,505,32 -	August September October November - - - - - - - - - - - - - - - - - - - - - - - -	December January Febr - - - - - - - - - - - - - - - - - -	bruary March April May June SFY 22/23 Proj Cost 2-Year Cost - - - - - 2,924.55 - - - - 44,677.60 - - - 1,132,704.63 5,646,425.52 - - - - 60,505.32 121,010.64
BA346A Y 1/1/2022 12/31/2022 OpenText Corp C3284 BAB434 Y 4/1/2022 3/31/2023 OpenText Corp C3306 BA1497 N 10/29/2021 6/30/2022 GTS C2191 - A	OpenText - HP ExStream Consultant Services			84,494.30	60,505.32	12,750.00 781,977.32 433,235.81 433,235.8	60,505.32 - 12,750.00 - 1 1,732,943.24 -		- 60,505.32 	- - - - - 60,505.32 121,010.64 - - - - - 12,750.00 - - - - - 1,732,943.24
N Image: Normal Science of Control Science of Con	Proposal) UFT Licenses for Modernization Totals	44,677.60 -	- 2.924.55	- 84,494.30 -	- 4,574,226.21	2,288,048.00 95,970.56 . 3,178,745.88 433,235.81 433,235.8	2,288,048.00 - 95,970.56 - 1 8,751,540.16	- - - - - - - - - - - - - - - -	- 95,970.56 	,288,048.00 - - 2,288,048.00 4,576,096.00 - - - - 95,970.56 191,941.12 - - - - - - - ,288,048.00 - - - 3,577,228.51 12,328,768.67
Data Warehouse Management (DW)PORecurringStart DateEnd DateVendorContraBA2F67Y12/23/202112/22/2022Insight Public SectorC3281		July August		November December January		April May June	SFY 21/22 Oblig July 93,096.96 -	August September October November - - - -		bruary March April May June SFY 22/23 Proj Cost 2-Year Cost - - - - 93,096.96 186,193.92
B89955 Y 5/4/2021 5/5/2022 SHI - B85E62 Y 12/15/2021 12/14/2023 Carahsoft -	Tableau Server Core and Tableau Creator Licenses for RA (will be renewed in May '22) Snowflake Subscription Licensing & Training for Data Warehouse Totals					170,944.74 93,096.96 170,944.74	- 170,944.74			- - 170,944.74 - 170,944.74 341,889.48 - - - - - - - - - - - - - - - - - - - - - - - - - - 170,944.74 - 264,041.70 528,083.40
Cloud Application Performance Mgmt PO Recurring Start Date End Date Vendor Contra Y 2/1/2022 6/30/2023 6/30/2023 6/30/2023 6/30/2023	act # Description AppDynamics - Included in base costs	July August	September October	November December January		April May June	SFY 21/22 Oblig July 	August September October November - - - -		- - 170,944.74 - 264,041.70 528,083.40 bruary March April May June SFY 22/23 Proj Cost 2-Year Cost - - - 987,522.00 987,522.00 987,522.00
SDLC - DevOps	ServiceNow - Included in base costs Totals							- - - - - - - - - - - - - - - -		- -
PO Recurring Start Date End Date Vendor Contra Image: Start Date Image: Start Date Image: Start Date Image: Start Date Image: Start Date Image: Start Date Image: Start Date Image: Start Date Image: Start Date Image: Start Date Image: Start Date Image: Start Date Image: Start Date Image: Start Date Image: Start Date Image: Start Date	act # Description Tool/Professional Services Totals	July August		November December January - - -	February March	April May June 368,105.84 368,10	SFY 21/22 Oblig July 368,105.84 - - - 368,105.84 -	August September October November - - - - - - - - - - - -	December January Febr - - - - - - - - -	bruary March April May June SFY 22/23 Proj Cost 2-Year Cost - - - - 368,105.84 - - - - 368,105.84 - - - - - - - - - - - - - - -
.NET and ORM Upgrade - John RamosPORecurringStart DateEnd DateVendorContraB9D823N9/14/20219/13/2022SHINA	act # Description Visual Studio Licenses 2019 Pro	July August	September October 15,307.50 - - 15.307.50	November December January Image: Ima	February March	April May June	SFY 21/22 Oblig July 15,307.50 - - - 15,307.50 -	August September October November - - - - - - - -	December January Febr - - - - - -	bruary March April May June SFY 22/23 Proj Cost 2-Year Cost - - - - - 15,307.50 - - - - - 15,307.50
Incremental CX/UX Mobile-Responsive Software Transformation PO Recurring Start Date End Date Vendor Contra	act # Description CX/UX Projects	July August	September October			April May June	SFY 21/22 Oblig July - -	August September October November - - - -	December January Febr	bruary March April May June SFY 22/23 Proj Cost 2-Year Cost
8/5/2022 2/8/2023 9/2/2022 3/8/2023 10/3/2022 4/5/2023 10/31/2022 5/3/2023	CX/UX-Core Claims/Claims Status CX/UX-Continued Claims CX/UX-Employers and other TPAs CX/UX-Initial Claims					Image: Constraint of the second sec		- 939,738.91 939,738,91	939,738.91 939,738.91 939,738.91 939,738.91 939,738.91 939,738.91 939,738.91 939,738.91 939,738.91 939,738.91 939,738.91	939,738.915,638,433.46939,738.91939,738.915,638,433.46939,738.91939,738.91939,738.91-5,638,433.46939,738.91939,738.91939,738.91-5,638,433.46939,738.91939,738.91939,738.91-6,578,172.37,758,955.642,819,216.731,879,477.82939,738.91-23,493,472.75
Business Process Optimization (BPO) PO Recurring Start Date End Date Vendor Contra Image: Start Date Image:	BPO Projects	July August	September October			April May June		- 939,738.91 1,879,477.82 3,738,953.64 August September October November - - - -	3,738,955.64 3,758,955.64 3,7 December January Febr	,758,955.64 2,819,216.75 1,879,477.82 939,738.91 - 23,493,472.75 23,493,472.75 bruary March April May June SFY 22/23 Proj Cost 2-Year Cost - - - - - - -
2/24/2022 5/11/2022 3/21/2022 6/6/2022 4/25/2022 7/12/2022 5/23/2022 8/2/2022	BPO - Core Claims/Claims Status BPO - Continued Claims BPO - Employers and other TPAs BPO - Initial Claims Totals					140,666.67 140,666.67 140,666.67 140,666.67 140,666.67 140,666.67 140,666.67 281,333.34 422,000.0	7 422,000.01 - 7 281,333.34 140,666.67 7 140,666.67 140,666.67 7 140,666.67 140,666.67 1 844,000.02 422,000.01	7 140,666.67 - - - 7 140,666.67 140,666.67 - -		- - - - 422,000.01 - - - 140,666.67 422,000.01 - - - - 281,333.34 422,000.01 - - - - 281,333.34 422,000.01 - - - - 844,000.02 1,688,000.04
System and Software Integrator (SSI) PO Recurring Start Date End Date Vendor Contra 12/10/2021 2/21/2023 0 0 0 0 0		July August	 September October	November December January	 February March	140,666.67 281,333.34 422,000.0 April May June 267,524.07 267,524.07 267,524.07	SFY 21/22 Oblig July 7 802,572.21 267,524.01	August September October November		- - - 844,000.02 1,688,000.04 bruary March April May June SFY 22/23 Proj Cost 2-Year Cost 267,524.07 267,524.07 267,524.07 267,524.07 3,210,288.84 4,012,861.05
SOA and API Later End Date Vendor Contra PO Recurring Start Date End Date Vendor Contra		July August	 September October	November December January	 February March	267,524.07 267,524.07 267,524.07 April May June	SFY 21/22 Oblig July	August September October November	267,524.07 267,524.07 2 December January Febr	267,524.07 267,524.07 267,524.07 267,524.07 267,524.07 3,210,288.84 4,012,861.05 bruary March April May June SFY 22/23 Proj Cost 2-Year Cost
Y 12/22/2021 7/31/2022 Y 7/31/2022 1	API Layer Software Tool - ISF Estimate Configuration/Professional Services Totals					439,927.20 152,315.28 - 592,242.48 152,315.2	439,927.20 - 8 304,630.56 152,315.23 - - - 8 744,557.76 152,315.23	- - - - 3 152,315.28 - - - - - - 3 152,315.28 - -		- - - 439,927.20 - 439,927.20 879,854.40 - - - - 304,630.56 609,261.12 - - - - - - - - - - - - - - - - - - - - - - - - - - - - - - - - - - - - -
Rules EnginePORecurringStart DateEnd DateVendorContraY12/22/20217/31/2022YYYY7/31/2022YY	act # Description Rules Engne Software Tool - ISF Estimate Configuration/Professional Services	July August	September October	November December January	February March	April May June 97,084.85 97,084.85 148,200.00 148,200.00	SFY 21/22 Oblig July 97,084.85 97,084.85 0 296,400.00 148,200.00	AugustSeptemberOctoberNovember0148,200.00	DecemberJanuaryFebr	bruary March April May June SFY 22/23 Proj Cost 2-Year Cost - - - 97,084.85 - 97,084.85 194,169.70 - - - - 200,000 192,800.00 592,800.00
RA Help Center Start Date End Date Vendor		July August	September October	November December January	 February March	April May June	SFY 21/22 Oblig July	August September October November	December January Febr	Image: state of the state of
Y	RA Help Center Support License Renewal (12/2023) Totals						- 100,000.00 			100,000.00 100,000.00 100,000.00 100,000.00 1,200,000.00
Strategic Planning Office (SPO)PORecurringStart DateEnd DateVendorContraBA037CY10/20/20216/30/2022Beacon SystemsC3186B9E799N10/5/202110/4/2022CarahsoftC3232	Strategic Project Office Configuration Services for ServiceNow for the SPO	July August	September October	November December January 38,005.00 38,20.76 65,942.84	February March 205,177.50 31,582.80		SFY 21/22 Oblig July 0 824,645.56 97,600.03 6 281,156.18 51,803.20	57,000.00 57,000.00 57,000.00	December January Febr 97,600.08 97,600.08 -	bruary March April May June SFY 22/23 Proj Cost 2-Year Cost 97,600.08 97,600.08 97,600.08 97,600.12 1,171,201.00 1,995,846.56 - - - - - 207,213.04 488,369.22
BA267D N 11/17/2021 11/16/2022 SHI NA Image: Second system of the sy	Microsoft Project and Visio Licenses for SPO Totals			10,515.70 - 76,741.46 65,942.84	- 236,760.30) 198,203.39 198,203.39 340,466.0				- - - - 10,515.70 - - - - 10,515.70 97,600.08 97,600.08 97,600.12 1,378,414.04 2,494,731.48
PO Recurring Start Date End Date Vendor Contra Archive and Purge - TBD	act # Description Totals	July August	September October 	November December January	February March 	April May June - - -	SFY 21/22 Oblig July - - - -	August September October November - - - - - - - -	December January Febr - - - - - -	bruaryMarchAprilMayJuneSFY 22/23 Proj Cost2-Year Cost
PO Recurring Start Date End Date Vendor Contra Image: Start Date Image: Star	Archive Software/Hardware Tool - ISF Estimate Configuration/Professional Services	July August	September October	November December January Image: State of the state	February March	April May June Image: State Sta	- 1,126,850.00 - 142,350.69 	- - <td>December January Febr 142,350.69 142,350.69 1 - - - -</td> <td>142,350.69 142,350</td>	December January Febr 142,350.69 142,350.69 1 - - - -	142,350.69 142,350
Master Data Management and Interoperability - TBD PO Recurring Start Date End Date Vendor Contra	Archive Software/Hardware Tool - ISF Estimate	 July August	 September October	 November December January	 February March	April May June 300,000.0	- 1,269,200.69 SFY 21/22 Oblig July 0	9 142,350.69 142,350.69 142,350.69 August September October November	142,350.69 142,350.69 1 December January Febr	142,350.69 142,350.69 142,350.69 142,350.69 2,835,058.28 2,835,058.28 bruary March April May June SFY 22/23 Proj Cost 2-Year Cost bruary March April May June SFY 22/23 Proj Cost 2-Year Cost
Security Architecture Review Services (SAR)	Configuration/Professional Services Totals					430,424.3			130,424.37 - 130,424.37 -	Image: style styl
PORecurringStart DateEnd DateVendorContra12/8/20217/31/20227/31/20221000000000000000000000000000000000000	act # Description Consultant Services Totals	July August	September October - -	November December January	February March 	April May June 82,260.80 82,260.80 82,260.80 82,260.80 82,260.80 82,260.80 82,260.80 82,260.80 82,260.80			DecemberJanuaryFebr	bruary March April May June SFY 22/23 Proj Cost 2-Year Cost - - - 164,521.60 411,304.00 - - - - - - - - - - - - - - - - - -
Identity Management and Access Control Project - Al RehwinkelPORecurringStart DateEnd DateVendorContraB9E6ECN9/27/20219/27/2022Insight Public SectorC323107/1/202112/30/202200	act # Description WholAm Consulting Services for B2C for C2C (Phase 1) Phase 2 & Phase 3 (Staff & 3rd Party Admin)	July August	September October	NovemberDecemberJanuary67,840.00	February March	April May June 170,660.00	SFY 21/22 Oblig July 238,500.00 - - 619,859.00	August September October November - - 238,500.00 - 2 619,859.02 619,859.02 619,859.02	December January Febr - - - - 619,859.02 619,859.02 6 6	bruary March April May June SFY 22/23 Proj Cost 2-Year Cost - - - - 238,500.00 477,000.00 619,859.02 6619,859.02 6619,859.02 6619,859.02 619,859.02 7,438,308.26 7,438,308.26
Security Architecture Audit Project - TBD PO Recurring Start Date End Date Vendor Contra		July August	September October	- 67,840.00 - November December January	 February March	April May June		- -		- -
Shared Resource - Staff Augmentation	Does not start until FY 22/23 - ISF Estimate Totals								- 62,424.02 62,424.02 - 62,424.02	62,424.02 62,424.02 62,424.02 62,424.02 374,544.12 374,544.12 - - - - - - - - 62,424.02 62,424.02 62,424.02 62,424.02 374,544.12 374,544.12 62,424.02 62,424.02 62,424.02 62,424.02 374,544.12 374,544.12
PO Recurring Start Date End Date Vendor Contra B99D49 Y 8/2/2021 6/30/2022 Randstad C3147 B9A07B Y 8/1/2021 6/30/2022 Vitaver C3164 B99D4E Y 3/1/2022 6/30/2022 Vitaver C3148	App Dev Analyst App Dev Analyst App Architect	July August	September October 15,700.00	November December January 13,600.00	February March 42,560.00 14,400.00 13,400.00	32,700.00 16,700.00 16,700.0 17,333.33 17,333.33 17,333.33	SFY 21/22 Oblig July 0 85,880.00 14,440.00 0 151,700.00 16,700.00 3 65,399.99 17,333.33	August September October November 0 14,440.00 14,440.00 14,440.00 0 16,700.00 16,700.00 16,700.00 3 17,333.33 17,333.33 17,333.33	December January Febr 14,440.00 14,440.00 14,440.00 16,700.00 16,700.00 16,700.00 17,333.33 17,333.33 17,333.33	bruary March April May June SFY 22/23 Proj Cost 2-Year Cost 14,440.00 14,440.00 14,440.00 14,440.00 14,440.00 173,280.00 259,160.00 16,700.00 16,700.00 16,700.00 16,700.00 200,400.00 352,100.00 17,333.33 17,333.33 17,333.33 17,333.33 207,999.96 273,399.95
B9D5B1 Y 9/16/2021 6/30/2022 3K Technologies C3197 B9AA22 Y 8/13/2021 6/30/2022 IT Trailblazers C3166 B9CCCC Y 9/7/2021 6/30/2022 Creative Consulting C3202 BA6B17 Y 1/19/2022 6/30/2022 Vitaver C3271	Bus Analyst Bus Analyst App Architect App Dev Analyst		5,100.00		32,480.00 29,640.00	21,255.00 10,920.00 10,920.00 29,466.66 14,733.33 14,733.33 32,066.66 16,033.33 16,033.33	0 78,400.00 10,640.00 0 87,295.00 10,920.00 3 74,913.32 14,733.33 3 64,133.32 16,033.33	0 10,640.00 10,640.00 10,640.00 10,640.00 0 10,920.00 10,920.00 10,920.00 10,920.00 3 14,733.33 14,733.33 14,733.33 14,733.33 3 16,033.33 16,033.33 16,033.33 16,033.33	10,640.00 10,640.00 10,920.00 10,920.00 14,733.33 14,733.33 16,033.33 16,033.33	10,640.0010,640.0010,640.0010,640.00127,680.00206,080.0010,920.0010,920.0010,920.0010,920.0010,920.00131,040.00218,335.0014,733.3314,733.3314,733.3314,733.3314,733.3314,733.3314,733.3314,733.3316,033.3316,033.3316,033.3316,033.3316,033.3316,033.33192,399.96256,533.28
B9C690 Y 9/1/2021 6/30/2022 V2Soft C3196 B9DD0D Y 10/1/2021 6/30/2022 Tal Search C3201 B9DD15 Y 9/22/2021 6/30/2022 Tal Search C3195 B9DE23 Y 9/23/2021 6/30/2022 Ardent C3223	Qual Assurance Analyst Enterprise Architect Project Manager App Dev Analyst (Scrum Master)			18,361.20 9,458.80 16,856.00 15,141.00 14,720.00 13,800.00 13,320.00 13,320.00	10,641.15 33,271.00 27,692.00 27,360.00	12,000 12,740.00 12,740.00 12,740.00 12,740.00 0 15,946.67 15,946.67 15,946.66 0 29,280.00 15,600.00 15,600.00	7 104,052.01 15,946.6 0 101,160.00 15,600.00	7 15,946.67 15,946.67 15,946.67 15,946.67 0 15,600.00 15,600.00 15,600.00 15,600.00	12,055.33 12,055.33 12,740.00 12,740.00 15,946.67 15,946.67 15,600.00 15,600.00	12,055.3312,055.3312,055.3312,055.3312,055.33144,663.96219,291.1012,740.0012,740.0012,740.0012,740.0012,740.00152,880.00256,368.0015,946.6715,946.6715,946.6715,946.6715,946.67191,360.04295,412.0515,600.0015,600.0015,600.0015,600.0015,600.00187,200.00288,360.0010,200.0010,200.0010,200.0010,200.0010,200.0010,200.00244,564,200
BA237C Y 10/1/2021 6/30/2022 Tal Search C3194 BA2B4F Y 12/1/2021 11/30/2022 Kyra Solutions C3141 PR12010377 Y 3K Technologies C3299 B90805 Y 12/1/2021 6/30/2022 Tal Search Group C3032	Program Manager IT Staff Aug - DBA (Oracle) IT Staff Aug - Bus Analyst (Tech Writer on SDLC - Dev Ops) IT Staff Aug - Project Management IT Staff Aug - Oracle Augment				38,561.25 16,168.75 28,512.00	33,083.17 16,466.67 16,466.6 25,344.00 12,672.00 12,672.0 17,424.00 17,424.00 17,424.00	0 93,161.25 18,200.00 7 82,185.26 16,466.67 0 50,688.00 12,672.00 0 80,784.00 17,424.00	7 16,466.67 16,466.67 16,466.67 16,466.67 0 12,672.00 12,672.00 12,672.00 12,672.00	18,200.00 18,200.00 16,466.67 16,466.67 12,672.00 12,672.00 17,424.00 17,424.00	18,200.00 18,200.00 18,200.00 18,200.00 218,400.00 311,561.29 16,466.67 16,466.67 16,466.67 16,466.67 197,600.04 279,785.30 12,672.00 12,672.00 12,672.00 12,672.00 12,672.00 202,752.00 17,424.00 17,424.00 17,424.00 17,424.00 17,424.00 209,088.00 289,872.00
Randstad C3292 C3343 C3351 C3283 C3252	IT Staff Aug - Qual Assurance Analyst (Tester) IT Staff Aug - App Dev Analyst IT Staff Aug - Filement Mineration to the Cloud (System Admin)					26,048.00 13,024.00 13,024.0 32,240.00 16,120.00 16,120.0 32,240.00 16,120.00 16,120.0 32,240.00 16,120.00 16,120.0 32,240.00 16,120.00 16,120.0 32,240.00 16,120.00 16,120.0	0 52,096.00 13,024.00 0 64,480.00 16,120.00 0 64,480.00 16,120.00 0 64,480.00 16,120.00 0 64,480.00 16,120.00 0 64,480.00 16,120.00	0 13,024.00 13,024.00 13,024.00 13,024.00 0 16,120.00 16,120.00 16,120.00 16,120.00 0 16,120.00 16,120.00 16,120.00 16,120.00 0 16,120.00 16,120.00 16,120.00 16,120.00 0 16,120.00 16,120.00 16,120.00 16,120.00 0 15,882.00 15,882.00 15,882.00 15,882.00	13,024.00 13,024.00 16,120.00 16,120.00 16,120.00 16,120.00 16,120.00 16,120.00 16,120.00 16,120.00	13,024.00 13,024.00 13,024.00 13,024.00 13,024.00 156,288.00 208,384.00 16,120.00 16,120.00 16,120.00 16,120.00 16,120.00 193,440.00 257,920.00 16,120.00 16,120.00 16,120.00 16,120.00 16,120.00 193,440.00 257,920.00 16,120.00 16,120.00 16,120.00 16,120.00 16,120.00 193,440.00 257,920.00 16,120.00 16,120.00 16,120.00 16,120.00 16,120.00 16,120.00 257,920.00 15,882.00 15,882.00 15,882.00 15,882.00 15,882.00 15,882.00 15,882.00
C3353 C3354 C3354 C3354	IT Staff Aug - Filenet Migration to the Cloud (System Admin) IT Staff Aug - Filenet Migration to the Cloud (System Admin) IT Staff Aug - Bus Analyst (Tech Writer on SDLC - Dev Ops) IT Staff Aug - Qual Assurance Analyst (Tester)					31,764.00 15,882.00 15,882.0 25,754.83 15,882.00 15,882.0 15,600.00 15,600.00 15,600.0 15,600.00 15,600.00 15,600.0 15,600.00 15,600.00 15,600.0	0 63,528.00 15,882.00 0 57,518.83 15,882.00 0 46,800.00 15,600.00 0 46,800.00 15,600.00 0 46,800.00 15,600.00	D 15,602.00 15,602.00 15,602.00 15,602.00 15,602.00 15,602.00 15,602.00 15,602.00 15,602.00 15,602.00 15,882.00 15,882.00 15,882.00 15,882.00 15,600	15,882.00 15,882.00 15,882.00 15,882.00 15,600.00 15,600.00 15,600.00 15,600.00	15,882.00 15,882.00 15,882.00 15,882.00 15,882.00 15,882.00 15,882.00 15,882.00 15,882.00 15,882.00 15,882.00 15,882.00 15,882.00 15,882.00 15,882.00 15,882.00 15,882.00 15,800.00 234,000.00 <
	IT Staff Aug - Qual Assurance Analyst (Tester) IT Staff Aug - App Dev Analyst IT Staff Aug Business Analyst (Technical Writer), est \$80/hour Totals		- 20,800.00	63,057.20 78,319.80 13,320.00	14,400.00 342,186.15	15,600.00 15,600.00 15,600.00 16,120.00 16,120.00 16,120.00 15,730.30 15,730.30 15,730.30 5 580,911.95 393,702.96	0 46,800.00 15,600.00 0 48,360.00 16,120.00 2 47,190.92 15,730.33 8 1,900,401.04 393,702.93	0 16,120.00 16,120.00 16,120.00 16,120.00 2 15,730.32 15,730.32 15,730.32 15,730.32	15,600.00 15,600.00 16,120.00 16,120.00 15,730.32 15,730.32 393,702.98 393,702.98	15,600.00 15,600.00 15,600.00 15,600.00 187,200.00 234,000.00 16,120.00 16,120.00 16,120.00 16,120.00 193,440.00 241,800.00 15,730.32 15,730.32 15,730.32 15,730.32 15,730.32 16,624,836.80 393,702.98 393,702.98 393,702.98 393,702.98 393,702.98 393,702.98 4,724,435.76 6,624,836.80
IV&V Services for RA ModernizationPORecurringStart DateEnd DateVendorContraPO2488307N7/30/216/30/22GartnerC3108OutputOutputOutputOutputOutputOutput	act # Description IV&V Services for RA Modernization Totals	July August	September October	November December January 	February March 	April May June - - -	SFY 21/22 Oblig July - 236,920.00 - 236,920.00			bruary March April May June SFY 22/23 Proj Cost 2-Year Cost 236,920.00 236,920.00 236,920.00 236,920.00 236,920.00 236,920.00 2,843,040.00 2,843,0
	Monthly Grand Totals	44,677.60 -	454,162.41	63,057.20 307,395.56 79,262.84 5,246,835.50		4,712,069.72 3,032,838.28 2,670,129.3 10,415,037.38 0.1	8 15,685,610.92 3,971,810.50 16,116,035.29 9,796,694.5		5,747,336.85 5,928,909.34 7,9 18,635,891.43	,967,384.50 4,739,597.59 3,799,858.68 3,568,076.56 3,207,902.92 55,793,964.71 71,479,575.63
	UCMOD (100270-GF Monthly Expenditure Cumulative Expenditure Tota	s 44,677.60 -	Q1 & Q2 - 39,032.05 44,677.60 83,709.65	146,766.85 454,162.41 533,425.25		Q4 6 4,712,069.72 3,032,838.28 2,064,094.0 10,413,067.63 13,445,905.91 15,510,000.0 5 5,096,932.37 2,064,094.09 -	0 TOTAL UCMOD -	Q2 - - - -	Q3 	Q4 Q4 Mathematical Science Image: Constraint Science Image: Constraddoc Image: Constraint Science <t< td=""></t<>
	FRR21 (100574-GF Monthly Expenditure) S	15,465,322.40 15,426,290.35	15,363,233.15 15,055,837.59 14,976,574.75 	14,962,174.75 9,809,002.09 	> 5,096,932.37 2,064,094.09 - - - 606,035.2	BALANCE			- - - - - - - - - - - - - - - - - - - - - - - - - - - - - - - - - - - -
	Cumulative Expenditure Tota 56,400,000 Total RA Modernizatio					606,035.2 55,793,964.7			27,188,270.41 33,117,179.75 41,0 29,211,729.59 23,282,820.25 15,3	,084,564.25 45,824,161.84 49,624,020.52 53,192,097.08 56,400,000.00 ,315,435.75 10,575,838.16 6,775,979.48 3,207,902.92 -
			44,677.6083,709.6571,865,322.4071,826,290.35	146,766.85454,162.41533,425.2571,763,233.1571,455,837.5971,376,574.75	547,825.25 5,700,997.91 71,362,174.75 66,209,002.09	10,413,067.63 13,445,905.91 16,116,035.2 61,496,932.37 58,464,094.09 55,793,964.7	9 TOTAL RA MOD 20,087,845.8 1 BALANCE 51,822,154.1	5 22,792,139.74 25,912,729.79 30,070,892.08 36,950,933.56 5 49,117,860.26 45,997,270.21 41,839,107.92 34,959,066.44	42,698,270.4148,627,179.7556,529,211,729.5923,282,820.2515,3	,594,564.2561,334,161.8465,134,020.5268,702,097.0871,910,000.0055,793,964.7171,910,000.00,315,435.7510,575,838.166,775,979.483,207,902.92-



	21-22 Spend UCIVV								22-23 Spend UCIVV																								
РО	Sta	art Date	End Dat	e V	/endor	Contract #	Description	n .	July	August	September	October	November	December	January	February	March	April	May	June	SFY 21/22 Oblig	g July	August	September	October	November	December	January	February I	March April	May June	SFY 22/2 Oblig	³ 2-Year Cost
PO2488307	7	7/30/2	1 6/30/2	22 Gartr	ner Group	C3108	IV&V Services for RA Moderni	nization																								-	-
							Deliverable 1 - IV&V Manager	ement Plan				150,150.00					150,150.00				300,300.00)										-	300,300.00
							Deliverable 2 - IV&V Schedule	e				150,150.00					150,150.00				300,300.00)										-	300,300.00
							Deliverable 3 - Ongoing IV&V	/ Monitoring							121,185.34		121,185.34	148,795.60	88,202.93	90,030.79	569,400.00											-	569,400.00
							Mor	nthly Grand Totals	-	-	-	300,300.00	-	-	121,185.34	-	421,485.34	148,795.60	88,202.93	90,030.79	1,170,000.00) -	-	-	-	-	-	-	-			-	1,170,000.00
	·						Quart	terly Expenditures	·		300,300.00 Q1 & Q2		-		542,670.68 Q3			327,029.32 Q4			1,170,000.00			- Q1 & Q2				Q3	i	- Q4	·	-	1,170,000.00

Back of Bill

	Category	
RA Modernization	100270	Grant
Maint & Ops	19,320,000	UCMNT
Modernization	15,510,000	UCMOD
IV&V	1,170,000	UCIVV
	36,000,000	

2202A SPECIAL CATEGORIES

REEMPLOYMENT ASSISTANCE SYSTEM MODERNIZATION

FROM GENERAL REVENUE FUND 36,000,000

From the funds in Specific Appropriation 2202A, \$36,000,000 in nonrecurring funds from the General Revenue Fund is provided for the modernization of the reemployment assistance system that complies with section 282.206, Florida Statutes. Of these funds, \$19,320,000 is provided for increased maintenance and operations of the system, \$15,510,000 is provided for system modernization, and \$1,170,000 is provided to competitively procure a private sector provider with experience in conducting independent verification and validation (IV&V) services of public sector information technology projects to provide IV&V services for all department and vendor staff working to modernize and maintain the system. From these funds, \$31,170,000 shall be held in reserve, and \$4,830,000 is released to the department for ongoing maintenance and operations. The department is authorized to submit quarterly budget amendments requesting release of these funds pursuant to the provisions of chapter 216, Florida Statutes, and based on the department's planned quarterly expenditures. Release is contingent upon the procurement of the IV&V vendor and the approval of a detailed operational work plan and monthly spend plan that identifies all work activities and costs budgeted for Fiscal Year 2021-2022.

Quarterly IV&V reports shall include technical reviews of project deliverables submitted or accepted within the reporting period and assessments of the department's project management and governance. The IV&V contract shall require that all deliverables be simultaneously submitted to the executive director of the department, the Executive Office of the Governor's Office of Policy and Budget, the chair of the Senate Appropriations Committee, the chair of the House Appropriations

Committee, and the Florida Digital Service. The contracted provider shall be made readily available to provide all project related data to the Florida Digital Service in support of their project oversight responsibilities pursuant to section 282.0051, Florida Statutes. The department shall provide monthly project status reports to the Executive Office of the Governor's Office of Policy and Budget, the chair of the Senate Appropriations Committee, the chair of the House Appropriations Committee, and the Florida Digital Service. Each status report must include ongoing system maintenance activities and progress made to date for each project milestone, deliverable, and task order, planned and actual completion dates, planned and actual costs incurred, and any current project issues and risks.

RA Modernization - Back of Bill

Modernization

56,400,000

TOTAL Modernization

71,910,000

Back of the Bill

Federal Coronavirus State FiscalRecovery Fund REEMPLOYMENT ASSISTANCE SYSTEM MODERNIZATION The nonrecurring sum of \$56,400,000 from the General Revenue Fund is appropriated to the Department of Economic Opportunity for the modernization of the Reemployment Assistance system that complies with section 282.206, Florida Statutes. These funds shall be held in reserve. Release of these funds is contingent upon the full release of funds provided for system modernization in Specific Appropriation 2202A. The department is authorized to submit quarterly budget amendments requesting release of these funds pursuant to the provisions of chapter 216, Florida Statutes, and based on the department's planned quarterly expenditures. Release is contingent upon the approval of a detailed operational work plan and monthly spend plan that identifies all work activities and costs budgeted for Fiscal Year 2021-2022.