Grantee: Florida

Grant: B-08-DN-12-0001

April 1, 2016 thru June 30, 2016 Performance Report





Grant Number: B-08-DN-12-0001

Grantee Name: Florida

Grant Award Amount: \$91,141,478.00

LOCCS Authorized Amount: \$91,141,478.00

Total Budget: \$131,141,478.00

Disasters:

Declaration Number

No Disasters Found

Narratives

Areas of Greatest Need:

The national foreclosure crisis has impacted families and communities as well as entire cities and states which are struggling to manage the abandoned and vacant properties resulting from foreclosure and subprime mortgages. These vacant and abandoned properties threaten the value of homeowners, invite crime, and discourage further investment. Foreclosures are having a multifaceted negative impact on communities and threaten to undermine strides made by local governments that have increased homeownership, lowered crime, and made communities healthy places to live. In addition, Florida's supply of affordable housing is diminishing and assistance to expand the supply must be provided in a way that is more cost effective. The lack of affordable housing is a significant hardship for many families, often preventing them from meeting their other basic needs. The NSP program requires that NSP funds be used to address foreclosure and abandonment in the "areas of greatest need." Florida has determined that the areas of greatest need, after taking into account the NSP funds to be distributed by HUD, are those CDBG entitlement and non-entitlement communities which did not receive NSP funds directly from HUD (see further discussion under B. (1) Distribution of Funds). Florida's greatest need determination is based on the limited availability of statewide data with which to identify greatest needs as defined by federal law and the short time allotted for states to submit and implement a plan for allocating and spending these funds. HUD determined that while data on foreclosures, subprime loans, and delinquencies are available from various private resources at county, zip code, and metropolitan levels, those sources have varying levels of coverage and transparency regarding how the data was collected and aggregated. HUD further determined that 75 percent of the variance between states on foreclosure rates can be explained by three variables (data sources) available from public data: 1)Office of Federal Housing Enterprise Oversight (OFHEO) data on decline in home values as of June 2008 compared to the peak value since 2000; 2)Federal Home Mortgage Disclosure Act (HMDA) data on percent of all loans made between 2004 and 2006 that are high cost; and 3)Federal Department of Labor data on unemployment rates in places and counties as of June 2008. Florida did consider and include the needs of the entire state and not just the areas not receiving an NSP allocation. Florida collaborated with the Florida Housing Finance Corporation, the Florida Housing Coalition, the Florida League of Cities, as well as the Governor's Office of Planning and Budgeting. It was determined that the HUD data and methodology was best suited for developing an allocation of greatest need in the short timeframe provided. No other statewide data source was determined to be suitable for use in the timeframe provided. Further, through stakeholder input and public feedback, it was determined that there was no consensus on what would be an alternative data source or methodology.

Obligation Date:

Contract End Date:

Estimated PI/RL Funds:

03/19/2009

03/19/2013

Active

Grant Status:

\$40,000,000.00

Distribution and and Uses of Funds:

Relative Need Through HUD's direct allocation of \$450 million to 48 entitlement communities, HUD has addressed some portion of the total need in those communities. By utilizing the same data and methodology as HUD for determining the extent of need, Florida's \$91 million distribution has attempted to address that same proportionate share of need for communities that were ineligible for direct HUD funding and for those communities that fell below HUD's minimum grant level of \$2 million. For example, the largest HUD direct-funded community in Florida received just over \$62 million. This \$62 million allocation does not address 100% of the need for that community. Therefore, Florida determined it was furthering the example set by HUD in allocating funds to areas of greatest need by attempting to address a comparable level of relative need for communities that were ineligible for direct HUD funding and for those communities that fell below HUD's minimum grant level. By doing so, Florida did consider and include the needs of the entire state and not just the areas that did not receive an NSP allocation from HUD. Florida determined that this distribution formula allowed for maximum consideration to metropolitan areas, metropolitan cities, urban areas, rural areas, low and moderate income areas, and other areas with the greatest need. Through Florida's NSP allocation, we are attempting to maximize the NSP dollars statewide in order to most effectively stabilize our neighborhoods and protect home values. Serving the Highest Concentration of Greatest Need The State of Florida is comprised of 67 counties. Florida's NSP distribution provides funding to numerous communities that are within the counties that also received direct

Award Date:

Review by HUD: Reviewed and Approved

QPR Contact: No QPR Contact Found



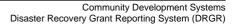
funding from HUD, based on HUD's determination of greatest need. Specifically, a city (or cities) may receive state NSP funds that are geographically located within a county receiving HUD NSP funds. For example, Florida allocates \$2,363,142 to the City of Daytona Beach within Volusia County and HUD has allocated a total of \$11,858,740 directly to Volusia County. Conversely, Florida allocates funding to counties in which HUD has also allocated NSP funding to a municipality within the geographic boundaries of a county. A specific example is St. Lucie County, in which Florida allocates \$6,069,997 to St. Lucie County and the City of Fort Pierce; whereas HUD allocates a total of \$13,523,132 to the City of Port St. Lucie within St. Lucie County. Overall, Florida determined that 26 communities would receive funding under the State's NSP program. Of these 26 communities, 10 are either counties or within counties that also received direct funding from HUD, based on HUD's determination of greatest need. \$40,661,761 (or 46%) of Florida's total NSP distribution to local government is allocated that it is funding the areas of greatest need within the state in accordance with both HERA and HUD's NSP Federal Notice. Florida is also providing Attachment B as further demonstration of this point. Attachment B is a map of Florida identifying both HUD and State NSP funds by County. With Attachment B and the examples above, it is clear that both HUD and Florida NSP funds are being allocated to the areas in the state with the highest concentration of greatest If the communities funded with the state's allo

Distribution and and Uses of Funds:

pacity to obligate and spend these funds in a timely fashion, HUD-funded communities that demonstrate the capacity to obligate and spend funds quickly and effectively are eligible to receive funds recaptured from those communities initially funded by Florida. In addition, program income funds may also be re-distributed to HUD direct-funded communities. B. DISTRIBUTION AND USES OF FUNDS (1) DISTRIBUTION OF FUNDS Florida's allocation methodology targeted funds to give priority emphasis and consideration to areas with greatest need as required under Title III of Division B of the Housing and Economic Recovery Act of 2008 (HERA). Florida has determined that the methodology used by HUD to make sub-state allocations to eligible grantees is the most efficient and expeditious way to allocate funds to communities not funded directly by HUD. Those are the communities Florida will initially target with the \$91.14 million. The 48 HUD-funded communities received a share of available funds proportionate to their level of foreclosure-related need. Using the same data and methodology as HUD for determining the extent of need, Florida's allocation will fund that same proportionate share of need for non-entitlement communities that were ineligible for direct HUD funding and those entitlement communities that fell below HUD's minimum grant level. This will still only fund 26 additional communities throughout Florida. Furthermore, communities in Florida directly funded by HUD are not precluded from receiving state-allocated NSP funds. If the communities funded with the state's allocation are determined to lack the capacity to obligate and spend these funds in a timely fashion, HUD-funded communities that demonstrate the capacity to obligate and spend funds quickly and effectively will be eligible to receive funds receptured from those communities initially funded by Florida. Should Florida receive any future appropriations for the Neighborhood Stabilization Program, the State will not necessarily utilize the same approach to distribute funding. REGULAR STATE NSP ALLOCATION The \$91.14 million, after deducting state administrative funds, will be allocated using the same methodology HUD used to make its sub-state allocations, with a minimum grant level. This funding will be referred to as the regular state NSP allocation. Similar to HUD, Florida determined that it would be difficult for a grantee to administer a smaller program because of the complexities inherent in the problem being tackled and the short time frame involved. Florida has therefore established a floor of \$1.25 million for a NSP regular grant. Recipients of regular NSP grants will be those eligible communities which receive an allocation at or above the state's minimum grant amount of \$1.25 million. Where counties receive a regular state NSP allocation amount based on the inclusion of one or more otherwise unfunded cities within the county, the county's application to the Department must show how the greatest need is being addressed in both the unincorporated and applicable incorporated areas in the county. If a local government chooses not to apply for its regular allocation or applies for or receives less than its allocation, those funds will be redistributed for use in other communities. A fundamentally important requirement for the use of NSP funds is that each HUD grantee must use no less than 25 percent of the funds for the purchase and redevelopment ofbadndrorclsduohmsorsietilpoeristht

Distribution and and Uses of Funds:

will be used to house individuals or families whose incomes do not exceed 50 percent of area median income. Florida refers to this requirement as the Neighborhood Stabilization Program Low-Income (NSPLI) requirement. Failure to comply with this requirement will jeopardize the remaining 75 percent of the NSP funds, which must be used to benefit individuals and families whose incomes do not exceed 120 percent of area median income and for state and local administration. In order to ensure that Florida complies with this requirement, a separate funding allocation shall be established. These grant awards will provide supplemental funding to each geographic area receiving a regular state allocation based on both its proportionate allocation of regular state NSP funds and its proportionate concentration of NSPLI target population. In addition, these funds will have to be used to provide rental housing for those individuals and families whose incomes do not exceed 50 percent of area median income. The funds for the NSPLI supplemental allocation will come from regular state NSP allocations that fell below the minimum grant amount of \$1.25 million. This amounts to \$23.0 million, or 25.2 percent of the state's total award from HUD. Within the supplemental NSPLI geographic areas, the eligible recipient is the regular NSP sub-grantee. If the regular NSP sub-grantee does not have at least 5 years experience providing rental housing to the NSPLI target population, it must either partner with one or more local housing authority or non-profit organization in the county with such experience or designate one to be the eligible applicant for supplemental funding. As a direct NSP grantee, Florida must ensure compliance with the Federal requirement to address the NSPLI target group. Segregating NSPLI target funds will increase their visibility and improve the ability to monitor their use. Having a separate NSPLI allocation will also make it easier for Florida to recapture and reallocate these funds if they are not obligated or spent in a timely manner. These funds shall be used to provide rental housing because Florida determined that it will be the most affordable and feasible option available to the target group in the short timeframe for the program. These supplemental funding areas have already been identified as having the greatest need related to the foreclosure crisis. Factoring in the relative concentration of the NSPLI population ensures that there will be an adequate number of this target group to meet this federal requirement. If a local government chooses not to apply for its supplemental allocation or applies for or receives less than its allocation, those funds will be redistributed for use in other communities. Once awarded, any reductions or increase in NSPL funds must be approved by the Department. RECAPTURE OF UNOBLIGATED FUNDS In order to ensure that all NSP funds are obligated within 18 months from the date of an executed agreement between HUD and Florida, as required in Federal Register Notice, Volume 73, No. 194, dated October 6, 2008 and Title III of the Housing and Economic Recovery Act, 2008 (HERA) (Pub. L. 110-289, approved July 30, 2008), NSP funds shall be subject to recapture by Florida for both regular and





supplemental grants, including applicable administrative funds. The Department considered the status of all funds obligated and expended to date when mkithedeisono caturandrellcaeundsHUanFIrid, Fordaillreapurealunbliat

Low Income Targeting:

Distribution and and Uses of Funds:

d funds from the sub-grantee except for 5 percent of the original NSP grant amount. The amount of unobligated funds that sub-grantees will be allowed to keep at both 10 and 15 months is considered a level they should reasonably be able to obligate by the 18-month deadline. To establish a state requirement to recapture all of the unobligated funds at these milestones would put an unfair burden on those sub-grantees to have to obligate all of their funds in a shorter timeframe than the already challenging federal requirement of 18 months, as well as deprive them of the opportunity to obligate or spend any of their funds in the last 3 months of the 18-month obligation period. Florida shall verify the amount of unobligated funds through the Disaster Recovery Grant Reporting System (DRGR). For purposes of the Neighborhood Stabilization Program, funds are obligated for an activity when the conditions set out in the NSP Policy Alert provided by HUD in April 2010 have been met. RECAPTURE OF UNSPENT FUNDS In order to ensure that NSP funds are utilized within the 4-year timeframe as directed by HUD, Florida shall execute two-year (24 months) grant agreements with sub-grantees for both regular and supplemental NSPLI funds. If the sub-grantee has not spent its entire NSP award amount by the two-year completion date, Florida shall evaluate whether the sub-grantee has made substantial progress and whether an extension may be granted. If it is determined that substantial progress is being made and at least 50 percent of the funds have been spent, Florida may grant up to two regular contract extensions for a total of no more than 18 months, as warranted by the sub-grantee's overall progress, remaining activities, and funding. Following the extension(s), Florida shall recapture all unspent funds except for 10 percent of the original NSP grant amount, which will require a special extension in order to be spent after expiration of the regular extension(s). The 10 percent that sub-grantees will be allowed to keep at the end of the regular extension(s) is considered a level they should reasonably be able to spend within the 4-year period (48 months). To establish a state requirement to recapture all of the unspent funds when a grant contract expires would deprive those sub-grantees of an opportunity to spend any of their funds in the remaining months of the 48-month period. Florida shall verify the amount of unexpended funds through DRGR. For purposes of NSP, funds are considered expended when all invoices, accounts, and contractual agreements for NSP-funded activities have been paid in full. Any recaptured funds will be placed in Florida's Incentive-Based Set-Aside to be redistributed. INCENTIVE-BASED SET-ASIDE Given the urgency outlined by HUD in quickly addressing the serious housing crisis and utilizing NSP dollars in an expeditious manner, Florida is creating an Incentive-Based Set-Aside. Any unobligated or unspent NSP funds recaptured by Florida shall be set aside for state funded subgrantees that are obligating and spending NSP funds in a judicious and expeditious manner. During the initial NSP application process, subgrantees shall be directed to submit a special funding request that outlines any additional unmet needs or recently identified needs beyond those addressed in their basic application in order to be eligible to participate in the Incentive-BasedSet-Aside. These special fundingrequestsare subject to the sameNSP guidelinesandrequirements

Distribution and and Uses of Funds:

set forth in Federal Register Notice, Volume 73, No. 194, dated October 6, 2008 and Title III of the Housing and Economic Recovery Act, 2008 (HERA) (Pub. L. 110-289, approved July 30, 2008). Incentive-Based Set-Aside funds shall be collected through the following processes. 1. Any unobligated funds recaptured at 10 and 15 months following execution of an agreement between HUD and the State shall be reallocated as Incentive-Based Set-Aside funds. 2. Any unspent funds recaptured at the end of the grant agreement or any extension shall be reallocated as Incentive-Based Set-Aside funds. Incentive-Based Set-Aside funds shall be distributed to sub-grantees based on the NSP funds they have obligated or spent. If the amount of Incentive-Based Set-Aside funds to be redistributed is deemed to exceed the capacity of the eligible subgrantees to obligate these additional funds within 18 months from the date an agreement is executed between HUD and the State or to spend these funds within the program's 4-year timeframe, Florida may reallocate these recaptured funds to local governments receiving NSP funds directly from HUD or to any other entity it deems appropriate to accomplish the purposes of Florida's NSP program. With regard to allowable uses for Incentive-Based Set-Aside funds by sub-grantees, Florida will give priority to ensuring compliance with the Federal requirement to address the NSPLI target group. All Incentive-Based Set-Aside funding resulting from the recapture of unobligated funds must be obligated within 18 months of HUD's execution of an agreement between HUD and the State. Verification of obligation and expenditure rates shall be conducted through DRGR. Any Incentive-Based Set-Aside funding awards to Florida-funded sub-grantees shall be achieved through a modification to the existing sub-grantee NSP award agreement. The Action Plan has been revised to allow the Department to utilize technical assistance funds for administrative purposes. Initially, the Department planned to use a significant sum of admin funds to provide technical assistance relating to real estate transactions, property management and associated financial tracking. While several technical assistance contracts were entered into, and a number of technical assistance site visits were made, the Department has determined that the majority of the remaining technical assistance funds can best be utilized for administrative expenses, including monitoring of program income activities. On April 10, 2013, HUD approved a revision to our Substantial Amendment dated March 31, 2013. This revision changed our agency name from Department of Community Affairs to Department of Economic Opportunity, our contact person to Bob Dennis and the projected end date to "in accordance with the HUD Close-out Notice". We further defined our program income reporting and monitoring and management of the rental programs, both currently and after close-out. The revision also further defined Affordable Rents to be the lesser of 30% of gross income as defined by Florida Statue 420.0004(3) or Fair Market Rents (FMR) as published annually by HUD.

Definitions and Descriptions:





Acquisition and Relocation:

Public Comment:

Overall	This Report Period	To Date
Total Projected Budget from All Sources	N/A	\$118,396,483.53
Total Budget	\$563,738.19	\$118,396,483.53
Total Obligated	\$563,738.19	\$118,396,483.53
Total Funds Drawdown	\$327,927.25	\$110,309,076.54
Program Funds Drawdown	\$33,262.34	\$90,429,603.81
Program Income Drawdown	\$294,664.91	\$19,879,472.73
Program Income Received	\$336.09	\$20,698,752.99
Total Funds Expended	\$96,374.63	\$108,318,769.26
Match Contributed	\$0.00	\$0.00

Progress Toward Required Numeric Targets

Requirement	Required	To Date
Overall Benefit Percentage (Projected)		0.00%
Overall Benefit Percentage (Actual)		0.00%
Minimum Non-Federal Match	\$0.00	\$0.00
Limit on Public Services	\$13,671,221.70	\$26,795.00
Limit on Admin/Planning	\$9,114,147.80	\$9,870,152.64
Limit on State Admin	\$0.00	\$9,870,152.64

Progress Toward Activity Type Targets

Progress Toward National Objective Targets

National Objective

NSP Only - LH - 25% Set-Aside

Target \$22,785,369.50 Actual \$44,192,743.61

Overall Progress Narrative:

The State of Florida NSP has been quite successful. 11 out of 24 of our Sub-grantees are administratively closed and 7 are final. Sub grantees are continuing to earn and expend program income. Monitoring and technical assistance continues to take place along with administrative issues being addressed.



Project Summary

Project #, Project Title	This Report Period	To Date		his Report Period To Date	
	Program Funds Drawdown	Project Funds Budgeted	Program Funds Drawdown		
Local Admin 21A, Local Admin	\$27,034.97	\$7,485,844.22	\$5,340,116.20		
NSP #1, Homeownership -120% AMI	\$29,524.03	\$45,540,269.81	\$29,839,565.19		
NSP #2, Redevelopment	\$600.00	\$3,594,111.68	\$3,263,432.11		
NSP #3, Housing Finance	\$0.00	\$3,271,513.86	\$2,865,742.65		
NSP #4, Land Banks	\$0.00	\$821,903.81	\$710,507.27		
NSP #6, Rental -120% AMI	(\$264,010.65)	\$19,347,418.47	\$14,782,928.01		
NSP #7, Rental -50% AMI	\$239,374.75	\$38,623,001.84	\$30,527,312.38		
NSP #8, State Administration	\$739.24	\$3,127,354.06	\$3,100,000.00		



Activities

Project # / Title: Local Admin 21A / Local Admin

Grantee Activity Number:	Alachua Cnty 21A
Activity Title:	Administration

Activitiy Category:	Activity Status:
Administration	Under Way
Project Number:	Project Title:
Local Admin 21A	Local Admin
Projected Start Date:	Projected End Date:
11/12/2009	10/31/2013
Benefit Type:	Completed Activity Actual End Date:
National Objective:	Responsible Organization:
N/A	Alachua County1
Program Income Account: Alachua County NSP 01	

Overall	Apr 1 thru Jun 30, 2016	To Date
Total Projected Budget from All Sources	N/A	\$300,000.00
Total Budget	\$0.00	\$300,000.00
Total Obligated	\$0.00	\$300,000.00
Total Funds Drawdown	\$0.00	\$232,088.19
Program Funds Drawdown	\$0.00	\$199,188.00
Program Income Drawdown	\$0.00	\$32,900.19
Program Income Received	\$0.00	\$287,477.02
Total Funds Expended	\$0.00	\$232,088.00
Alachua County1	\$0.00	\$232,088.00
Match Contributed	\$0.00	\$0.00

Activity Description:

Local administration funding to carry out NSP.

Location Description:

Alachua County

Activity Progress Narrative:

Preparing for closedout however, administratives activities continues to be monitored.



Accomplishments Performance Measures

No Accomplishments Performance Measures

Beneficiaries Performance Measures

No Beneficiaries Performance Measures found.

Activity Locations

No Activity Locations found.

Other Funding Sources Budgeted - Detail

No Other Match Funding Sources Found

Other Funding Sources

No Other Funding Sources Found Total Other Funding Sources



Bay Cnty 21A Administration

Activitiy Category:	Activity Status:
Administration	Under Way
Project Number:	Project Title:
Local Admin 21A	Local Admin
Projected Start Date:	Projected End Date:
09/10/2009	06/30/2014
Benefit Type: ()	Completed Activity Actual End Date:
National Objective:	Responsible Organization:
N/A	Bay County2
Program Income Account: Bay County NSP Program Income	

Overall	Apr 1 thru Jun 30, 2016	To Date
Total Projected Budget from All Sources	N/A	\$168,747.00
Total Budget	\$0.00	\$168,747.00
Total Obligated	\$0.00	\$168,747.00
Total Funds Drawdown	\$0.00	\$168,747.00
Program Funds Drawdown	\$0.00	\$168,747.00
Program Income Drawdown	\$0.00	\$0.00
Program Income Received	\$0.00	\$0.00
Total Funds Expended	\$0.00	\$168,747.00
Bay County2	\$0.00	\$168,747.00
Match Contributed	\$0.00	\$0.00

Activity Description:

Local administration funding to carry out NSP.

Location Description:

Bay County

Activity Progress Narrative:

Preparing for closedout however, administratives activities continues to be monitored.

Accomplishments Performance Measures

No Accomplishments Performance Measures



No Beneficiaries Performance Measures found.

Activity Locations

No Activity Locations found.

Other Funding Sources Budgeted - Detail

No Other Match Funding Sources Found

Other Funding Sources No Other Funding Sources Found Total Other Funding Sources



Delray Beach 21A Administration

Activitiy Category: Administration	Activity Status: Under Way
Project Number:	Project Title:
Local Admin 21A	Local Admin
Projected Start Date:	Projected End Date:
02/05/2010	12/31/2014
Benefit Type:	Completed Activity Actual End Date:
National Objective:	Responsible Organization:
N/A	Delray Beach1
Program Income Account: Delray Beach NSP Program Income	

Overall

Overall	Apr 1 thru Jun 30, 2016	To Date
Total Projected Budget from All Sources	N/A	\$209,795.90
Total Budget	\$0.00	\$209,795.90
Total Obligated	\$0.00	\$209,795.90
Total Funds Drawdown	\$0.00	\$163,884.14
Program Funds Drawdown	\$0.00	\$116,216.29
Program Income Drawdown	\$0.00	\$47,667.85
Program Income Received	\$0.00	\$67,439.93
Total Funds Expended	\$0.00	\$209,795.90
Delray Beach1	\$0.00	\$209,795.90
Match Contributed	\$0.00	\$0.00

Activity Description:

Local administration funding to carry out NSP.

Location Description:

City of Delray Beach

Activity Progress Narrative:

Preparing for closedout however, administratives activities continues to be monitored.

Accomplishments Performance Measures

No Accomplishments Performance Measures



No Beneficiaries Performance Measures found.

Activity Locations

No Activity Locations found.

Other Funding Sources Budgeted - Detail

No Other Match Funding Sources Found

Other Funding Sources No Other Funding Sources Found Total Other Funding Sources



Martin Cnty 21A Administration

Activitiy Category:	Activity Status:
Administration	Under Way
Project Number:	Project Title:
Local Admin 21A	Local Admin
Projected Start Date:	Projected End Date:
09/11/2009	06/30/2015
Benefit Type:	Completed Activity Actual End Date:
National Objective:	Responsible Organization:
N/A	Martin County1
Program Income Account: Martin County NSP Program Income	
Overall	Apr 1 thru Jun 30, 2016 To Date

overall		TO Duto
Total Projected Budget from All Sources	N/A	\$264,546.61
Total Budget	\$0.00	\$264,546.61
Total Obligated	\$0.00	\$264,546.61
Total Funds Drawdown	\$0.00	\$264,546.61
Program Funds Drawdown	\$0.00	\$240,546.00
Program Income Drawdown	\$0.00	\$24,000.61
Program Income Received	\$0.00	\$0.00
Total Funds Expended	\$0.00	\$264,546.61
Martin County1	\$0.00	\$264,546.61
Match Contributed	\$0.00	\$0.00

Activity Description:

Local administration funding to carry out NSP.

Location Description:

Martin County

Activity Progress Narrative:

Preparing for closedout however, administratives activities continues to be monitored.

Accomplishments Performance Measures

No Accomplishments Performance Measures



No Beneficiaries Performance Measures found.

Activity Locations

No Activity Locations found.

Other Funding Sources Budgeted - Detail

No Other Match Funding Sources Found

Other Funding Sources No Other Funding Sources Found Total Other Funding Sources



Okaloosa Cnty 21A Administration

Activitiy Category:	Activity Status:				
Administration	Under Way				
Project Number:	Project Title:				
Local Admin 21A	Local Admin				
Projected Start Date:	Projected End Date:				
11/24/2009	03/31/2016				
Benefit Type: ()	Completed Activity Actual End Da				
National Objective:	Responsible Organization:				
N/A	Okaloosa				
Program Income Account: Okaloosa County NSP Program Income					
Overall	Apr 1 thru Jun 30, 2016	To Date			

Total Projected Budget from All Sources	N/A	\$92,492.87
Total Budget	(\$157,507.13)	\$92,492.87
Total Obligated	(\$157,507.13)	\$92,492.87
Total Funds Drawdown	\$12,758.68	\$88,307.33
Program Funds Drawdown	\$12,758.68	\$75,591.25
Program Income Drawdown	\$0.00	\$12,716.08
Program Income Received	(\$13,194.04)	\$0.00
Total Funds Expended	\$0.00	\$75,548.65
Okaloosa	\$0.00	\$75,548.65
Match Contributed	\$0.00	\$0.00

Activity Description:

Local administration funding to carry out NSP.

Location Description:

Okaloosa County

Activity Progress Narrative:

Preparing for closedout however, administratives activities continues to be monitored.

Accomplishments Performance Measures

No Accomplishments Performance Measures



No Beneficiaries Performance Measures found.

Activity Locations

No Activity Locations found.

Other Funding Sources Budgeted - Detail

No Other Match Funding Sources Found

Other Funding Sources No Other Funding Sources Found Total Other Funding Sources



Tallahassee 21A Administration

Activitiy Category:	Activity Status:
Administration	Under Way
Project Number:	Project Title:
Local Admin 21A	Local Admin
Projected Start Date:	Projected End Date:
10/06/2009	12/31/2013
Benefit Type:	Completed Activity Actual End Date:
National Objective:	Responsible Organization:
N/A	Tallahassee1
Program Income Account: Tallahassee NSP Program Income	

Overall	Apr 1 thru Jun 30, 2016	To Date
Total Projected Budget from All Sources	N/A	\$300,000.00
Total Budget	\$0.00	\$300,000.00
Total Obligated	\$0.00	\$300,000.00
Total Funds Drawdown	\$14,276.29	\$221,393.47
Program Funds Drawdown	\$14,276.29	\$196,657.04
Program Income Drawdown	\$0.00	\$24,736.43
Program Income Received	\$0.00	\$0.00
Total Funds Expended	\$14,276.29	\$190,904.53
Tallahassee1	\$14,276.29	\$190,904.53
Match Contributed	\$0.00	\$0.00

Activity Description:

Local administration funding to carry out NSP.

Location Description:

City of Tallahassee

Activity Progress Narrative:

Preparing for closedout however, administratives activities continues to be monitored.

Accomplishments Performance Measures

No Accomplishments Performance Measures





No Beneficiaries Performance Measures found.

Activity Locations

No Activity Locations found.

Other Funding Sources Budgeted - Detail

No Other Match Funding Sources Found

Other Funding Sources No Other Funding Sources Found Total Other Funding Sources Amount

Project # / Title: NSP #1 / Homeownership -120% AMI

Grantee Activity Number:	Alachua Cnty 01	
Activity Title:	Acquisition	
Activitiy Category:	Activity Status:	
Acquisition - general	Under Way	
Project Number:	Project Title:	
NSP #1	۔ Homeownership -120% AMI	
Projected Start Date:	Projected End Date:	
- 11/12/2009	10/31/2013	
Benefit Type: Direct(HouseHold)	Completed Activity Actual	End Date:
National Objective:	Responsible Organization	:
NSP Only - LMMI	Alachua County2	
Program Income Account: Alachua County NSP 01		
Overall	Apr 1 thru Jun 30, 2016	To Date
Total Projected Budget from All Sources	N/A	\$999,999.99
Total Budget	\$0.00	\$999,999.99
Total Obligated	\$0.00	\$999,999.99
Total Funds Drawdown	\$0.00	\$930,903.13
Program Funds Drawdown	\$0.00	\$803,504.17
Program Income Drawdown	\$0.00	\$127,398.96
Program Income Received	\$0.00	\$44,949.69
Total Funds Expended	\$0.00	\$930,903.13
Alachua County2	\$0.00	\$930,903.13



Match Contributed

\$0.00

Activity Description:

Acquisition of housing units for sale to persons at/or below 120% AMI.

Location Description:

Selected census tracts within the City of Gainesville.

Activity Progress Narrative:

Activity complete, preparing closeout

Accomplishments Performance Measures

	This Report Period	Cumulative Actual Total / Expected
	Total	Total
# of Housing Units	0	11/9
# of Singlefamily Units	0	11/9

Beneficiaries Performance Measures

	This Report Period		Cumulative Actual Total / Expected				
	Low	Mod	Total	Low	Mod	Total	Low/Mod
# of Households	0	0	0	0/0	0/0	0/0	0

Activity Locations

No Activity Locations found.

Other Funding Sources Budgeted - Detail

No Other Match Funding Sources Found

Other Funding Sources

No Other Funding Sources Found Total Other Funding Sources





Alachua Cnty 02 Disposition

Activitiv Cotogory	Activity Statuce
Activitiy Category:	Activity Status:
Disposition	Under Way
Project Number:	Project Title:
NSP #1	Homeownership -120% AMI
Projected Start Date:	Projected End Date:
11/12/2009	10/31/2013
Benefit Type: Direct (HouseHold)	Completed Activity Actual End Date:
National Objective:	Responsible Organization:
NSP Only - LMMI	Alachua County2
Program Income Account:	

Alachua County NSP 01

Overall

Overall	Apr 1 thru Jun 30, 2016	To Date
Total Projected Budget from All Sources	N/A	\$100,000.00
Total Budget	\$0.00	\$100,000.00
Total Obligated	\$0.00	\$100,000.00
Total Funds Drawdown	\$0.00	\$96,029.94
Program Funds Drawdown	\$0.00	\$39,305.05
Program Income Drawdown	\$0.00	\$56,724.89
Program Income Received	\$0.00	\$100,540.70
Total Funds Expended	\$0.00	\$96,029.94
Alachua County2	\$0.00	\$96,029.94
Match Contributed	\$0.00	\$0.00

Activity Description:

Disposition (sale) after acquisition of units for persons/households at/or below 120% AMI.

Location Description:

Selected census tracts within the City Gainesville.

Activity Progress Narrative:

Activity complete, preparing closeout

Accomplishments Performance Measures

	This Report Period	Cumulative Actual Total / Expected
	Total	Total
# of Properties	0	0/0



	This Report Period	Cumulative Actual Total / Expected
	Total	Total
# of Housing Units	0	11/9
# of Singlefamily Units	0	11/9

	This Report Period		Cumulative Actual Total / Expected				
	Low	Mod	Total	Low	Mod	Total	Low/Mod
# of Households	0	0	0	0/0	11/9	11/9	100.00
# Owner Households	0	0	0	0/0	11/9	11/9	100.00

Activity Locations

No Activity Locations found.

Other Funding Sources Budgeted - Detail

No Other Match Funding Sources Found

Other Funding Sources

No Other Funding Sources Found Total Other Funding Sources



Activitiy Category:	Activity Status:
Rehabilitation/reconstruction of residential structures	Under Way
Project Number:	Project Title:
NSP #1	Homeownership -120% AMI
Projected Start Date:	Projected End Date:
11/12/2009	10/31/2013
Benefit Type: Direct (HouseHold)	Completed Activity Actual End Date:
National Objective:	Responsible Organization:
NSP Only - LMMI	Alachua County1

Program Income Account: Alachua County NSP 01

Overall

Overall	Apr 1 thru Jun 30, 2016	To Date
Total Projected Budget from All Sources	N/A	\$670,000.00
Total Budget	\$0.00	\$670,000.00
Total Obligated	\$0.00	\$670,000.00
Total Funds Drawdown	\$0.00	\$638,503.71
Program Funds Drawdown	\$0.00	\$383,530.69
Program Income Drawdown	\$0.00	\$254,973.02
Program Income Received	\$0.00	\$0.00
Total Funds Expended	\$0.00	\$638,503.71
Alachua County1	\$0.00	\$638,503.71
Alachua County2	\$0.00	\$0.00
Match Contributed	\$0.00	\$0.00

Activity Description:

Rehabilitation of single family housing units for sale to households at/or below 120% AMI.

Location Description:

Selected census tracts within the City Gainesville.

Activity Progress Narrative:

Activity complete, preparing closeout

Accomplishments Performance Measures

	This Report Period	Cumulative Actual Total / Expected
	Total	Total
# of Housing Units	0	12/9
# of Singlefamily Units	0	12/9



	This Report Period			Cumulative Actual Total / Expected			
	Low	Mod	Total	Low	Mod	Total	Low/Mod
# of Households	0	0	0	0/0	0/9	0/9	0
# Owner Households	0	0	0	0/0	0/9	0/9	0

Activity Locations

No Activity Locations found.

Other Funding Sources Budgeted - Detail

No Other Match Funding Sources Found

Other Funding Sources

No Other Funding Sources Found Total Other Funding Sources



Grantee Activity Number:	Bay Cnty 01
Activity Title:	Acquisition
Activitiy Category:	Activity Status:
Acquisition - general	Under Way
Project Number:	Project Title:
NSP #1	Homeownership -120% AMI
Projected Start Date:	Projected End Date:
09/10/2009	06/30/2014
Benefit Type:	Completed Activity Actual End Date:
Direct (HouseHold)	
National Objective:	Responsible Organization:
NSP Only - LMMI	Bay County2
Program Income Account: Bay County NSP Program Income	

Overall	Apr 1 thru Jun 30, 2016	To Date
Total Projected Budget from All Sources	N/A	\$1,782,838.15
Total Budget	\$0.00	\$1,782,838.15
Total Obligated	\$0.00	\$1,782,838.15
Total Funds Drawdown	\$0.00	\$1,782,838.15
Program Funds Drawdown	\$0.00	\$1,240,189.00
Program Income Drawdown	\$0.00	\$542,649.15
Program Income Received	\$0.00	\$134,233.28
Total Funds Expended	\$0.00	\$1,782,838.15
Bay County2	\$0.00	\$1,782,838.15
Match Contributed	\$0.00	\$0.00

Activity Description:

Acquisition of housing units for sale to persons at/or below 120% AMI.

Location Description:

Bay County - Panama City, Callaway, Cedar Grove, Springfield and the unicorporated areas of Bay County. (selected Census Tracts)

Activity Progress Narrative:

Activity complete, preparing closeout

Accomplishments Performance Measures

	This Report Period	Cumulative Actual Total / Expected
	Total	Total
# of Housing Units	0	30/20
# of Singlefamily Units	0	30/20



	This Report Period		Cumulative Actual Total / Expected				
	Low	Mod	Total	Low	Mod	Total	Low/Mod
# of Households	0	0	0	11/8	20/9	31/20	100.00
# Owner Households	0	0	0	11/8	20/9	31/20	100.00

Activity Locations

No Activity Locations found.

Other Funding Sources Budgeted - Detail No Other Match Funding Sources Found

Other Funding Sources

No Other Funding Sources Found Total Other Funding Sources



Activitiy Category:	Activity Status:
Public services	Under Way
Project Number:	Project Title:
NSP #1	Homeownership -120% AMI
Projected Start Date:	Projected End Date:
09/10/2009	06/30/2014
Benefit Type: Direct(HouseHold)	Completed Activity Actual End Date:
National Objective:	Responsible Organization:
NSP Only - LMMI	Bay County1

Program Income Account: Bay County NSP Program Income

Overall	Apr 1 thru Jun 30, 2016	To Date
Total Projected Budget from All Sources	N/A	\$6,500.00
Total Budget	\$0.00	\$6,500.00
Total Obligated	\$0.00	\$6,500.00
Total Funds Drawdown	\$0.00	\$6,500.00
Program Funds Drawdown	\$0.00	\$6,500.00
Program Income Drawdown	\$0.00	\$0.00
Program Income Received	\$0.00	\$0.00
Total Funds Expended	\$0.00	\$6,500.00
Bay County1	\$0.00	\$6,500.00
Match Contributed	\$0.00	\$0.00

Activity Description:

Housing counseling for qualified homebuyers at/below 120% AMI.

Location Description:

Bay County - Panama City, Callaway, Cedar Grove, Spreingfield and the unincorporated areas of Bay County (selected Census Tracts).

Activity Progress Narrative:

Activity complete, preparing closeout

Accomplishments Performance Measures

No Accomplishments Performance Measures



	This Report Period			Cumulative Actual Total / Expected		xpected		
	Low	Mod	Total	Low	Mod	Total	Low/Mod	
# of Households	0	0	0	11/0	17/28	28/28	100.00	

Activity Locations

No Activity Locations found.

Other Funding Sources Budgeted - Detail

No Other Match Funding Sources Found

Other Funding Sources

No Other Funding Sources Found Total Other Funding Sources





Activitiy Category:	Activity Status:
Rehabilitation/reconstruction of residential structures	Under Way
Project Number:	Project Title:
NSP #1	Homeownership -120% AMI
Projected Start Date:	Projected End Date:
09/10/2009	06/30/2014
Benefit Type: Direct (HouseHold)	Completed Activity Actual End Date:
National Objective:	Responsible Organization:
NSP Only - LMMI	Bay County2
-	

Program Income Account: Bay County NSP Program Income

Overall

Overall	Apr 1 thru Jun 30, 2016	To Date
Total Projected Budget from All Sources	N/A	\$150,000.00
Total Budget	\$0.00	\$150,000.00
Total Obligated	\$0.00	\$150,000.00
Total Funds Drawdown	\$0.00	\$100,000.00
Program Funds Drawdown	\$0.00	\$100,000.00
Program Income Drawdown	\$0.00	\$0.00
Program Income Received	\$0.00	\$391,388.01
Total Funds Expended	\$0.00	\$100,000.00
Bay County2	\$0.00	\$100,000.00
Match Contributed	\$0.00	\$0.00

Activity Description:

Rehabilitation of single family housing units for sale to households at/or below 120% AMI.

Location Description:

Bay County - Panama City, Callaway, Cedar Grove, Springfield and the unicorporated areas of Bay County. (selected Census Tracts)

Activity Progress Narrative:

Activity complete, preparing closeout

Accomplishments Performance Measures

	This Report Period	Cumulative Actual Total / Expected
	Total	Total
# of Housing Units	0	30/20
# of Singlefamily Units	0	30/20



	This	Report Period		Cumulative	Actual Total / E	xpected	
	Low	Mod	Total	Low	Mod	Total	Low/Mod
# of Households	0	0	0	11/8	19/9	30/20	100.00
# Owner Households	0	0	0	11/8	19/9	30/20	100.00

Activity Locations

No Activity Locations found.

Other Funding Sources Budgeted - Detail

No Other Match Funding Sources Found

Other Funding Sources

No Other Funding Sources Found Total Other Funding Sources



Bradenton 01 Acquisition

Activitiy Category:	Activity Status:
Acquisition - general	Completed
Project Number:	Project Title:
NSP #1	Homeownership -120% AMI
Projected Start Date:	Projected End Date:
11/24/2009	11/23/2012
Benefit Type: Direct (HouseHold)	Completed Activity Actual End Date:
National Objective:	Responsible Organization:
NSP Only - LMMI	Bradenton2
Program Income Account:	

Overall Apr 1 thru Jun 30, 2016 **To Date Total Projected Budget from All Sources** N/A \$617,338.00 \$0.00 \$617,338.00 **Total Budget Total Obligated** \$0.00 \$617,338.00 **Total Funds Drawdown** \$0.00 \$617,338.00 \$0.00 \$617,338.00 **Program Funds Drawdown Program Income Drawdown** \$0.00 \$0.00 **Program Income Received** \$0.00 \$0.00 **Total Funds Expended** \$0.00 \$617,338.00 Bradenton1 \$0.00 \$617,338.00 Bradenton2 \$0.00 \$0.00 **Match Contributed** \$0.00 \$0.00

Activity Description:

Bradenton NSP Program Income

Acquisition of housing units for sale to persons at/or below 120% AMI.

Location Description:

City of Bradenton in selected zip codes: 34205, 34208 and 34209.

Activity Progress Narrative:

Accomplishments Performance Measures

	This Report Period	Cumulative Actual Total / Expected
	Total	Total
# of Housing Units	0	6/6
# of Singlefamily Units	0	6/6



	This	s Report Period		Cumulative	e Actual Total	Expected	
	Low	Mod	Total	Low	Mod	Total	Low/Mod
# of Households	0	0	0	1/0	4/1	6/6	83.33
# Owner Households	0	0	0	1/0	4/1	6/6	83.33
Activity Locations							
Address		City	County	\$	State	Zip	Status / Accept
Other Funding Sources	Budgeted	- Detail					
No Other Match Funding S	Sources Fou	und					
Other Funding Sources							Amount
No Other Funding Sources Found							
Total Other Funding Sources							



Activitiy Category:	Activity Status:
Rehabilitation/reconstruction of residential structures	Completed
Project Number:	Project Title:
NSP #1	Homeownership -120% AMI
Projected Start Date:	Projected End Date:
11/24/2009	11/23/2012
Benefit Type: Direct (HouseHold)	Completed Activity Actual End Date:
National Objective:	Responsible Organization:
NSP Only - LMMI	Bradenton2

Program Income Account: Bradenton NSP Program Income

Overall	Apr 1 thru Jun 30, 2016	To Date
Total Projected Budget from All Sources	N/A	\$230,091.57
Total Budget	\$0.00	\$230,091.57
Total Obligated	\$0.00	\$230,091.57
Total Funds Drawdown	\$0.00	\$230,091.57
Program Funds Drawdown	\$0.00	\$230,091.57
Program Income Drawdown	\$0.00	\$0.00
Program Income Received	\$0.00	\$0.00
Total Funds Expended	\$0.00	\$230,091.57
Match Contributed	\$0.00	\$0.00

Activity Description:

Rehabilitation of single family housing units for sale to households at/or below 120% AMI.

Location Description:

City of Bradenton in selected zip codes: 34205, 34208 and 34209.

Activity Progress Narrative:

Accomplishments Performance Measures

	This Report Period	Cumulative Actual Total / Expected
	Total	Total
# of Housing Units	0	6/6
# of Singlefamily Units	0	6/6



		This Report Per	riod	Cumula	ative Actual Tota	al / Expected	
	Low	Mod	Total	Low	Mod	Total	Low/Mod
# of Households	0	0	0	1/0	4/1	6/6	83.33
# Owner Households	0	0	0	1/0	4/1	6/6	83.33

Activity Locations

No Activity Locations found.

Other Funding Sources Budgeted - Detail No Other Match Funding Sources Found

Other Funding Sources

No Other Funding Sources Found Total Other Funding Sources



Charlotte County NSP Program Income

Charlotte Cnty 01 Acquisition

Activitiy Category:	Activity Status:
Acquisition - general	Under Way
Project Number:	Project Title:
NSP #1	Homeownership -120% AMI
Projected Start Date:	Projected End Date:
11/24/2009	01/15/2013
Benefit Type: Direct (HouseHold)	Completed Activity Actual End Date:
National Objective:	Responsible Organization:
NSP Only - LMMI	Charlotte County2
Program Income Account:	

Overall Apr 1 thru Jun 30, 2016 **Total Projected Budget from All Sources** N/A \$0.00 **Total Budget Total Obligated** \$0.00 **Total Funds Drawdown** \$0.00 \$0.00 **Program Funds Drawdown Program Income Drawdown** \$0.00 **Program Income Received** \$0.00 **Total Funds Expended** \$0.00

Match Contributed

Activity Description:

Acquisition of housing units for sale to households at/or below 120% AMI.

Location Description:

Punta Gorda, Port Charlotte, Charlotte Harbor and Englewood.

Activity Progress Narrative:

Accomplishments Performance Measures

	This Report Period	Cumulative Actual Total / Expected
	Total	Total
# of Housing Units	0	17/17
# of Singlefamily Units	0	17/17

\$0.00

To Date

\$931,221.01

\$931,221.01

\$931,221.01

\$931,221.01

\$931,221.01

\$931,221.01

\$0.00

\$0.00

\$0.00



	Thi	This Report Period		Cumulative Actual Total / Expected			
	Low	Mod	Total	Low	Mod	Total	Low/Mod
# of Households	0	0	0	2/0	15/4	17/12	100.00
# Owner Households	0	0	0	2/0	15/4	17/12	100.00

Activity Locations

No Activity Locations found.

Other Funding Sources Budgeted - Detail No Other Match Funding Sources Found

Other Funding Sources

No Other Funding Sources Found Total Other Funding Sources



Delray Bch 01 Acquisition

Activitiy Category:	Activity Status:	
Acquisition - general	Under Way	
Project Number:	Project Title:	
NSP #1	Homeownership -120% AMI	
Projected Start Date:	Projected End Date:	
02/05/2010	12/31/2014	
Benefit Type: Direct (HouseHold)	Completed Activity Actual End Date:	
National Objective:	Responsible Organization:	
NSP Only - LMMI	Delray Beach2	
Program Income Account:		

Delray Beach NSP Program Income

Overall	Apr 1 thru Jun 30, 2016	To Date
Total Projected Budget from All Sources	N/A	\$2,000,000.00
Total Budget	\$0.00	\$2,000,000.00
Total Obligated	\$0.00	\$2,000,000.00
Total Funds Drawdown	\$0.00	\$1,668,324.09
Program Funds Drawdown	\$0.00	\$1,013,583.78
Program Income Drawdown	\$0.00	\$654,740.31
Program Income Received	\$0.00	\$478,746.35
Total Funds Expended	\$0.00	\$1,663,383.68
Delray Beach2	\$0.00	\$1,663,383.68
Match Contributed	\$0.00	\$0.00

Activity Description:

Acquisition of housing units for sale to persons at/or below 120% AMI. Subgrant modification extended end date to 2013.

Location Description:

West Atlantic Avenue business district in Southwest area of the City of Delray.

Activity Progress Narrative:

Activity complete, preparing closeout

Accomplishments Performance Measures

	This Report Period	Cumulative Actual Total / Expected
	Total	Total
# of Housing Units	0	15/13
# of Singlefamily Units	0	15/13



	This Report Period			Cumulative Actual Total / Expected			
	Low	Mod	Total	Low	Mod	Total	Low/Mod
# of Households	0	0	0	0/0	7/0	7/0	100.00
# Owner Households	0	0	0	0/0	7/0	7/0	100.00

Activity Locations

No Activity Locations found.

Other Funding Sources Budgeted - Detail No Other Match Funding Sources Found

Other Funding Sources

No Other Funding Sources Found Total Other Funding Sources



Activitiy Category:	Activity Status:
Disposition	Under Way
Project Number:	Project Title:
NSP #1	Homeownership -120% AMI
Projected Start Date:	Projected End Date:
05/01/2009	12/31/2014
Benefit Type: Direct (HouseHold)	Completed Activity Actual End Date:
National Objective:	Responsible Organization:
NSP Only - LMMI	Delray Beach2
Brogram Income Account:	

Program Income Account: Delray Beach NSP Program Income

Overall

Overall	Apr 1 thru Jun 30, 2016	To Date
Total Projected Budget from All Sources	N/A	\$300,000.00
Total Budget	\$0.00	\$300,000.00
Total Obligated	\$0.00	\$300,000.00
Total Funds Drawdown	\$0.00	\$13,548.63
Program Funds Drawdown	\$0.00	\$0.00
Program Income Drawdown	\$0.00	\$13,548.63
Program Income Received	\$0.00	\$615,806.68
Total Funds Expended	\$0.00	\$13,548.63
Delray Beach2	\$0.00	\$13,548.63
Match Contributed	\$0.00	\$0.00

Activity Description:

Disposition (sale) after acquisition of units for persons households at/or below 120% AMI.

Location Description:

West Atlantic Avenue business district within the Southwest area of the City of Delray Beach.

Activity Progress Narrative:

Activity complete, preparing closeout

	This Report Period	Cumulative Actual Total / Expected
	Total	Total
# of Properties	0	1/0



	This Report Period			Cumulative Actual Total / Expected			
	Low	Mod	Total	Low	Mod	Total	Low/Mod
# of Households	0	0	0	1/0	0/0	1/0	100.00

Activity Locations

No Activity Locations found.

Other Funding Sources Budgeted - Detail

No Other Match Funding Sources Found

Other Funding Sources

No Other Funding Sources Found Total Other Funding Sources





Activitiy Category:	Activity Status:
Rehabilitation/reconstruction of residential structures	Under Way
Project Number:	Project Title:
NSP #1	Homeownership -120% AMI
Projected Start Date:	Projected End Date:
02/05/2010	06/30/2014
Benefit Type: Direct (HouseHold)	Completed Activity Actual End Date:
National Objective:	Responsible Organization:
NSP Only - LMMI	Delray Beach1

Program Income Account: Delray Beach NSP Program Income

Overall

Overall	Apr 1 thru Jun 30, 2016	To Date
Total Projected Budget from All Sources	N/A	\$600,000.00
Total Budget	\$0.00	\$600,000.00
Total Obligated	\$0.00	\$600,000.00
Total Funds Drawdown	\$0.00	\$522,424.46
Program Funds Drawdown	\$0.00	\$159,222.41
Program Income Drawdown	\$0.00	\$363,202.05
Program Income Received	\$0.00	\$0.00
Total Funds Expended	\$0.00	\$514,783.56
Delray Beach1	\$0.00	\$514,783.56
Match Contributed	\$0.00	\$0.00

Activity Description:

Rehabilitation of Multi Family housing units for sale to households at/or below 120% AMI.

Location Description:

West Atlantic business district within the City of Delray Beach.

Activity Progress Narrative:

Activity complete, preparing closeout

	This Report Period	Cumulative Actual Total / Expected
	Total	Total
# of Housing Units	0	20/13
# of Singlefamily Units	0	20/13



	This Report Period			Cumulative Actual Total / Expected			
	Low	Mod	Total	Low	Mod	Total	Low/Mod
# of Households	0	0	0	0/0	15/13	15/13	100.00
# Owner Households	0	0	0	0/0	15/13	15/13	100.00

Activity Locations

No Activity Locations found.

Other Funding Sources Budgeted - Detail No Other Match Funding Sources Found

Other Funding Sources

No Other Funding Sources Found Total Other Funding Sources



Martin County NSP Program Income

Martin Cnty 01 Acquisition

Activitiy Category:	Activity Status:
Acquisition - general	Under Way
Project Number:	Project Title:
NSP #1	Homeownership -120% AMI
Projected Start Date:	Projected End Date:
09/11/2009	06/30/2015
Benefit Type: Direct (HouseHold)	Completed Activity Actual End Date:
National Objective:	Responsible Organization:
NSP Only - LMMI	Martin County1
Program Income Account:	

Overall Apr 1 thru Jun 30, 2016 **To Date Total Projected Budget from All Sources** N/A \$1,716,986.90 \$0.00 **Total Budget** \$1,716,986.90 **Total Obligated** \$0.00 \$1,716,986.90 **Total Funds Drawdown** \$0.00 \$1,603,866.43 \$0.00 \$1,405,000.00 **Program Funds Drawdown Program Income Drawdown** \$0.00 \$198,866.43 **Program Income Received** \$0.00 \$21,554.23 **Total Funds Expended** \$0.00 \$1,603,866.21 \$0.00 \$1,603,866.21 Martin County1 Match Contributed \$0.00 \$0.00

Activity Description:

Acquisition of housing units for sale to households at/or below 120% AMI.

Location Description:

City of Stuart, Rio, Jensen Beach, Palm City, Golden Gate, and areas between Southeast Federal Highway and Southeast Dixie Highway within Martin County.

Activity Progress Narrative:

Activity complete, preparing closeout

	This Report Period	Cumulative Actual Total / Expected
	Total	Total
# of Housing Units	0	0/16
# of Singlefamily Units	0	0/16



	This Report Period			Cumula	Cumulative Actual Total / Expected		
	Low	Mod	Total	Low	Mod	Total	Low/Mod
# of Households	0	0	0	0/0	0/16	0/16	0
# Owner Households	0	0	0	0/0	0/16	0/16	0

Activity Locations

No Activity Locations found.

Other Funding Sources Budgeted - Detail No Other Match Funding Sources Found

Other Funding Sources

No Other Funding Sources Found Total Other Funding Sources



Activitiy Category:	Activity Status:
Rehabilitation/reconstruction of residential structures	Under Way
Project Number:	Project Title:
NSP #1	Homeownership -120% AMI
Projected Start Date:	Projected End Date:
09/11/2009	06/30/2015
Benefit Type: Direct (HouseHold)	Completed Activity Actual End Date:
National Objective:	Responsible Organization:
NSP Only - LMMI	Martin County1

Program Income Account: Martin County NSP Program Income

Overall

Overall	Apr 1 thru Jun 30, 2016	To Date
Total Projected Budget from All Sources	N/A	\$850,918.68
Total Budget	\$0.00	\$850,918.68
Total Obligated	\$0.00	\$850,918.68
Total Funds Drawdown	\$0.00	\$850,918.68
Program Funds Drawdown	\$0.00	\$342,000.00
Program Income Drawdown	\$0.00	\$508,918.68
Program Income Received	\$0.00	\$941,376.82
Total Funds Expended	\$0.00	\$850,000.00
Martin County1	\$0.00	\$850,000.00
Match Contributed	\$0.00	\$0.00

Activity Description:

Rehabilitation of single family housing units for sale to households at/or below 120% AMI.

Location Description:

City of Stuart, Rio, Jensen Beach, Palm City, Golden Gate, and areas between Southeast Federal Highway and Southeast Dixie Highway within Martin County.

Activity Progress Narrative:

Activity complete, preparing closeout

	This Report Period	Cumulative Actual Total / Expected
	Total	Total
# of Housing Units	0	3/8
# of Singlefamily Units	0	3/8



	Th	is Report Period		Cumulative	Actual Total / Ex	kpected	
	Low	Mod	Total	Low	Mod	Total	Low/Mod
# of Households	0	0	0	0/0	3/8	3/8	100.00
# Owner Households	0	0	0	0/0	3/8	3/8	100.00

Activity Locations

No Activity Locations found.

Other Funding Sources Budgeted - Detail No Other Match Funding Sources Found

Other Funding Sources

No Other Funding Sources Found Total Other Funding Sources



Grantee Activity Number: Activity Title:

Okaloosa Cnty 14A Okaloosa Cnty 14A

Activitiy Category: Rehabilitation/reconstruction of residential structures

Project Number: NSP #1

Projected Start Date: 11/24/2009

Benefit Type: Direct (HouseHold)

National Objective: NSP Only - LMMI Activity Status: Under Way Project Title: Homeownership -120% AMI Projected End Date: 05/31/2016 Completed Activity Actual End Date:

Responsible Organization: Okaloosa County

Overall	Apr 1 thru Jun 30, 2016	To Date
Total Projected Budget from All Sources	N/A	\$29,524.00
Total Budget	\$29,524.00	\$29,524.00
Total Obligated	\$29,524.00	\$29,524.00
Total Funds Drawdown	\$29,524.00	\$29,524.00
Program Funds Drawdown	\$29,524.00	\$29,524.00
Program Income Drawdown	\$0.00	\$0.00
Program Income Received	\$0.00	\$0.00
Total Funds Expended	\$0.00	\$0.00
Okaloosa County	\$0.00	\$0.00
Match Contributed	\$0.00	\$0.00

Activity Description:

Single Family Rehab

Location Description:

Okaloosa County

Activity Progress Narrative:

Activity complete, preparing closeout

Accomplishments Performance Measures



No Beneficiaries Performance Measures found.

Activity Locations

No Activity Locations found.

Other Funding Sources Budgeted - Detail

No Other Match Funding Sources Found

Other Funding Sources No Other Funding Sources Found Total Other Funding Sources



Responsible Organization:

Tallahassee1

Project Number:Project Title:NSP #1Homeownership -120% AMIProjected Start Date:Projected End Date:10/06/200912/31/2013Benefit Type:Completed Activity Actual End Date:Direct (HouseHold)France Completed Activity Actual End Date:

National Objective: NSP Only - LMMI

Program Income Account:

Tallahassee NSP Program Income

Overall	Apr 1 thru Jun 30, 2016	To Date
Total Projected Budget from All Sources	N/A	\$130,000.00
Total Budget	\$0.00	\$130,000.00
Total Obligated	\$0.00	\$130,000.00
Total Funds Drawdown	\$0.00	\$0.00
Program Funds Drawdown	\$0.00	\$0.00
Program Income Drawdown	\$0.00	\$0.00
Program Income Received	\$0.00	\$0.00
Total Funds Expended	\$0.00	\$103,339.00
Tallahassee1	\$0.00	\$103,339.00
Match Contributed	\$0.00	\$0.00

Activity Description:

Acquisition of housing units for sale to households at/or below 120% AMI.

Location Description:

Tallahassee census tracts include Southern Strategy Area(4, 10.01, 11.01, 11.02, 12, 18.01, 18.02, and 19)and Greater Frenchtown (6 and 14). Census tracts 10.02, 20.02, 23.04 and 26.02.

Activity Progress Narrative:

Activity complete, preparing closeout

	This Report Period	Cumulative Actual Total / Expected
	Total	Total
# of Housing Units	0	10/2
# of Singlefamily Units	0	10/2



		This Report Pe	riod	Cumula	tive Actual Tota	I / Expected	
	Low	Mod	Total	Low	Mod	Total	Low/Mod
# of Households	0	0	0	0/0	0/2	0/2	0
# Owner Households	0	0	0	0/0	0/2	0/2	0

Activity Locations

No Activity Locations found.

Other Funding Sources Budgeted - Detail No Other Match Funding Sources Found

Other Funding Sources

No Other Funding Sources Found Total Other Funding Sources



Activitiy Category:	Activity Status:
Rehabilitation/reconstruction of residential structures	Under Way
Project Number:	Project Title:
NSP #1	Homeownership -120% AMI
Projected Start Date:	Projected End Date:
10/06/2009	12/31/2013
Benefit Type: Direct (HouseHold)	Completed Activity Actual End Date:
National Objective:	Responsible Organization:
NSP Only - LMMI	Tallahassee1

Program Income Account: Tallahassee NSP Program Income

Overall	
---------	--

Overall	Apr 1 thru Jun 30, 2016	To Date
Total Projected Budget from All Sources	N/A	\$300,000.00
Total Budget	\$0.00	\$300,000.00
Total Obligated	\$0.00	\$300,000.00
Total Funds Drawdown	\$0.03	\$127,619.38
Program Funds Drawdown	\$0.03	\$125,029.86
Program Income Drawdown	\$0.00	\$2,589.52
Program Income Received	\$0.00	\$69,027.94
Total Funds Expended	\$0.00	\$158,369.48
Tallahassee1	\$0.00	\$158,369.48
Match Contributed	\$0.00	\$0.00

Activity Description:

Rehabilitation of single family housing units for sale to households at/or below 120% AMI.

Location Description:

Tallahassee census tracts include Southern Strategy Area(4, 10.01, 11.01, 11.02, 12, 18.01, 18.02, and 19) and Greater Frenchtown (6 and 14). Census tracts 10.02, 20.02, 23.04 and 26.02.

Activity Progress Narrative:

Activity complete, preparing closeout

Accomplishments Performance Measures

	This Report Period	Cumulative Actual Total / Expected
	Total	Total
# of Housing Units	0	3/2
# of Singlefamily Units	0	3/2



	This Report Period		Cumulative	Cumulative Actual Total / Expected			
	Low	Mod	Total	Low	Mod	Total	Low/Mod
# of Households	0	0	0	0/0	3/2	3/2	100.00
# Owner Households	0	0	0	0/0	3/2	3/2	100.00

Activity Locations

No Activity Locations found.

Other Funding Sources Budgeted - Detail No Other Match Funding Sources Found

Other Funding Sources

No Other Funding Sources Found Total Other Funding Sources Amount

Project # / Title: NSP #2 / Redevelopment

Grantee Activity Number:	Tallahassee 04 Land Banks		
Activity Title:	Clearance and Remediation		
Activitiy Category:	Activity Status:		
Clearance and Demolition	Under Way		
Project Number:	Project Title:		
NSP #2	Redevelopment		
Projected Start Date:	Projected End Date:		
10/06/2009	12/31/2013		
Benefit Type: Direct(HouseHold)	Completed Activity Actual	End Date:	
National Objective:	Responsible Organization:		
NSP Only - LMMI	Tallahassee1		
Program Income Account: Tallahassee NSP Program Income			
Overall	Apr 1 thru Jun 30, 2016	To Date	
Total Projected Budget from All Sources	N/A	\$50,000.00	
Total Budget	\$0.00	\$50,000.00	
Total Obligated	\$0.00	\$50,000.00	
Total Funds Drawdown	\$600.00	\$46,040.04	
Program Funds Drawdown	\$600.00	\$30,179.79	
Program Income Drawdown	\$0.00	\$15,860.25	
Program Income Received	\$0.00	\$0.00	



Total Funds Expended	\$600.00	\$46,040.04
Tallahassee1	\$600.00	\$46,040.04
Match Contributed	\$0.00	\$0.00

Activity Description:

Demolition and clearance of properties/housing for redevelopment.

Location Description:

Tallahassee census tracts include Southern Strategy Area(4, 10.01, 11.01, 11.02, 12, 18.01, 18.02, and 19) and Greater Frenchtown (6 and 14). Census tracts 10.02, 20.02, 23.04 and 26.02.

Activity Progress Narrative:

Activity complete, preparing closeout

Accomplishments Performance Measures

	This Report Period	Cumulative Actual Total / Expected
	Total	Total
# of Properties	0	5/5

Beneficiaries Performance Measures

	This Report Period		Cumulative Actual Total / Expected				
	Low	Mod	Total	Low	Mod	Total	Low/Mod
# of Households	0	0	0	0/0	0/0	0/0	0

Activity Locations

No Activity Locations found.

Other Funding Sources Budgeted - Detail

No Other Match Funding Sources Found

Other Funding Sources

No Other Funding Sources Found Total Other Funding Sources Amount

Project # / Title: NSP #3 / Housing Finance

Grantee Activity Number:	Bay Cnty 13
Activity Title:	Homeownership Assistance



Activitiy Category:	Activity Status:
Homeownership Assistance to low- and moderate-income	Under Way
Project Number:	Project Title:
NSP #3	Housing Finance
Projected Start Date:	Projected End Date:
09/10/2009	06/30/2014
Benefit Type: Direct(HouseHold)	Completed Activity Actual End Date:
National Objective:	Responsible Organization:
NSP Only - LMMI	Bay County2
Program Income Account:	

Bay County NSP Program Income

Overall

Overall	Apr 1 thru Jun 30, 2016	To Date
Total Projected Budget from All Sources	N/A	\$0.00
Total Budget	\$0.00	\$0.00
Total Obligated	\$0.00	\$0.00
Total Funds Drawdown	\$0.00	\$0.00
Program Funds Drawdown	\$0.00	\$0.00
Program Income Drawdown	\$0.00	\$0.00
Program Income Received	\$0.00	\$0.00
Total Funds Expended	\$0.00	\$0.00
Match Contributed	\$0.00	\$0.00

Activity Description:

Financial assistance of eligible homebuyers.

Location Description:

Target Area: Panama City, Callaway, Cedar Gove, Springfield and unincorporated Bay County.

Activity Progress Narrative:

	This Report Period	Cumulative Actual Total / Expected
	Total	Total
# of Housing Units	0	0/8
# of Singlefamily Units	0	0/8



		This Report Period		Cumula	Cumulative Actual Total / Expected		
	Low	Mod	Total	Low	Mod	Total	Low/Mod
# of Households	0	0	0	0/0	0/8	0/8	0
# Owner Households	0	0	0	0/0	0/8	0/8	0

Activity Locations

No Activity Locations found.

Other Funding Sources Budgeted - Detail No Other Match Funding Sources Found

Other Funding Sources

No Other Funding Sources Found Total Other Funding Sources Amount

Project # / Title: NSP #4 / Land Banks

Grantee Activity Number:	Tallahassee 01 Land Bank			
Activity Title:	Acquisition - Land Bank			
Activitiy Category:	Activity Status:			
Land Banking - Acquisition (NSP Only)	Under Way			
Project Number:	Project Title:			
NSP #4	Land Banks			
Projected Start Date:	Projected End Date:			
10/06/2009	12/31/2013			
Benefit Type: Area ()	Completed Activity Actual E	ind Date:		
National Objective:	Responsible Organization:			
NSP Only - LMMI	Tallahassee1			
Program Income Account: Tallahassee NSP Program Income				
Overall	Apr 1 thru Jun 30, 2016	To Date		
Total Projected Budget from All Sources	N/A	\$110,000.00		
Total Budget	\$0.00	\$110,000.00		
Total Obligated	\$0.00	\$110,000.00		
Total Funds Drawdown	\$0.00	\$98,603.46		
Program Funds Drawdown	\$0.00	\$98,603.46		
Program Income Drawdown	\$0.00	\$0.00		
Program Income Received	\$0.00	\$0.00		



Total Funds Expended	\$0.00	\$98,603.46
Tallahassee1	\$0.00	\$98,603.46
Match Contributed	\$0.00	\$0.00

Activity Description:

Acquire abandoned or foreclosed propertities to bring back into productive use, raising property values and creating affordable housing and homeownership opportunity. Purchased properties will be land banked, redeveloped, marketed and disposed within 10 years.

Location Description:

Tallahassee census tracts include Southern Strategy Area(4, 10.01, 11.01, 11.02, 12, 18.01, 18.02, and 19) and Greater Frenchtown (6 and 14). Census tracts 10.02, 20.02, 23.04 and 26.02.

Activity Progress Narrative:

Activity complete, preparing closeout

Accomplishments Performance Measures

	This Report Period	Cumulative Actual Total / Expected
	Total	Total
# of Properties	0	6/6
	This Report Period	Cumulative Actual Total / Expected
	Total	Total
# of Housing Units	0	0/0

Beneficiaries Performance Measures

No Beneficiaries Performance Measures found.

Activity Locations

No Activity Locations found.

Other Funding Sources Budgeted - Detail

No Other Match Funding Sources Found

Other Funding Sources

No Other Funding Sources Found Total Other Funding Sources Amount

Project # / Title: NSP #6 / Rental -120% AMI

Grantee Activity Number: Activity Title: Bradenton 01 Rental 120% Acquisition



Activitiy Category:	Activity Status:
Acquisition - general	Completed
Project Number:	Project Title:
NSP #6	Rental -120% AMI
Projected Start Date:	Projected End Date:
11/24/2009	11/23/2012
Benefit Type: Direct (HouseHold)	Completed Activity Actual End Date:
National Objective:	Responsible Organization:
NSP Only - LMMI	Bradenton1
Program Income Account:	
Bradenton 01 120%	

Overall Apr 1 thru Jun 30, 2016 **To Date Total Projected Budget from All Sources** N/A \$699,194.69 **Total Budget** \$0.00 \$699,194.69 **Total Obligated** \$0.00 \$699,194.69 **Total Funds Drawdown** \$0.00 \$699,194.69 \$0.00 \$283,000.65 **Program Funds Drawdown** Program Income Drawdown \$0.00 \$416,194.04 **Program Income Received** \$0.00 \$416,194.04 **Total Funds Expended** \$0.00 \$283,000.65 **Match Contributed** \$0.00 \$0.00

Activity Description:

Acquisition of housing units for lease to households at/or below 120% AMI

Location Description:

City of Bradenton in select zip codes, 34205, 34208 and 34209

Activity Progress Narrative:

	This Report Period	Cumulative Actual Total / Expected
	Total	Total
# of Housing Units	0	4/4
# of Singlefamily Units	0	4/4



	Th	This Report Period		Cumulative	Cumulative Actual Total / Expected		
	Low	Mod	Total	Low	Mod	Total	Low/Mod
# of Households	0	0	0	0/0	4/6	4/6	100.00
# Renter Households	0	0	0	0/0	4/6	4/6	100.00

Activity Locations

No Activity Locations found.

Other Funding Sources Budgeted - Detail No Other Match Funding Sources Found

Other Funding Sources

No Other Funding Sources Found Total Other Funding Sources



Under Way

03/31/2016

Okaloosa

Project Title:

Rental -120% AMI

Projected End Date:

Completed Activity Actual End Date:

Responsible Organization:

Activity Status:

Activitiy Category:

Acquisition - general **Project Number:** NSP #6

Projected Start Date: 11/24/2009

Benefit Type: Direct (HouseHold)

National Objective: NSP Only - LMMI

Program Income Account:

Okaloosa County NSP Program Income

Overall

Overall	Apr 1 thru Jun 30, 2016	To Date
Total Projected Budget from All Sources	N/A	\$1,652,108.87
Total Budget	(\$147,891.13)	\$1,652,108.87
Total Obligated	(\$147,891.13)	\$1,652,108.87
Total Funds Drawdown	(\$96,984.25)	\$1,652,108.87
Program Funds Drawdown	(\$181,780.72)	\$1,567,312.40
Program Income Drawdown	\$84,796.47	\$84,796.47
Program Income Received	\$0.00	\$90,964.76
Total Funds Expended	\$0.00	\$1,749,093.12
Okaloosa	\$0.00	\$1,749,093.12
Match Contributed	\$0.00	\$0.00

Activity Description:

Acquisition of housing units for rent to LMMI housholds (80%-120% AMI).

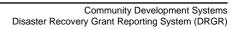
Location Description:

Shiloh Place in Crestview, Ft. Walton Beach area and neighborhoods in areas of greatest need within Okaloosa County.

Activity Progress Narrative:

Activity complete, preparing closeout

	This Report Period	Cumulative Actual Total / Expected
	Total	Total
# of Housing Units	0	7/7
# of Singlefamily Units	0	7/7





	Th	This Report Period		Cumulative Actual Total / Expected			
	Low	Mod	Total	Low	Mod	Total	Low/Mod
# of Households	0	0	0	0/0	7/7	7/7	100.00
# Renter Households	0	0	0	0/0	7/7	7/7	100.00

Activity Locations

No Activity Locations found.

Other Funding Sources Budgeted - Detail No Other Match Funding Sources Found

Other Funding Sources

No Other Funding Sources Found Total Other Funding Sources



Activitiy Category:	Activity Status:
Rehabilitation/reconstruction of residential structures	Under Way
Project Number:	Project Title:
NSP #6	Rental -120% AMI
Projected Start Date:	Projected End Date:
11/24/2009	03/31/2016
Benefit Type: Direct (HouseHold)	Completed Activity Actual End Date:
National Objective:	Responsible Organization:
NSP Only - LMMI	Okaloosa

Program Income Account: Okaloosa County NSP Program Income

Overall

Overall	Apr 1 thru Jun 30, 2016	To Date
Total Projected Budget from All Sources	N/A	\$0.00
Total Budget	(\$59,172.06)	\$0.00
Total Obligated	(\$59,172.06)	\$0.00
Total Funds Drawdown	(\$59,172.06)	\$0.00
Program Funds Drawdown	(\$59,172.06)	\$0.00
Program Income Drawdown	\$0.00	\$0.00
Program Income Received	\$0.00	\$7,427.77
Total Funds Expended	\$0.00	\$59,172.06
Okaloosa	\$0.00	\$59,172.06
Match Contributed	\$0.00	\$0.00

Activity Description:

Rehabilitation of single family housing units for rent to LMMI households (80%-120% AMI).

Location Description:

Shiloh Place in Crestview, Ft. Walton Beach area and neighborhoods in areas of greatest need within Okaloosa County.

Activity Progress Narrative:

Activity complete, preparing closeout

	This Report Period	Cumulative Actual Total / Expected
	Total	Total
# of Housing Units	0	0/46
# of Singlefamily Units	0	0/46



		This Report Period		Cumula	Cumulative Actual Total / Expected		
	Low	Mod	Total	Low	Mod	Total	Low/Mod
# of Households	0	0	0	0/0	0/46	0/46	0
# Owner Households	0	0	0	0/0	0/0	0/0	0
# Renter Households	0	0	0	0/0	0/46	0/46	0

Activity Locations

No Activity Locations found.

Other Funding Sources Budgeted - Detail

No Other Match Funding Sources Found

Other Funding Sources

No Other Funding Sources Found Total Other Funding Sources



Activitiy Category:	Activity Status:
Rehabilitation/reconstruction of residential structures	Under Way
Project Number:	Project Title:
NSP #6	Rental -120% AMI
Projected Start Date:	Projected End Date:
11/24/2009	03/31/2016
Benefit Type: Direct(HouseHold)	Completed Activity Actual End Date:
National Objective:	Responsible Organization:
NSP Only - LMMI	Okaloosa

Program Income Account: Okaloosa County NSP Program Income

Overall

Overall	Apr 1 thru Jun 30, 2016	To Date
Total Projected Budget from All Sources	N/A	\$929,190.77
Total Budget	\$702,752.47	\$929,190.77
Total Obligated	\$702,752.47	\$929,190.77
Total Funds Drawdown	\$194,137.29	\$251,090.90
Program Funds Drawdown	\$9,405.35	\$9,405.35
Program Income Drawdown	\$184,731.94	\$241,685.55
Program Income Received	\$13,530.13	\$414,879.62
Total Funds Expended	\$0.00	\$26,113.47
Okaloosa	\$0.00	\$26,113.47
Match Contributed	\$0.00	\$0.00

Activity Description:

Rehabilitation of Multi Family housing units for lease to households at/or below 120%

Location Description:

Activity Progress Narrative:

Activity complete, preparing closeout

Accomplishments Performance Measures



No Beneficiaries Performance Measures found.

Activity Locations

No Activity Locations found.

Other Funding Sources Budgeted - Detail

No Other Match Funding Sources Found

Other Funding Sources No Other Funding Sources Found Total Other Funding Sources



Activitiy Category:	Activity Status:
Acquisition - general	Completed
Project Number:	Project Title:
NSP #6	Rental -120% AMI
Projected Start Date:	Projected End Date:
10/06/2009	02/15/2014
Benefit Type: Direct (HouseHold)	Completed Activity Actual End Date:
National Objective:	Responsible Organization:
NSP Only - LMMI	St. Johns County1

Program Income Account:

St. Johns County NSP Program Income

Overall

Overall	Apr 1 thru Jun 30, 2016	To Date
Total Projected Budget from All Sources	N/A	\$672,872.06
Total Budget	\$88,855.05	\$672,872.06
Total Obligated	\$88,855.05	\$672,872.06
Total Funds Drawdown	\$0.00	\$672,872.06
Program Funds Drawdown	\$0.00	\$545,289.35
Program Income Drawdown	\$0.00	\$127,582.71
Program Income Received	\$0.00	\$0.00
Total Funds Expended	\$0.00	\$672,872.06
Match Contributed	\$0.00	\$0.00

Activity Description:

Acquistion of single family homes for lease to LMMI households, 51% AMI to 120% AMI.

Location Description:

St. Augustine (west of the Intracoastatl Waterway), West Augustine, Hastings, Flagler Estates, Armstrong, St. Augustine South and St. Augustine Shores.

Activity Progress Narrative:

	This Report Period	Cumulative Actual Total / Expected
	Total	Total
# of Housing Units	0	7/7
# of Singlefamily Units	0	7/7



	Thi	is Report Period		Cumulative	Actual Total / Ex	cpected	
	Low	Mod	Total	Low	Mod	Total	Low/Mod
# of Households	0	0	0	3/3	4/4	7/7	100.00
# Renter Households	0	0	0	3/3	4/4	7/7	100.00

Activity Locations

No Activity Locations found.

Other Funding Sources Budgeted - Detail No Other Match Funding Sources Found

Other Funding Sources

No Other Funding Sources Found Total Other Funding Sources



Activity Status:

Under Way

12/31/2013

Tallahassee1

Project Title:

Rental -120% AMI

Projected End Date:

Responsible Organization:

Completed Activity Actual End Date:

Acquisition - general **Project Number:** NSP #6

Projected Start Date: 10/06/2009

Benefit Type: Direct (HouseHold)

National Objective: NSP Only - LMMI

Program Income Account:

Tallahassee NSP Program Income

Overall	Apr 1 thru Jun 30, 2016	To Date
Total Projected Budget from All Sources	N/A	\$489,872.13
Total Budget	\$0.00	\$489,872.13
Total Obligated	\$0.00	\$489,872.13
Total Funds Drawdown	\$0.00	\$489,872.13
Program Funds Drawdown	\$0.00	\$489,872.13
Program Income Drawdown	\$0.00	\$0.00
Program Income Received	\$0.00	\$0.00
Total Funds Expended	\$0.00	\$357,275.00
Tallahassee1	\$0.00	\$357,275.00
Match Contributed	\$0.00	\$0.00

Activity Description:

Acquisition of housing units for lease to households at/or below 120% AMI.


Location Description:

Tallahassee census tracts include Southern Strategy Area(4, 10.01, 11.01, 11.02, 12, 18.01, 18.02, and 19)and Greater Frenchtown (6 and 14). Census tracts 10.02, 20.02, 23.04 and 26.02.

Activity Progress Narrative:

Activity complete, preparing closeout

	This Report Period	Cumulative Actual Total / Expected
	Total	Total
# of Housing Units	0	56/42
# of Multifamily Units	0	56/42





	This	s Report Period		Cumulative	Actual Total / E	xpected	
	Low	Mod	Total	Low	Mod	Total	Low/Mod
# of Households	0	0	0	0/0	56/42	56/42	100.00
# Renter Households	0	0	0	0/0	56/42	56/42	100.00

Activity Locations

No Activity Locations found.

Other Funding Sources Budgeted - Detail No Other Match Funding Sources Found

Other Funding Sources

No Other Funding Sources Found Total Other Funding Sources



Activity Status:

Under Way

12/31/2013

Tallahassee1

Project Title:

Rental -120% AMI

Projected End Date:

Responsible Organization:

Completed Activity Actual End Date:

Activitiy Category: Disposition

Project Number: NSP #6 Projected Start Date:

10/06/2009

Benefit Type: Direct (HouseHold)

National Objective: NSP Only - LMMI

Program Income Account:

Tallahassee NSP Program Income

Overall	Apr 1 thru Jun 30, 2016	To Date
Total Projected Budget from All Sources	N/A	\$20,000.00
Total Budget	\$0.00	\$20,000.00
Total Obligated	\$0.00	\$20,000.00
Total Funds Drawdown	\$0.00	\$18,410.50
Program Funds Drawdown	\$0.00	\$4,170.50
Program Income Drawdown	\$0.00	\$14,240.00
Program Income Received	\$0.00	\$0.00
Total Funds Expended	\$0.00	\$18,410.50
Tallahassee1	\$0.00	\$18,410.50
Match Contributed	\$0.00	\$0.00

Activity Description:

Cost related to disposition after acquisition of units for persons/households at/or below 120% AMI.

Location Description:

Tallahassee census tracts include Southern Strategy Area(4, 10.01, 11.01, 11.02, 12, 18.01, 18.02, and 19)and Greater Frenchtown (6 and 14). Census tracts 10.02, 20.02, 23.04 and 26.02.

Activity Progress Narrative:

Activity complete, preparing closeout

	This Report Period	Cumulative Actual Total / Expected
	Total	Total
# of Properties	0	0/0



	This Report Period	Cumulative Actual Total / Expected
	Total	Total
# of Housing Units	0	43/42
# of Multifamily Units	0	43/42

	This Report Period		Cumula	Cumulative Actual Total / Expected			
	Low	Mod	Total	Low	Mod	Total	Low/Mod
# of Households	0	0	0	0/0	43/42	43/42	100.00
# Renter Households	0	0	0	0/0	43/42	43/42	100.00

Activity Locations

No Activity Locations found.

Other Funding Sources Budgeted - Detail

No Other Match Funding Sources Found

Other Funding Sources

No Other Funding Sources Found Total Other Funding Sources



Activitiy Category:	Activity Status:
Rehabilitation/reconstruction of residential structures	Under Way
Project Number:	Project Title:
NSP #6	Rental -120% AMI
Projected Start Date:	Projected End Date:
10/06/2009	12/31/2013
Benefit Type: Direct (HouseHold)	Completed Activity Actual End Date:
National Objective:	Responsible Organization:
NSP Only - LMMI	Tallahassee1
Program Income Account:	
Tallahassee NSP Program Income	

Overall	Apr 1 thru Jun 30, 2016	To Date
Total Projected Budget from All Sources	N/A	\$1,080,000.00
Total Budget	\$0.00	\$1,080,000.00
Total Obligated	\$0.00	\$1,080,000.00
Total Funds Drawdown	(\$32,463.22)	\$652,591.32
Program Funds Drawdown	(\$32,463.22)	\$652,591.32
Program Income Drawdown	\$0.00	\$0.00
Program Income Received	\$0.00	\$0.00
Total Funds Expended	\$37,063.00	\$652,591.32
Tallahassee1	\$37,063.00	\$652,591.32
Match Contributed	\$0.00	\$0.00

Activity Description:

Rehabilitation of Multi Family housing units for lease to households at/or below 120% AMI. THE CITY REPORTED THAT A TOTAL OF 61 SET-ASIDE REHABS HAD BEEN COMPLETED, BUT SHOULD HAVE 42. THE REMAINDER OF THE UNITS SHOULD HAVE BEEN REPORTED UNDER REGULAR MULTI FAMILY REHAB. DEO WILL MAKE ADJUSTMENTS AS NECESSARY.

Location Description:

Tallahassee census tracts include Southern Strategy Area(4, 10.01, 11.01, 11.02, 12, 18.01, 18.02, and 19) and Greater Frenchtown (6 and 14). Census tracts 10.02, 20.02, 23.04 and 26.02.

Activity Progress Narrative:

Activity complete, preparing closeout

	This Report Period	Cumulative Actual Total / Expected
	Total	Total
# of Housing Units	0	53/42



0

53/42

Beneficiaries Performance Measures

	This Report Period		Cumula	Cumulative Actual Total / Expected			
	Low	Mod	Total	Low	Mod	Total	Low/Mod
# of Households	0	0	0	53/0	0/42	53/42	100.00
# Renter Households	0	0	0	53/0	0/42	53/42	100.00

Activity Locations

No Activity Locations found.

Other Funding Sources Budgeted - Detail

No Other Match Funding Sources Found

Other Funding Sources No Other Funding Sources Found Total Other Funding Sources Amount

Project # / Title: NSP #7 / Rental -50% AMI

Grantee Activity Number:	Alachua Cnty 01 Rental	
Activity Title:	Acquisition	
Activitiy Category:	Activity Status:	
Acquisition - general	Under Way	
Project Number:	Project Title:	
ISP #7	Rental -50% AMI	
Projected Start Date:	Projected End Date:	
1/12/2009	10/31/2013	
Benefit Type: Direct(HouseHold)	Completed Activity Actual End Date:	
National Objective:	Responsible Organization:	
NSP Only - LH - 25% Set-Aside	Alachua County2	
Program Income Account: Alachua County NSP 01		
Overall	Apr 1 thru Jun 30, 2016 To Dat	te
Total Projected Budget from All Sources	N/A \$1,300,	000.00
Total Budget	\$0.00 \$1,300,	000.00
Total Obligated	\$0.00 \$1,300,	000.00
Fotal Funds Drawdown	\$0.00 \$1,244,	783.03
Program Funds Drawdown	\$0.00 \$1,193,	812.84



Program Income Drawdown	\$0.00	\$50,970.19
Program Income Received	\$0.00	\$0.00
Total Funds Expended	\$0.00	\$1,244,783.03
Alachua County2	\$0.00	\$1,244,783.03
Match Contributed	\$0.00	\$0.00

Activity Description:

Acquisition of housing units for lease to persons at/or below 50% AMI.

Location Description:

Selected census tracts within the City of Gainesville.

Activity Progress Narrative:

Activity complete, preparing closeout

Accomplishments Performance Measures

	This Report Period	Cumulative Actual Total / Expected
	Total	Total
# of Housing Units	0	11/11
# of Singlefamily Units	0	11/11

Beneficiaries Performance Measures

	This Report Period		Cumula	Cumulative Actual Total / Expected			
	Low	Mod	Total	Low	Mod	Total	Low/Mod
# of Households	0	0	0	0/11	0/0	0/11	0

Activity Locations

No Activity Locations found.

Other Funding Sources Budgeted - Detail

No Other Match Funding Sources Found

Other Funding Sources

No Other Funding Sources Found Total Other Funding Sources





Activitiy Category:	Activity Status:
Disposition	Under Way
Project Number:	Project Title:
NSP #7	Rental -50% AMI
Projected Start Date:	Projected End Date:
11/12/2009	10/31/2013
Benefit Type: Direct (HouseHold)	Completed Activity Actual End Date:
National Objective:	Responsible Organization:
NSP Only - LH - 25% Set-Aside	Alachua County1

Program Income Account: Alachua County NSP 01

Overall

Overall	Apr 1 thru Jun 30, 2016	To Date
Total Projected Budget from All Sources	N/A	\$70,000.00
Total Budget	\$0.00	\$70,000.00
Total Obligated	\$0.00	\$70,000.00
Total Funds Drawdown	\$0.00	\$66,272.33
Program Funds Drawdown	\$0.00	\$40,412.65
Program Income Drawdown	\$0.00	\$25,859.68
Program Income Received	\$0.00	\$231,333.92
Total Funds Expended	\$0.00	\$66,272.33
Alachua County1	\$0.00	\$66,272.33
Match Contributed	\$0.00	\$0.00

Activity Description:

Disposition cost after acquisition of units for persons/households at/or below 50% AMI.

Location Description:

Selected census tracts within the City Gainesville.

Activity Progress Narrative:

Activity complete, preparing closeout

	This Report Period	Cumulative Actual Total / Expected
	Total	Total
# of Housing Units	0	11/11
# of Singlefamily Units	0	11/11



	This Report Period			Cumulative Actual Total / Expected			
	Low	Mod	Total	Low	Mod	Total	Low/Mod
# of Households	0	0	0	6/11	0/0	6/11	100.00
# Renter Households	0	0	0	6/11	0/0	6/11	100.00

Activity Locations

No Activity Locations found.

Other Funding Sources Budgeted - Detail No Other Match Funding Sources Found

Other Funding Sources

No Other Funding Sources Found Total Other Funding Sources



Activitiy Category:	Activity Status:
Rehabilitation/reconstruction of residential structures	Under Way
Project Number:	Project Title:
NSP #7	Rental -50% AMI
Projected Start Date:	Projected End Date:
11/12/2009	10/31/2013
Benefit Type: Direct (HouseHold)	Completed Activity Actual End Date:
National Objective:	Responsible Organization:
NSP Only - LH - 25% Set-Aside	Alachua County2

Program Income Account: Alachua County NSP 01

Overall

Overall	Apr 1 thru Jun 30, 2016	To Date
Total Projected Budget from All Sources	N/A	\$330,226.52
Total Budget	\$0.00	\$330,226.52
Total Obligated	\$0.00	\$330,226.52
Total Funds Drawdown	\$0.00	\$330,226.52
Program Funds Drawdown	\$0.00	\$269,484.60
Program Income Drawdown	\$0.00	\$60,741.92
Program Income Received	\$0.00	\$0.00
Total Funds Expended	\$0.00	\$330,226.52
Alachua County2	\$0.00	\$330,226.52
Match Contributed	\$0.00	\$0.00

Activity Description:

Rehabilitation of single family housing units for rental to households at/or below 50% AMI.

Location Description:

Selected census tracts within the City Gainesville.

Activity Progress Narrative:

Activity complete, preparing closeout

	This Report Period	Cumulative Actual Total / Expected
	Total	Total
# of Housing Units	0	12/11
# of Singlefamily Units	0	12/11



		This Report Period		Cumula	Cumulative Actual Total / Expected		
	Low	Mod	Total	Low	Mod	Total	Low/Mod
# of Households	0	0	0	0/11	0/0	0/11	0
# Renter Households	0	0	0	0/11	0/0	0/11	0

Activity Locations

No Activity Locations found.

Other Funding Sources Budgeted - Detail No Other Match Funding Sources Found

Other Funding Sources

No Other Funding Sources Found Total Other Funding Sources



Activitiy Category:	Activity Status:
Acquisition - general	Under Way
Project Number:	Project Title:
NSP #7	Rental -50% AMI
Projected Start Date:	Projected End Date:
09/10/2009	06/30/2014
Benefit Type: Direct (HouseHold)	Completed Activity Actual End Date:
National Objective:	Responsible Organization:
NSP Only - LH - 25% Set-Aside	Bay County2

Bay County NSP Program Income

Overall	Apr 1 thru Jun 30, 2016	To Date
Total Projected Budget from All Sources	N/A	\$680,000.00
Total Budget	\$0.00	\$680,000.00
Total Obligated	\$0.00	\$680,000.00
Total Funds Drawdown	\$0.00	\$680,000.00
Program Funds Drawdown	\$0.00	\$680,000.00
Program Income Drawdown	\$0.00	\$0.00
Program Income Received	\$0.00	\$17,027.86
Total Funds Expended	\$0.00	\$680,000.00
Bay County2	\$0.00	\$680,000.00
Match Contributed	\$0.00	\$0.00

Activity Description:

Acquisition of housing units for lease to persons at/or below 50% AMI.

Location Description:

Bay County - Panama City, Callaway, Cedar Grove, Springfield and the unicorporated areas of Bay County. (selected Census Tracts)

Activity Progress Narrative:

Activity complete, preparing closeout

	This Report Period	Cumulative Actual Total / Expected
	Total	Total
# of Housing Units	0	10/8
# of Singlefamily Units	0	10/8



	This Report Period			Cumulative Actual Total / Expected			
	Low	Mod	Total	Low	Mod	Total	Low/Mod
# of Households	0	0	0	10/8	0/0	10/8	100.00
# Renter Households	0	0	0	10/8	0/0	10/8	100.00

Activity Locations

No Activity Locations found.

Other Funding Sources Budgeted - Detail No Other Match Funding Sources Found

Other Funding Sources

No Other Funding Sources Found Total Other Funding Sources



Activitiy Category:	Activity Status:
Rehabilitation/reconstruction of residential structures	Under Way
Project Number:	Project Title:
NSP #7	Rental -50% AMI
Projected Start Date:	Projected End Date:
09/10/2009	06/30/2014
Benefit Type: Direct (HouseHold)	Completed Activity Actual End Date:
National Objective:	Responsible Organization:
NSP Only - LH - 25% Set-Aside	Bay County2

Bay County NSP Program Income

Overall

Overall	Apr 1 thru Jun 30, 2016	To Date
Total Projected Budget from All Sources	N/A	\$228,311.00
Total Budget	\$0.00	\$228,311.00
Total Obligated	\$0.00	\$228,311.00
Total Funds Drawdown	\$0.00	\$228,311.00
Program Funds Drawdown	\$0.00	\$228,311.00
Program Income Drawdown	\$0.00	\$0.00
Program Income Received	\$0.00	\$0.00
Total Funds Expended	\$0.00	\$228,311.00
Bay County2	\$0.00	\$228,311.00
Match Contributed	\$0.00	\$0.00

Activity Description:

Rehabilitation of single family housing units for lease to households at/or below 50% AMI.

Location Description:

Panama City, Callaway, Cedar Grove, Springfield and unicorporated Bay County.

Activity Progress Narrative:

Activity complete, preparing closeout

	This Report Period	Cumulative Actual Total / Expected
	Total	Total
# of Housing Units	0	8/8
# of Singlefamily Units	0	8/8



	Th	This Report Period		Cumulative Actual Total / Expected			
	Low	Mod	Total	Low	Mod	Total	Low/Mod
# of Households	0	0	0	8/8	0/0	8/8	100.00
# Renter Households	0	0	0	8/8	0/0	8/8	100.00

Activity Locations

No Activity Locations found.

Other Funding Sources Budgeted - Detail No Other Match Funding Sources Found

Other Funding Sources

No Other Funding Sources Found Total Other Funding Sources



Activitiy Category:	Activity Status:
Acquisition - general	Completed
Project Number:	Project Title:
NSP #7	Rental -50% AMI
Projected Start Date:	Projected End Date:
11/24/2009	11/23/2012
Benefit Type: Direct (HouseHold)	Completed Activity Actual End Date:
National Objective:	Responsible Organization:
NSP Only - LH - 25% Set-Aside	Bradenton2

Program Income Account: Bradenton NSP Program Income

Overall	Apr 1 thru Jun 30, 2016	To Date
Total Projected Budget from All Sources	N/A	\$172,608.34
Total Budget	\$0.00	\$172,608.34
Total Obligated	\$0.00	\$172,608.34
Total Funds Drawdown	\$0.00	\$172,608.34
Program Funds Drawdown	\$0.00	\$172,608.34
Program Income Drawdown	\$0.00	\$0.00
Program Income Received	\$0.00	\$0.00
Total Funds Expended	\$0.00	\$172,608.34
Bradenton2	\$0.00	\$172,608.34
Match Contributed	\$0.00	\$0.00

Activity Description:

Acquisition of housing units for lease to persons at/or below 50% AMI.

Location Description:

City of Bradenton in selected zip codes: 34205, 34208 and 34209.

Activity Progress Narrative:

	This Report Period	Cumulative Actual Total / Expected
	Total	Total
# of Housing Units	0	4/4
# of Singlefamily Units	0	4/4



	This	Report Period		Cumulative Actual Total / Expected				
	Low	Mod	Total	Low	Mod	Total	Low/Mod	
# of Households	0	0	0	4/4	0/0	4/4	100.00	
# Renter Households	0	0	0	4/4	0/0	4/4	100.00	

Activity Locations

Address	City	County	State	Zip	Status / Accept
Other Funding Sources Budger No Other Match Funding Sources					
Other Funding Sources No Other Funding Sources Found Total Other Funding Sources					Amount



Activitiy Category:	Activity Status:
Rehabilitation/reconstruction of residential structures	Completed
Project Number:	Project Title:
NSP #7	Rental -50% AMI
Projected Start Date:	Projected End Date:
11/24/2009	11/23/2012
Benefit Type: Direct (HouseHold)	Completed Activity Actual End Date:
National Objective:	Responsible Organization:
NSP Only - LH - 25% Set-Aside	Bradenton2

Bradenton NSP Program Income

|--|

Overall	Apr 1 thru Jun 30, 2016	To Date
Total Projected Budget from All Sources	N/A	\$432,541.64
Total Budget	\$0.00	\$432,541.64
Total Obligated	\$0.00	\$432,541.64
Total Funds Drawdown	\$0.00	\$432,541.64
Program Funds Drawdown	\$0.00	\$432,541.64
Program Income Drawdown	\$0.00	\$0.00
Program Income Received	\$0.00	\$0.00
Total Funds Expended	\$0.00	\$432,541.64
Match Contributed	\$0.00	\$0.00

Activity Description:

Rehabilitation of single family housing units for lease to households at/or below 50% AMI.

Location Description:

City of Bradenton in selected zip codes: 34205, 34208 and 34209.

Activity Progress Narrative:

Accomplishments Performance Measures

	This Report Period	Cumulative Actual Total / Expected	
	Total	Total	
# ELI Households (0-30% AMI)	0	0/0	
	This Report Period	Cumulative Actual Total / Expected	

Total

Total



# of Housing Units	0	4/4
# of Singlefamily Units	0	4/4

	This Report Period		Cumulative Actual Total / Expected				
	Low	Mod	Total	Low	Mod	Total	Low/Mod
# of Households	0	0	0	4/4	0/0	4/4	100.00
# Renter Households	0	0	0	4/4	0/0	4/4	100.00

Activity Locations

No Activity Locations found.

Other Funding Sources Budgeted - Detail

No Other Match Funding Sources Found

Other Funding Sources

No Other Funding Sources Found Total Other Funding Sources



Activity Status:

Completed

07/15/2013

Project Title:

Rental -50% AMI

Charlotte County2

Projected End Date:

Completed Activity Actual End Date:

Responsible Organization:

Apr 1 thru Jun 30, 2016

Activitiy	Category:
-----------	-----------

Acquisition - general **Project Number:** NSP #7

Projected Start Date: 11/24/2009

Benefit Type: Direct (HouseHold)

National Objective: NSP Only - LH - 25% Set-Aside

Program Income Account:

Charlotte County NSP Program Income

Overall

overall		TO Duto
Total Projected Budget from All Sources	N/A	\$287,802.85
Total Budget	\$0.00	\$287,802.85
Total Obligated	\$0.00	\$287,802.85
Total Funds Drawdown	\$0.00	\$287,802.85
Program Funds Drawdown	\$0.00	\$287,802.85
Program Income Drawdown	\$0.00	\$0.00
Program Income Received	\$0.00	\$0.00
Total Funds Expended	\$0.00	\$287,802.85
Charlotte Cnty	\$0.00	\$287,802.85
Charlotte County2	\$0.00	\$0.00
Match Contributed	\$0.00	\$0.00

Activity Description:

Acquisition of housing units for lease to households at/or below 50%..

Location Description:

Punta Gorda, Port Charlotte and Englewood.

Activity Progress Narrative:

Accomplishments Performance Measures

	This Report Period	Cumulative Actual Total / Expected
	Total	Total
# of Housing Units	4	15/15
# of Singlefamily Units	4	15/15

To Date



	This Report Period		Cumulative Actual Total / Expected				
	Low	Mod	Total	Low	Mod	Total	Low/Mod
# of Households	0	0	0	10/12	1/3	11/18	100.00
# Renter Households	0	0	0	10/12	1/3	11/18	100.00

Activity Locations

No Activity Locations found.

Other Funding Sources Budgeted - Detail

No Other Match Funding Sources Found

Other Funding Sources

No Other Funding Sources Found Total Other Funding Sources



Activitiy Category:	Activity Status:
Disposition	Completed
Project Number:	Project Title:
NSP #7	Rental -50% AMI
Projected Start Date:	Projected End Date:
11/24/2009	07/15/2013
Benefit Type: Direct (HouseHold)	Completed Activity Actual End Date:
National Objective:	Responsible Organization:
NSP Only - LH - 25% Set-Aside	Charlotte County2

Charlotte County NSP Program Income

Overall	Apr 1 thru Jun 30, 2016	To Date
Total Projected Budget from All Sources	N/A	\$4,682.41
Total Budget	\$0.00	\$4,682.41
Total Obligated	\$0.00	\$4,682.41
Total Funds Drawdown	\$0.00	\$4,682.41
Program Funds Drawdown	\$0.00	\$4,682.41
Program Income Drawdown	\$0.00	\$0.00
Program Income Received	\$0.00	\$0.00
Total Funds Expended	\$0.00	\$4,682.41
Charlotte County2	\$0.00	\$4,682.41
Match Contributed	\$0.00	\$0.00

Activity Description:

Disposition (lease) after acquisition/rehab of units complete for persons/households at/or below 120% AMI.

Location Description:

Punta Gorda, Port Charlotte, Charlotte Harbor and Englewood.

Activity Progress Narrative:

	This Report Period	Cumulative Actual Total / Expected
	Total	Total
# of Housing Units	4	15/15
# of Singlefamily Units	4	15/15



	Th	This Report Period		Cumulative Actual Total / Expected			
	Low	Mod	Total	Low	Mod	Total	Low/Mod
# of Households	0	0	0	10/12	1/3	11/18	100.00
# Renter Households	0	0	0	10/12	1/3	11/18	100.00

Activity Locations

No Activity Locations found.

Other Funding Sources Budgeted - Detail No Other Match Funding Sources Found

Other Funding Sources

No Other Funding Sources Found Total Other Funding Sources



Activitiy Category:	Activity Status:
Rehabilitation/reconstruction of residential structures	Completed
Project Number:	Project Title:
NSP #7	Rental -50% AMI
Projected Start Date:	Projected End Date:
11/24/2009	07/15/2013
Benefit Type: Direct (HouseHold)	Completed Activity Actual End Date:
National Objective:	Responsible Organization:
NSP Only - LH - 25% Set-Aside	Charlotte County2

Overall	Apr 1 thru Jun 30, 2016	To Date
Total Projected Budget from All Sources	N/A	\$1,088,370.60
Total Budget	\$0.00	\$1,088,370.60
Total Obligated	\$0.00	\$1,088,370.60
Total Funds Drawdown	\$0.00	\$1,088,370.60
Program Funds Drawdown	\$0.00	\$1,088,370.60
Program Income Drawdown	\$0.00	\$0.00
Program Income Received	\$0.00	\$0.00
Total Funds Expended	\$0.00	\$1,088,370.60
Match Contributed	\$0.00	\$0.00

Activity Description:

Rehabilitation of single family housing units for lease to households at/or below 50% AMI.

Location Description:

Punta Gorda, Port Charlotte and Englewood

Activity Progress Narrative:

	This Report Period	Cumulative Actual Total / Expected
	Total	Total
# of Housing Units	0	8/8
# of Singlefamily Units	0	8/8



	This Report Period			Cumulative Actual Total / Expected				
	Low	Mod	Total	Low	Mod	Total	Low/Mod	
# of Households	0	0	0	7/0	1/0	8/0	100.00	
# Renter Households	0	0	0	7/0	1/0	8/0	100.00	

Activity Locations

No Activity Locations found.

Other Funding Sources Budgeted - Detail No Other Match Funding Sources Found

Other Funding Sources

No Other Funding Sources Found Total Other Funding Sources



Activitiy Category:	Activity Status:
Rehabilitation/reconstruction of residential structures	Completed
Project Number:	Project Title:
NSP #7	Rental -50% AMI
Projected Start Date:	Projected End Date:
11/24/2009	07/15/2013
Benefit Type: Direct(HouseHold)	Completed Activity Actual End Date:
National Objective:	Responsible Organization:
NSP Only - LH - 25% Set-Aside	Charlotte County2
Program Income Account:	

Charlotte County NSP Program Income

Overall	Apr 1 thru Jun 30, 2016	To Date
Total Projected Budget from All Sources Total Budget	N/A \$0.00	\$118,853.28 \$118,853.28
Total Obligated	\$0.00	\$118,853.28
Total Funds Drawdown	\$0.00	\$118,853.28
Program Funds Drawdown	\$0.00	\$118,853.28
Program Income Drawdown	\$0.00	\$0.00
Program Income Received	\$0.00	\$0.00
Total Funds Expended	\$0.00	\$118,853.28
Match Contributed	\$0.00	\$0.00

Activity Description:

Rehabilitation of single family housing units for lease to households at/or below 50% AMI. Modification executed January 2012 extending end date. Subgrantee award reduced July 2010, modification of budget and beneficiaries done.

Location Description:

Punta Gorda, Port Charlotte and Englewood.

Activity Progress Narrative:

	This Report Period	Cumulative Actual Total / Expected
	Total	Total
# of Housing Units	0	3/3
# of Singlefamily Units	0	3/3



	This Report Period			Cumulative Actual Total / Expected				
	Low	Mod	Total	Low	Mod	Total	Low/Mod	
# of Households	0	0	0	3/12	0/3	3/18	100.00	
# Renter Households	0	0	0	3/12	0/3	3/18	100.00	

Activity Locations

No Activity Locations found.

Other Funding Sources Budgeted - Detail

No Other Match Funding Sources Found

Other Funding Sources

No Other Funding Sources Found Total Other Funding Sources



Activitiy Category:	Activity Status:
Rehabilitation/reconstruction of residential structures	Completed
Project Number:	Project Title:
NSP #7	Rental -50% AMI
Projected Start Date:	Projected End Date:
09/10/2009	08/15/2014
Benefit Type: Direct(HouseHold)	Completed Activity Actual End Date:
National Objective:	Responsible Organization:
NSP Only - LH - 25% Set-Aside	Clay County

Program Income Account:

Clay County NSP Program Income

Overall	
---------	--

Overall	Apr 1 thru Jun 30, 2016	To Date
Total Projected Budget from All Sources	N/A	\$420,696.41
Total Budget	\$0.00	\$420,696.41
Total Obligated	\$0.00	\$420,696.41
Total Funds Drawdown	\$0.00	\$420,696.41
Program Funds Drawdown	\$0.00	\$292,455.39
Program Income Drawdown	\$0.00	\$128,241.02
Program Income Received	\$0.00	\$0.00
Total Funds Expended	\$0.00	\$420,696.41
Match Contributed	\$0.00	\$0.00

Activity Description:

Rehabilitation of single family housing units for lease to households at/or below 50% AMI.

Location Description:

The City of Keystone Heights, City of Green Cove Springs, Orange Park and unicorporated Clay County.

Activity Progress Narrative:

	This Report Period	Cumulative Actual Total / Expected
	Total	Total
# of Housing Units	0	13/6
# of Singlefamily Units	0	13/6



	This Report Period			Cumulative Actual Total / Expected				
	Low	Mod	Total	Low	Mod	Total	Low/Mod	
# of Households	0	0	0	13/6	0/0	13/6	100.00	
# Renter Households	0	0	0	13/6	0/0	13/6	100.00	

Activity Locations

No Activity Locations found.

Other Funding Sources Budgeted - Detail No Other Match Funding Sources Found

Other Funding Sources

No Other Funding Sources Found Total Other Funding Sources



Activitiy Category:	Activity Status:
Acquisition - general	Under Way
Project Number:	Project Title:
NSP #7	Rental -50% AMI
Projected Start Date:	Projected End Date:
02/05/2010	06/30/2014
Benefit Type: Direct(HouseHold)	Completed Activity Actual End Date:
National Objective:	Responsible Organization:
NSP Only - LH - 25% Set-Aside	Delray Beach2

Delray Beach NSP Program Income

Overall

Overall	Apr 1 thru Jun 30, 2016	To Date
Total Projected Budget from All Sources	N/A	\$600,000.00
Total Budget	\$0.00	\$600,000.00
Total Obligated	\$0.00	\$600,000.00
Total Funds Drawdown	\$0.00	\$365,235.78
Program Funds Drawdown	\$0.00	\$357,706.79
Program Income Drawdown	\$0.00	\$7,528.99
Program Income Received	\$0.00	\$0.00
Total Funds Expended	\$0.00	\$365,235.78
Delray Beach2	\$0.00	\$365,235.78
Match Contributed	\$0.00	\$0.00

Activity Description:

Acquisition of housing units for lease to persons at/or below 50% AMI. Subgrant modification extended end date to 2013.

Location Description:

Carver Estates in the City of Delray Beach.

Activity Progress Narrative:

Activity complete, preparing closeout

	This Report Period	Cumulative Actual Total / Expected
	Total	Total
# of Housing Units	0	6/5
# of Singlefamily Units	0	6/5



	Th	is Report Period		Cumulative	Actual Total / Ex	xpected	
	Low	Mod	Total	Low	Mod	Total	Low/Mod
# of Households	0	0	0	6/5	0/0	6/5	100.00
# Renter Households	0	0	0	6/5	0/0	6/5	100.00

Activity Locations

No Activity Locations found.

Other Funding Sources Budgeted - Detail No Other Match Funding Sources Found

Other Funding Sources

No Other Funding Sources Found Total Other Funding Sources



Activitiy Category:	Activity Status:
Rehabilitation/reconstruction of residential structures	Under Way
Project Number:	Project Title:
NSP #7	Rental -50% AMI
Projected Start Date:	Projected End Date:
02/05/2010	12/31/2014
Benefit Type: Direct (HouseHold)	Completed Activity Actual End Date:
National Objective: NSP Only - LH - 25% Set-Aside	Responsible Organization: Delray Beach1

Delray Beach NSP Program Income

Overall

Overall	Apr 1 thru Jun 30, 2016	To Date
Total Projected Budget from All Sources	N/A	\$500,000.00
Total Budget	\$0.00	\$500,000.00
Total Obligated	\$0.00	\$500,000.00
Total Funds Drawdown	\$0.00	\$167,682.20
Program Funds Drawdown	\$0.00	\$92,377.45
Program Income Drawdown	\$0.00	\$75,304.75
Program Income Received	\$0.00	\$0.00
Total Funds Expended	\$0.00	\$167,682.20
Delray Beach1	\$0.00	\$167,682.20
Match Contributed	\$0.00	\$0.00

Activity Description:

Rehabilitation of single family housing units for rental for households at/or below 50% AMI.

Location Description:

Carver Estates within the City of Delray Beach.

Activity Progress Narrative:

Activity complete, preparing closeout

	This Report Period	Cumulative Actual Total / Expected
	Total	Total
# of Housing Units	0	7/5
# of Singlefamily Units	0	7/5



	Th	nis Report Period		Cumulative	Actual Total / Ex	xpected	
	Low	Mod	Total	Low	Mod	Total	Low/Mod
# of Households	0	0	0	3/5	0/0	3/5	100.00
# Renter Households	0	0	0	3/5	0/0	3/5	100.00

Activity Locations

No Activity Locations found.

Other Funding Sources Budgeted - Detail No Other Match Funding Sources Found

Other Funding Sources

No Other Funding Sources Found Total Other Funding Sources



Activitiy Category: Acquisition - general	Activity Status: Under Way
Project Number:	Project Title:
NSP #7 Projected Start Date:	Rental -50% AMI Projected End Date:
09/11/2009	08/15/2014
Benefit Type: Direct (HouseHold)	Completed Activity Actual End Date:
National Objective: NSP Only - LH - 25% Set-Aside	Responsible Organization: Martin County1

Martin County NSP Program Income

|--|

Overall	Apr 1 thru Jun 30, 2016	To Date
Total Projected Budget from All Sources	N/A	\$873,641.72
Total Budget	\$0.00	\$873,641.72
Total Obligated	\$0.00	\$873,641.72
Total Funds Drawdown	\$0.00	\$873,641.72
Program Funds Drawdown	\$0.00	\$850,000.00
Program Income Drawdown	\$0.00	\$23,641.72
Program Income Received	\$0.00	\$0.00
Total Funds Expended	\$0.00	\$873,641.72
Martin County1	\$0.00	\$873,641.72
Match Contributed	\$0.00	\$0.00

Activity Description:

Acquisition of housing units for lease to persons at/or below 50% AMI.

Location Description:

City of Stuart, Rio, Jensen Beach, Palm City, Golden Gate, and areas between Southeast Federal Highway and Southeast Dixie Highway within Martin County.

Activity Progress Narrative:

Activity complete, preparing closeout

	This Report Period	Cumulative Actual Total / Expected
	Total	Total
# of Housing Units	0	0/8
# of Singlefamily Units	0	0/3



	This Report Period		Cumulative Actual Total / Expected				
	Low	Mod	Total	Low	Mod	Total	Low/Mod
# of Households	0	0	0	0/8	0/0	0/8	0
# Renter Households	0	0	0	0/8	0/0	0/8	0

Activity Locations

No Activity Locations found.

Other Funding Sources Budgeted - Detail

No Other Match Funding Sources Found

Other Funding Sources

No Other Funding Sources Found Total Other Funding Sources



Activitiy Category:	Activity Status:
Rehabilitation/reconstruction of residential structures	Under Way
Project Number:	Project Title:
NSP #7	Rental -50% AMI
Projected Start Date:	Projected End Date:
09/11/2009	02/15/2014
Benefit Type: Direct(HouseHold)	Completed Activity Actual End Date:
National Objective:	Responsible Organization:
NSP Only - LH - 25% Set-Aside	Martin County1
Program Income Account:	

Martin County NSP Program Income

Overall	Apr 1 thru Jun 30, 2016	To Date
Total Projected Budget from All Sources	N/A	\$85,000.00
Total Budget	\$0.00	\$85,000.00
Total Obligated	\$0.00	\$85,000.00
Total Funds Drawdown	\$0.00	\$85,000.00
Program Funds Drawdown	\$0.00	\$85,000.00
Program Income Drawdown	\$0.00	\$0.00
Program Income Received	\$0.00	\$0.00
Total Funds Expended	\$12,613.20	\$85,000.00
Martin County1	\$12,613.20	\$85,000.00
Match Contributed	\$0.00	\$0.00

Activity Description:

Rehabilitation of single family housing units for rental to households at/or below 50% AMI. Subgrant modification executed April 2012 added three single family properties to LH25 strategy.

Location Description:

City of Stuart, Rio, Jensen Beach, Palm City, Golden Gate, and areas between Southeast Federal Highway and Southeast Dixie Highway within Martin County.

Activity Progress Narrative:

Activity complete, preparing closeout

	This Report Period	Cumulative Actual Total / Expected
	Total	Total
# of Housing Units	0	5/3
# of Singlefamily Units	0	5/3



No Beneficiaries Performance Measures found.

Activity Locations

No Activity Locations found.

Other Funding Sources Budgeted - Detail

No Other Match Funding Sources Found

Other Funding Sources No Other Funding Sources Found Total Other Funding Sources



Activitiy Category:	Activity Status:
Rehabilitation/reconstruction of residential structures	Under Way
Project Number:	Project Title:
NSP #7	Rental -50% AMI
Projected Start Date:	Projected End Date:
09/11/2009	06/30/2015
Benefit Type: Direct(HouseHold)	Completed Activity Actual End Date:
National Objective: NSP Only - LH - 25% Set-Aside	Responsible Organization: Martin County1

Martin County NSP Program Income

Overall

Overall	Apr 1 thru Jun 30, 2016	To Date
Total Projected Budget from All Sources	N/A	\$843,104.12
Total Budget	\$0.00	\$843,104.12
Total Obligated	\$0.00	\$843,104.12
Total Funds Drawdown	\$0.00	\$843,104.12
Program Funds Drawdown	\$0.00	\$614,917.00
Program Income Drawdown	\$0.00	\$228,187.12
Program Income Received	\$0.00	\$133,803.98
Total Funds Expended	\$0.00	\$581,935.12
Martin County1	\$0.00	\$581,935.12
Match Contributed	\$0.00	\$0.00

Activity Description:

Rehabilitation of Multi Family housing units for lease to households at/or below 50% AMI.

Location Description:

City of Stuart, Rio, Jensen Beach, Palm City, Golden Gate, and areas between Southeast Federal Highway and Southeast Dixie Highway within Martin County.

Activity Progress Narrative:

Activity complete, preparing closeout

	This Report Period	Cumulative Actual Total / Expected
	Total	Total
# of Housing Units	0	9/5
# of Multifamily Units	0	9/5



	This Report Period			Cumulative Actual Total / Expected			
	Low	Mod	Total	Low	Mod	Total	Low/Mod
# of Households	0	0	0	0/5	9/0	9/5	100.00
# Renter Households	0	0	0	0/5	9/0	9/5	100.00

Activity Locations

No Activity Locations found.

Other Funding Sources Budgeted - Detail No Other Match Funding Sources Found

Other Funding Sources

No Other Funding Sources Found Total Other Funding Sources



Activitiy Category:	Activity Status:
Acquisition - general	Under Way
Project Number:	Project Title:
NSP #7	Rental -50% AMI
Projected Start Date:	Projected End Date:
11/24/2009	03/31/2016
Benefit Type: Direct (HouseHold)	Completed Activity Actual End Date:
National Objective:	Responsible Organization:
NSP Only - LH - 25% Set-Aside	Okaloosa

Okaloosa County NSP Program Income

Overall

Overall	Apr 1 thru Jun 30, 2016	To Date
Total Projected Budget from All Sources	N/A	\$1,131,442.86
Total Budget	(\$68,557.14)	\$1,131,442.86
Total Obligated	(\$68,557.14)	\$1,131,442.86
Total Funds Drawdown	\$230,293.23	\$1,131,442.86
Program Funds Drawdown	\$205,156.73	\$1,106,306.36
Program Income Drawdown	\$25,136.50	\$25,136.50
Program Income Received	\$0.00	\$12,547.48
Total Funds Expended	\$0.00	\$901,149.63
Okaloosa	\$0.00	\$901,149.63
Match Contributed	\$0.00	\$0.00

Activity Description:

Acquisition of housing units for rent to persons at/or below 50% AMI.

Location Description:

Shiloh Place in Crestview, Ft. Walton Beach area and neighborhoods in areas of greatest need within Okaloosa County.

Activity Progress Narrative:

Activity complete, preparing closeout

	This Report Period	Cumulative Actual Total / Expected
	Total	Total
# of Housing Units	0	17/23
# of Singlefamily Units	0	17/23



	This Report Period			Cumulative Actual Total / Expected			
	Low	Mod	Total	Low	Mod	Total	Low/Mod
# of Households	0	0	0	17/23	0/0	17/23	100.00
# Renter Households	0	0	0	17/23	0/0	17/23	100.00

Activity Locations

No Activity Locations found.

Other Funding Sources Budgeted - Detail No Other Match Funding Sources Found

Other Funding Sources

No Other Funding Sources Found Total Other Funding Sources



Activitiy Category:	Activity Status:
Rehabilitation/reconstruction of residential structures	Under Way
Project Number:	Project Title:
NSP #7	Rental -50% AMI
Projected Start Date:	Projected End Date:
11/24/2009	03/31/2016
Benefit Type: Direct (HouseHold)	Completed Activity Actual End Date:
National Objective:	Responsible Organization:
NSP Only - LH - 25% Set-Aside	Okaloosa

Program Income Account: Okaloosa County NSP Program Income

Overall

Overall	Apr 1 thru Jun 30, 2016	To Date
Total Projected Budget from All Sources	N/A	\$83,718.67
Total Budget	\$0.00	\$83,718.67
Total Obligated	\$0.00	\$83,718.67
Total Funds Drawdown	\$13,496.00	\$83,718.67
Program Funds Drawdown	\$13,496.00	\$83,718.67
Program Income Drawdown	\$0.00	\$0.00
Program Income Received	\$0.00	\$2,424.74
Total Funds Expended	\$13,496.00	\$83,718.67
Okaloosa	\$13,496.00	\$83,718.67
Match Contributed	\$0.00	\$0.00

Activity Description:

Rehabilitation of single family housing units for rent to households at/or below 50% AMI.

Location Description:

Shiloh Place in Crestview, Ft. Walton Beach area and neighborhoods in areas of greatest need within Okaloosa County.

Activity Progress Narrative:

Activity complete, preparing closeout

	This Report Period	Cumulative Actual Total / Expected
	Total	Total
# of Housing Units	0	0/23
# of Singlefamily Units	0	0/23



		This Report Per	riod	Cumula	tive Actual Tota	I / Expected	
	Low	Mod	Total	Low	Mod	Total	Low/Mod
# of Households	0	0	0	0/23	0/0	0/23	0
# Renter Households	0	0	0	0/23	0/0	0/23	0

Activity Locations

No Activity Locations found.

Other Funding Sources Budgeted - Detail No Other Match Funding Sources Found

Other Funding Sources

No Other Funding Sources Found Total Other Funding Sources



Grantee Activity Number: Activity Title:

Okaloosa Cnty 14B Rental Okaloosa Cnty 14B Rental

Activitiy Category: Rehabilitation/reconstruction of residential structures Project Number: NSP #7

Projected Start Date: 11/24/2009

Benefit Type: Direct (HouseHold)

National Objective: NSP Only - LH - 25% Set-Aside

Activity Status: Under Way Project Title: Rental -50% AMI Projected End Date: 05/31/2016 Completed Activity Actual End Date:

Responsible Organization: Okaloosa County

Overall Total Projected Budget from All Sources	Apr 1 thru Jun 30, 2016 N/A	To Date \$175,734.13
Total Budget	\$175,734.13	\$175,734.13
Total Obligated	\$175,734.13	\$175,734.13
Total Funds Drawdown	\$3,135.12	\$3,135.12
Program Funds Drawdown	\$3,135.12	\$3,135.12
Program Income Drawdown	\$0.00	\$0.00
Program Income Received	\$0.00	\$0.00
Total Funds Expended	\$0.00	\$0.00
Okaloosa County	\$0.00	\$0.00
Match Contributed	\$0.00	\$0.00

Activity Description:

Rehab Multi Unit housing

Location Description:

Okaloosa County

Activity Progress Narrative:

Activity complete, preparing closeout

Accomplishments Performance Measures



No Beneficiaries Performance Measures found.

Activity Locations

No Activity Locations found.

Other Funding Sources Budgeted - Detail

No Other Match Funding Sources Found

Other Funding Sources No Other Funding Sources Found Total Other Funding Sources



Tallahassee 01 Rental Acquisition

Activitiy Category:	Activity Status:
Acquisition - general	Under Way
Project Number:	Project Title:
NSP #7	Rental -50% AMI
Projected Start Date:	Projected End Date:
10/06/2009	12/31/2013
Benefit Type: Direct(HouseHold)	Completed Activity Actual End Date:
National Objective:	Responsible Organization:
NSP Only - LH - 25% Set-Aside	Tallahassee1

Program Income Account: Tallahassee NSP Program Income

Overall	Apr 1 thru Jun 30, 2016	To Date
Total Projected Budget from All Sources	N/A	\$582,833.50
Total Budget	\$0.00	\$582,833.50
Total Obligated	\$0.00	\$582,833.50
Total Funds Drawdown	\$0.00	\$582,833.50
Program Funds Drawdown	\$0.00	\$582,833.50
Program Income Drawdown	\$0.00	\$0.00
Program Income Received	\$0.00	\$0.00
Total Funds Expended	\$0.00	\$582,833.50
Tallahassee1	\$0.00	\$582,833.50
Match Contributed	\$0.00	\$0.00

Activity Description:

Rehabilitation of single family housing units for lease to households at/or below 50% AMI.

Location Description:

Tallahassee census tracts include Southern Strategy Area(4, 10.01, 11.01, 11.02, 12, 18.01, 18.02, and 19) and Greater Frenchtown (6 and 14). Census tracts 10.02, 20.02, 23.04 and 26.02.

Activity Progress Narrative:

Activity complete, preparing closeout

	This Report Period	Cumulative Actual Total / Expected
	Total	Total
# of Housing Units	0	56/42
# of Multifamily Units	0	56/42



		This Report Per	riod	Cumula	tive Actual Tota	I / Expected	
	Low	Mod	Total	Low	Mod	Total	Low/Mod
# of Households	0	0	0	0/42	0/0	0/42	0
# Renter Households	0	0	0	0/42	0/0	0/42	0

Activity Locations

No Activity Locations found.

Other Funding Sources Budgeted - Detail No Other Match Funding Sources Found

Other Funding Sources

No Other Funding Sources Found Total Other Funding Sources



Tallahassee 02 Rental Disposition

Activitiy Category:	Activity Status:
Disposition	Under Way
Project Number:	Project Title:
NSP #7	Rental -50% AMI
Projected Start Date:	Projected End Date:
10/06/2009	12/31/2013
Benefit Type: Direct (HouseHold)	Completed Activity Actual End Date:
National Objective:	Responsible Organization:
NSP Only - LH - 25% Set-Aside	Tallahassee1
Program Income Account:	

Tallahassee NSP Program Income

Overall

Overall	Apr 1 thru Jun 30, 2016	To Date
Total Projected Budget from All Sources	N/A	\$20,000.00
Total Budget	\$0.00	\$20,000.00
Total Obligated	\$0.00	\$20,000.00
Total Funds Drawdown	\$17,586.90	\$20,000.00
Program Funds Drawdown	\$17,586.90	\$19,675.00
Program Income Drawdown	\$0.00	\$325.00
Program Income Received	\$0.00	\$426.20
Total Funds Expended	\$17,586.90	\$17,911.90
Tallahassee1	\$17,586.90	\$17,911.90
Match Contributed	\$0.00	\$0.00

Activity Description:

Cost related to disposition after acquisition of units for persons/households at/or below 50% AMI.

Location Description:

Tallahassee census tracts include Southern Strategy Area(4, 10.01, 11.01, 11.02, 12, 18.01, 18.02, and 19) and Greater Frenchtown (6 and 14). Census tracts 10.02, 20.02, 23.04 and 26.02.

Activity Progress Narrative:

Activity complete, preparing closeout

	This Report Period	Cumulative Actual Total / Expected
	Total	Total
# of Properties	0	0/0



	This Report Period	Cumulative Actual Total / Expected
	Total	Total
# of Housing Units	0	40/69
# of Multifamily Units	0	40/69

	This Report Period		Cumula	Cumulative Actual Total / Expected			
	Low	Mod	Total	Low	Mod	Total	Low/Mod
# of Households	0	0	0	0/69	0/0	0/69	0
# Renter Households	0	0	0	0/69	0/0	0/69	0

Activity Locations

No Activity Locations found.

Other Funding Sources Budgeted - Detail

No Other Match Funding Sources Found

Other Funding Sources

No Other Funding Sources Found Total Other Funding Sources



Activitiy Category:	Activity Status:
Rehabilitation/reconstruction of residential structures	Under Way
Project Number:	Project Title:
NSP #7	Rental -50% AMI
Projected Start Date:	Projected End Date:
10/06/2009	12/31/2013
Benefit Type: Direct (HouseHold)	Completed Activity Actual End Date:
National Objective:	Responsible Organization:
NSP Only - LH - 25% Set-Aside	Tallahassee1
Program Income Account:	

Tallahassee NSP Program Income

Overall	Apr 1 thru Jun 30, 2016	To Date
Total Projected Budget from All Sources	N/A	\$2,000,000.00
Total Budget	\$0.00	\$2,000,000.00
Total Obligated	\$0.00	\$2,000,000.00
Total Funds Drawdown	\$0.00	\$1,145,571.22
Program Funds Drawdown	\$0.00	\$1,145,571.22
Program Income Drawdown	\$0.00	\$0.00
Program Income Received	\$0.00	\$57,000.00
Total Funds Expended	\$0.00	\$1,145,571.22
Tallahassee1	\$0.00	\$1,145,571.22
Match Contributed	\$0.00	\$0.00

Activity Description:

THE CITY REPORTED THAT A TOTAL OF 61 SET-ASIDE REHABS HAD BEEN COMPLETED, BUT SHOULD HAVE 42. THE REMAINDER OF THE UNITS SHOULD HAVE BEEN REPORTED UNDER REGULAR MULTI FAMILY REHAB. DEO WILL MAKE ADJUSTMENTS AS NECESSARY.

Location Description:

Tallahassee census tracts include Southern Strategy Area(4, 10.01, 11.01, 11.02, 12, 18.01, 18.02, and 19) and Greater Frenchtown (6 and 14). Census tracts 10.02, 20.02, 23.04 and 26.02.

Activity Progress Narrative:

Activity complete, preparing closeout

	This Report Period	Cumulative Actual Total / Expected
	Total	Total
# of Housing Units	0	53/42
# of Multifamily Units	0	53/42



		This Report Per	riod	Cumula	tive Actual Tota	I / Expected	
	Low	Mod	Total	Low	Mod	Total	Low/Mod
# of Households	0	0	0	42/42	0/0	42/42	100.00
# Renter Households	0	0	0	42/42	0/0	42/42	100.00

Activity Locations

No Activity Locations found.

Other Funding Sources Budgeted - Detail

No Other Match Funding Sources Found

Other Funding Sources No Other Funding Sources Found Total Other Funding Sources Amount

Project # / Title: NSP #8 / State Administration

Grantee Activity Number:	State Administration 21A	
Activity Title:	State Admin, T/TA	
Activitiy Category:	Activity Status:	
Administration	Under Way	

Project Number:	Project Title:
NSP #8	State Administration
Projected Start Date:	Projected End Date:
03/09/2009	03/09/2013
Benefit Type:	Completed Activity Actual End Date:
National Objective:	Responsible Organization:
N/A	Department of Economic Opportunity

Overall	Apr 1 thru Jun 30, 2016	To Date
Total Projected Budget from All Sources	N/A	\$3,100,000.00
Total Budget	\$0.00	\$3,100,000.00
Total Obligated	\$0.00	\$3,100,000.00
Total Funds Drawdown	\$739.24	\$3,100,000.00
Program Funds Drawdown	\$739.24	\$3,100,000.00
Program Income Drawdown	\$0.00	\$0.00
Program Income Received	\$0.00	\$0.00



Total Funds Expended	\$739.24	\$3,068,818.84
Department of Economic Opportunity	\$739.24	\$3,068,818.84
Match Contributed	\$0.00	\$0.00

Activity Description:

The Department will use admin and T/TA funds to pay for staffing, monitoring and technical assistance related to NSP grants. Because technical assistance needs are not as great as initially expected, and technical assistance contracts were for lower amounts that anticipated, the Department has decided to use unobligated technical assistance funds for administrative purposes. The funds will cover the costs of administrative expenses, including project monitoring and future monitoring of program income activities.

Location Description:

State of Florida - Department of Community Affairs

Activity Progress Narrative:

Accomplishments Performance Measures

No Accomplishments Performance Measures

Beneficiaries Performance Measures

No Beneficiaries Performance Measures found.

Activity Locations

No Activity Locations found.

Other Funding Sources Budgeted - Detail

No Other Match Funding Sources Found

Other Funding Sources

No Other Funding Sources Found Total Other Funding Sources Amount

Monitoring, Audit, and Technical Assistance

Event Type	This Report Period	To Date
Monitoring, Audits, and Technical Assistance	0	63
Monitoring Visits	0	178
Audit Visits	0	0
Technical Assistance Visits	0	0



Monitoring/Technical Assistance Visits	0	1
Report/Letter Issued	0	63

